









# Republic of the Marshall Islands 2011 Census report

#### © Copyright Secretariat of the Pacific Community 2012

All rights for commercial / for profit reproduction or translation, in any form, reserved. SPC authorises the partial reproduction or translation of this material for scientific, educational or research purposes, provided that SPC and the source document are properly acknowledged. Permission to reproduce the document and/or translate in whole, in any form, whether for commercial / for profit or non-profit purposes, must be requested in writing. Original SPC artwork may not be altered or separately published without permission.

Original text: English

Secretariat of the Pacific Community Cataloguing-in-publication data

Republic of the Marshall Islands 2011 census report / Economic Policy, Planning and Statistics Office, Republic of the Marshall Islands, and the SPC Statistics for Development Programme

- 1. Marshall Islands Census, 2011.
- 2. Demography Marshall Islands Statistics.
- 3. Marshall Islands Population Statistics.

I. Title. II. Marshall Islands. Economic Policy, Planning, and Statistics Office. III. Secretariat of the Pacific Community

319.6183 AACR2

ISBN 978-982-00-0564-8

Secretariat of the Pacific Community BP D5, 98848 Noumea Cedex New Caledonia Telephone: +687 26 20 00

> Facsimile: +687 26 38 18 E-mail: spc@spc.int http://www.spc.int/

Prepared for publication at the Secretariat of the Pacific Community Noumea, New Caledonia

# **Contents**

Acknowledgements	vii
Leading facts and indicators	ix
Acronyms and abbreviations	xi
Map: Pacific region, Marshall Islands	xii
	_
CHAPTER 1: CENSUS ORGANIZATION AND OPERATIONS	
CHAPTER 2: OBJECTIVES, CONCEPTS AND DEFINITIONS	7
CHAPTER 3: POPULATION SIZE AND GROWTH	13
CHAPTER 4: AGE-SEX COMPOSITION	18
CHAPTER 5: LITERACY, EDUCATION AND SCHOOL ATTENDANCE	24
CHAPTER 6: MIGRATION	30
CHAPTER 7: OTHER POPULATION CHARACTERISTICS: NUPTIALITY AND DISABILITY	36
CHAPTER 8: DEMOGRAPHIC ANALYSIS: FERTILITY AND MORTALITY	43
CHAPTER 9: HOUSEHOLDS AND HOUSING UNITS	52
Appendix A: List of forms used in the 2011 Census of Population and Housing (CPH)	65
Appendix B1: Control listing form	66
Appendix B2: Census questionnaire – CPH Form 2 - Housing and persons 01-10	74
Appendix B3: Census questionnaire – Persons 11-20	98
Appendix B4: Census questionnaire – CPH Form 3	120
Appendix B5: Control slip	123
Appendix B6: Transmittal and receipt form	124
Appendix B7: Notice of enumeration form	125
Appendix C: List of persons involved in the census operations	126

# List of tables

Table 3.1: Population enumerated in 1988, 1999 and 2011 censuses and intercensal population growth rate for atolls/islands, RMI	. 15
Table 3.2: Land area, population density in 1999 and 2011 censuses and density rank in 2011 by atoll/island, RMI	. 16
Table 4.1: Age-specific sex ratios, RMI: 1988, 1999 and 2011	.23
Table 5.1 Percentage distribution of urban and rural population 25 years and older by level of education and by sex, RMI: 2011	.28
Table 6.1: In- and out-migrants five years old and over by atoll/island during the period April 2006 to March 2011	. 31
Table 6.2: Net-migration rate of population five years old and over by atolls/islands during the period April 2006 to March 2011	. 33
Table 7.1: Percentage never married by age and sex, and singulate mean age at marriage (SMAM) by sex, RMI: 2011	.37
Table 8.1: Number of women, mean parity and age-specific fertility rates by age of women, RMI: 2011	.44
Table 8.2: Cumulated fertility rates, estimated parity equivalents, P/F ratios, adjusted Age-Specific Fertility Rates and estimated number of births, RMI: 2011	.45
Table 8.3: Total Fertility Rate, Gross Reproduction Rate, General Fertility Rate and Crude Birth Rate by urban/rural residence, RMI: 2011	.47
Table 8.4: Proportion of children still living and proportion of live born children who are now dead by age of women, RMI: 2011	.49
Table 8.5: Estimation of probabilities of dying and surviving based on proportion of live born children who are now dead by age of women, RMI: 2011	.50
Table 8.6: Estimated reference period of probabilities of dying, q(x), RMI: 2011	.50
Table 8.7 Estimates of life expectancy at birth, Infant Mortality Rate, Crude Death Rate and associated mortality level in the West model life tables by sex, RMI: 1999 and 2011	. 51
Table 9.1: Average household size by atoll/island, RMI: 1999 and 2011	.54
Table 9.2: Floor area of occupied housing units by urban/rural residence, RMI: 2011	.56

# List of figures

Figure 1.1: RMI 2011 CPH organizational structure	3
Figure 3.1: Population and average annual growth rate, RMI: 1920-2011	13
Figure 3.2: Percentage distribution of population by Atoll/Island, RMI: 2011	14
Figure 3.3: Density of urban and rural population, RMI: 2011	17
Figure 3.4: Percentage distribution of total population and urban population, RMI: 2011	17
Figure 4.1: Age-sex pyramid of the RMI: 1999	18
Figure 4.2: Age-sex pyramid of the RMI: 2011	18
Figure 4.3: Age-sex pyramid urban sector: 2011	19
Figure 4.4: Age-sex pyramid rural sector: 2011	19
Figure 4.5: Percentage distribution of population by broad age groups, RMI: 1999 and 2011	19
Figure 4.6: Percentage distribution of population by urban-rural residence, RMI: 2011	20
Figure 4.7: Total, child and elderly dependency ratios (per 100 working-age population), RMI: 1988, 1999 and 2011	21
Figure 4.8: Sex ratio of population (males per 100 females), RMI: 1920-2011	22
Figure 5.1: Literacy rate by sex, RMI: 1999 and 2011	24
Figure 5.2: Population six years and older by highest grade completed, RMI: 2011	25
Figure 5.3: Population six years and older by highest grade completed and sex, RMI: 2011	25
Figure 5.4: Percent of population six years and older who completed high school or higher level of education by atoll/island, RMI: 2011	26
Figure 5.5: Population 25 years and older by highest grade completed, RMI: 1999 and 2011	27
Figure 5.6: Percent of population 6-18 years who attended school at any time in the year preceding the census by atoll/island, RMI: 2011	29
Figure 5.7: Population 6–18 years who did not attend school during the year preceding the census by highest grade completed, RMI: 2011	29
Figure 6.1: In-migrants of Majuro by Atoll/Island of Origin during the period April 2006 to March 2011	32
Figure 6.2: Migrants from foreign countries by destination during the period April 2006 to March 2011.	34
Figure 6.3: Population born in foreign countries by place of birth	35
Figure 7.1: Population 12 years old and over by marital status, RMI: 2011	36
Figure 7.2: Singulate mean age at marriage (SMAM) by sex, RMI: 1999 and 2011	38
Figure 7.3: Singulate mean age at marriage (SMAM) by urban-rural residence and sex, RMI: 2011	38
Figure 7.4: Population with number of disabilities by sex, RMI: 2011	39
Figure 7.5: Population with any disability by age and sex, RMI: 2011	40
Figure 7.6(a): Population with seeing disability by sex, RMI: 2011	40

Figure 7.6(b): Population with hearing disability by sex, RMI: 2011	41
Figure 7.6(c): Population with walking disability by sex, RMI: 2011	41
Figure 7.6(d): Population with memory disability by sex, RMI: 2011	42
Figure 8.1: Age-Specific Fertility Rates, RMI: 1999 and 2011	46
Figure 8.2: Age-Specific Fertility Rates by urban-rural residence, RMI: 2011	46
Figure 8.3: Mean children ever born by age of women, RMI: 1999 and 2011	48
Figure 8.4: Mean children ever born by age of women and urban-rural residence, RMI: 2011	48
Figure 9.1: Buildings by year of construction, RMI: 2011	52
Figure 9.2: Households by household size, RMI: 1999 and 2011	53
Figure 9.3: Average household size by atoll/island, RMI: 2011	55
Figure 9.4: Occupied housing units using galvanized/aluminium/tin for construction materials of the roof by atoll/island, RMI: 2011	55
Figure 9.5: Occupied housing units by construction material of outer walls, RMI: 2011	56
Figure 9.6: Tenure status of housing units of occupied households, RMI: 2011	57
Figure 9.7: Households by type of fuel used for lighting, RMI: 2011	58
Figure 9.8: Households by type of fuel used for cooking, RMI: 2011	59
Figure 9.9: Households by source of drinking water, RMI: 2011	60
Figure 9.10: Households by type of toilet facility, RMI: 2011	61
Figure 9.11: Households by manner of garbage disposal, RMI: 2011	61
Figure 9.12: Median annual income of households by atoll/island, RMI: 2011	63

# **Acknowledgements**

The conduct of any census of population and housing is a massive and complicated process. It requires a well-organized network of coordination among the various units of government, not only at the national level but also at the local level. It would not have been possible to conduct the 2011 Census of Population and Housing without the contribution and cooperation of many individuals, government agencies, local governments, Republic of the Marshall Islands residents and donor agencies. We would like to express our gratitude and acknowledge all contributions, especially the following:

- His Excellency Christopher Jorebon Loeak, President of the Republic of Marshall Islands, and the Honorable Members of the Cabinet
- Former president and Iroijlaplap Jurelang Zedkaia
- Speaker and Vice Speaker of Nitijela and all senators for their support for the census
- Asian Development Bank (ADB), United Nations Population Fund (UNFPA), Australian Agency for International Development (AusAID) and United States Government for providing the necessary funding for the successful conduct and execution of the census
- Secretariat of the Pacific Community (SPC) for providing the technical assistance needed to prepare, plan and implement the field work, including data processing, tabulations and census result analysis
- all members of the National Census Steering Committee (NCSC) for their guidance and support, namely:
  - ► Mr. Casten Nemra Chief Secretary (Chairman)
  - ► Mr. Wilbur Heine Secretary of Internal Affairs (Vice-Chairman)
  - ► Mr. Alfred Alfred Jr. Secretary of Finance
  - ► Ms. Justina Langidrik Secretary of Ministry of Health
  - ▶ Mr. Thomas Z. Kijiner, Jr. Secretary of Ministry of Resources and Development
  - ► Mr. Allison Nashion Acting Secretary of Ministry of Education
  - ▶ Mr. Alson Kelen President of Marshall Islands Council of Non-Governmental Organizations
  - ► Mr. Steven Phillip President of Chamber of Commerce
  - ▶ Mr. Jeimata 'Nokko' Kabua President of Marshall Islands Mayors Association
- all the mayors of the atolls and islands in the Marshall Islands for the coordination and administrative and logistical support they provided to the census.

We would also like to extend our appreciation to the following people:

- Mr. Allen Harbrow, SPC Census Technical Advisor, for providing advice and support in the preparation and implementation of training and field operations
- Dr. Bhakta Gubhaju, SPC Consultant Demographer, for writing many of the technical chapters in this report
- SPC Statistics for Development consultants for their technical expertise and support provided throughout the census phases:
  - ▶ Dr. Gerald Haberkorn
  - ► Mr. Arthur Jorari
  - ▶ Mr. Chris Ryan
  - ► Mr. Pierre Wong
  - ► Mr. Phil Bright
  - ► Mr. Scott Pontifex
- We appreciate the publication and layout work provided by SPC through Ms Gladys Beccalossi, Mrs Angela Templeton, Ms Katie Purvis and Mrs Muriel Borderie.

- Ms. Netha J. Gideon for her untiring efforts and support in ensuring the smooth and efficient flow of the administrative and logistical needs
- Mr. Patrick Bing for taking on the challenge and assisting EPPSO in effectively heading the census headquarters on Ebeye
- former EPPSO Director Mr. Carl Hacker for initiating the census workplan design and his work on grantseeking proposals.

Finally, we wish to express our outmost gratitude and great appreciation to all of our census mappers, supervisors, enumerators, data processors, and EPPSO staff whose names are listed in Appendix E, who had to endure many weeks and months of backbreaking census preparation work, including doing the actual field enumeration when many of them had to face risks such as vicious and dangerous neighborhood dogs, people who were unwilling to be interviewed and who were even threatening at times, hot weather, and the harsh physical environment, especially on the outer atolls and islands where there is an acute lack of infrastructure, including inadequate housing, lack of water, etc. Thanks to all of you for a job well done – notwithstanding all of the above challenges, you still were able to complete the job.

Komool tata,

Jefferson Barton Census Commissioner and Director, OPS Casten Nemra Chief Secretary and Chairman, NCSC

# **LEADING FACTS AND INDICATORS**

# **POPULATION**

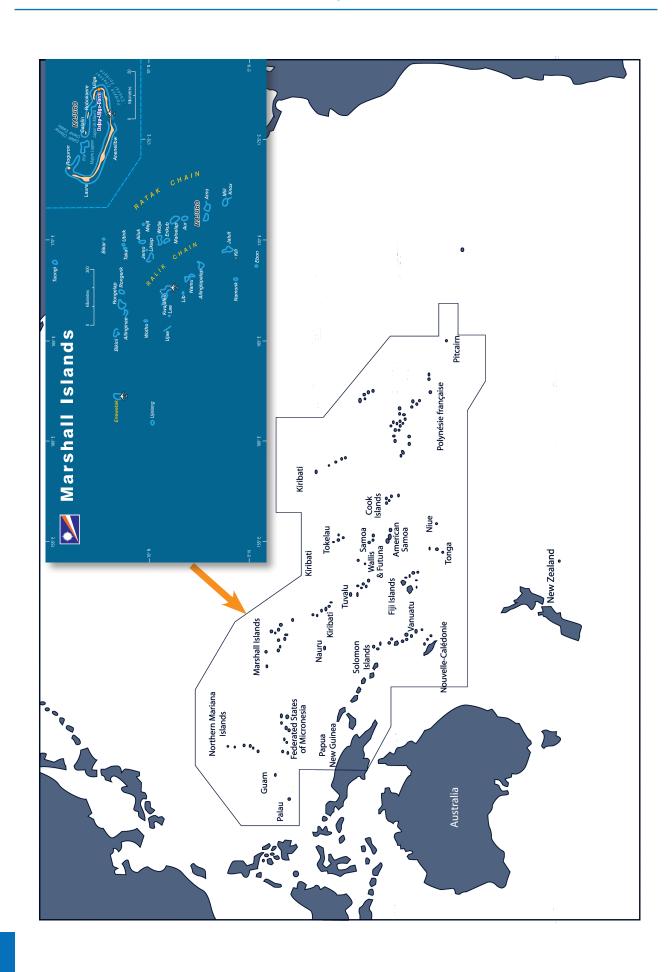
Population	Median age of population (years)
Males27,243	Total20.6
Female25,915	Males20.3
Sex ratio105.1	Females20.9
Population increase since 1999	Literacy rate
Number2,318	Total98.0
Percent4.6	Males98.0
	Females98.0
Average annual growth rate (percent)	
1988–19991.5	
1999–20110.4	Education of population 25 years and over
Population density (persons per sq. mile)	Percent of population 25 years and over with:
Marshall Islands759	No education1.3
Urban3,889	Grade 1 to 77.9
Rural233	Grade 1224.8
Majuro7,413	Some college or higher18.1
Kwajalein1,802	
Urban population	School-going age population attending school
Number39,205	Percent of children (6-13 yrs old)90.5
Percent of total population73.8	Percent of youth (14–18 yrs old)73.1
Rural population	Internal migration during the past 5 years
Number13,953	Total inter-atoll/island migrants3,546
Percent of total population.26.2	In-migrants in Majuro1,772
	Out-migrants from Majuro1,174
Children under 5 years	In-migrants in Kwajalein386
Percent of total population14.5	Out-migrants from Kwajalein484
Population under 15 years	Fertility
Percent of total population40.0	Total fertility rate (births per woman 15-49 years)
	Total4.1
Population 15–64 years old	Urban3.9
Percent of total population.58.0	Rural4.5

Population 65 years and older Percent of total population2.0  Age dependency ratios Total dependency ratio72.3 Child dependency ratio68.8 Old-age dependency ratio3.5	Crude birth rate (births per 1,000 population) Total
Nuptiality Singulate mean age at marriage (years)	Mortality  Life expectancy at hirth (years)
Singulate mean age at marriage (years)  Males25.7	Life expectancy at birth (years)  Males71.3
Females24.2	Females72.5
Labor force and employment	Infant mortality rate (per 1,000 live births)
Labor force (number)	Males24.0
Total13,060 Males8,458	Females20.0
Females	Crude death rate (per 1,000 population)
1,002	Total
Labor force participation rate (percent)	Males4.0
Total41.7	Females3.3
Males53.6	
Females29.7	
Unemployment rate	
Total3.2	
Males2.4	
Females4.6	
HOUSEHOLDS	
Total number of households	
Marshall Islands7,738	
Majuro4,092	
Kwajalein1,371	
Average household size (persons per household)	)
Marshall Islands6.8	
Majuro6.7	
Kwajalein8.3	

# **ACRONYMS AND ABBREVIATIONS**

ADB	Asian Development Bank
ASFR	Age-Specific Fertility Rate
AusAID	Australian Agency for International Development
CBR	Crude Birth Rate
CDR	Crude Death Rate
CEB	Children Ever Born
CPH	Census of Population and Housing
CSPro	Census and Survey Processing System
CTA	Census Technical Advisor
CTC	Census Technical Committee
EPPSO	Economic Policy, Planning and Statistics Office
GFR	General Fertility Rate
NCSC	National Census Steering Committee
RMI	Republic of Marshall Islands
RNI	Rate Of Natural Increase
SMAM	Singulate Mean Age At Marriage
SPC	Secretariat of the Pacific Community
TFR	Total Fertility Rate
UNFPA	United Nations Population Fund
USDOI	United States Department of the Interior

# MAP: PACIFIC REGION, MARSHALL ISLANDS



# CHAPTER 1 CENSUS ORGANIZATION AND OPERATIONS

#### Introduction

The 2011 Census of Population and Housing (CPH) of the Republic of Marshall Islands (RMI) was the 11th census conducted since 1920 and the third since RMI gained independence. The first population census in Marshall Islands was conducted in 1920, after which censuses were conducted every five years up to 1935, when World War II disrupted this pattern. The first census after World War II was in 1958, followed by censuses in 1967, 1973, 1980, 1988 and 1999.

The 2011 census was co-financed by six major organizations:

- Australian Agency for International Development (AusAID) funded costs of pilot census and 2011 CPH promotional activities;
- Asian Development Bank (ADB) financed the costs of field stipends for the 2011 CPH enumerators and supervisors;
- United Nations Population Fund (UNFPA) funded costs of pre-listing exercises, field transportation, and printing and dissemination workshops on this final report; funding also covered aspects of the data analytical work to be implemented under UNFPA;
- United States Department of the Interior (USDOI) through Compact funding provided funds to cover all training costs, including training of supervisors and enumerators and all training supplies and equipment;
- RMI General Fund covered field supplies and equipment; and
- Secretariat of the Pacific Community (SPC) provided vital technical assistance in the form of a census technical advisor and consultants throughout the phases of the census process, in particular, questionnaire design, cartography, field checks, data processing, data analysis and the final census report.

SPC was engaged with the RMI Economic Policy, Planning and Statistics Office (EPPSO) to provide technical advisors who worked alongside EPPSO staff to form the National Census Steering Committee (NCSC), which planned and conducted the 2011 CPH.

The objectives of the census were to provide government planners, policy-makers, the private sector and the international donor community with social and economic data and to fulfill and update the government data requirements for policy, planning and management decision support. Data on the size, composition and distribution of the population as well as the structural characteristics and available facilities of housing units were obtained.

## **Census organization**

The conduct of a census of population and housing is such a massive operation that it requires well-organized coordination among the various units of government, not only at the national level but also at the local level.

The Cabinet established NCSC on 23 September 2010 with the Chief Secretary as chairman, to set the policies and guidelines regarding CPH. The President of RMI appointed the following members to NCSC:

- Chief Secretary (Chairman)
- Secretary of Internal Affairs (Vice-Chairman)
- Secretary of Finance
- Secretary of Ministry of Health
- Secretary of Ministry of Resources and Development
- Secretary of Ministry of Education
- President of Marshall Islands Council of Non-Governmental Organizations
- President of Chamber of Commerce
- President of Marshall Islands Mayors Association.

EPPSO, headed by a director, is the agency responsible for the formulation and execution of plans for undertaking a census of population and housing.

Moreover, a Census Technical Committee (CTC) was established to execute and carry out all technical and logistic preparation and planning prior to the census. CTC consisted of key staff from EPPSO, with membership also including staff from SPC's Statistics and Demography Programme. A Census Technical Advisor (CTA) contracted out by SPC was also a member of CTC.

Cabinet
H.E. President
Jurelang Zedkaia

National Census Steering
Committee

EPPSO Census
Commissioner

Census Technical
Committee

Census area supervisors

Enumerators

Figure 1.1: RMI 2011 CPH organizational structure

### **Census operations**

### **Publicity**

To elicit the cooperation of the public, various government agencies and the private sector, a publicity program was implemented prior to the census field operations. Posters and brochures to attract and educate the public were prepared and distributed, and the media, particularly radio and newspapers, was requested to disseminate information on the census. A video containing a message from the Chief Secretary and details of the fieldwork (what to expect and other pertinent information) was aired on television stations, and DVDs were handed out to the general public. A census proclamation from the President of RMI, His Excellency Iroij Jurelang Zedkaiah, was aired on radio and featured in local newspapers.

#### **Preparation of census instruments**

CTC prepared three types of census instruments: (1) questionnaires, (2) control forms, and (3) manuals. In designing the census questionnaires, CTC consulted all the major users of census information and distributed a draft questionnaire for suggestions and recommendations (locally, regionally and internationally). CTC presented the draft questionnaire to NCSC for review and approval.

Two types of questionnaire were drafted: (1) CPH Form 2 to gather information on the demographic, social and economic characteristics of the population, as well as the characteristics of buildings and housing units, and (2) CPH Form 3 to gather information on people residing in institutional living quarters. The questionnaires were reviewed several times by NCSC, and CTC pre-tested them at the end of March 2010. On the basis of the pre-test they were revisited and revisions were made, and then the revised questionnaires were reviewed again by NCSC.

Control forms, such as listing sheets that would be used to generate preliminary counts, were designed to record the major steps of the census operations.

Three manuals were prepared to guide enumerators, supervisors and data processors in the conduct of the census. The Supervisors' Manual aimed to orient supervisors about the census and its objectives, and about their roles and responsibilities. It was divided into nine chapters and detailed instructions were given on field supervision, control and data checks. Similarly, the Enumerators' Manual explained how an enumerator should conduct his or her field interviews, and provided definitions and examples for easy reference. The Data Processing Codebook listed all the codes to be used in the census. This manual was used by data coders and keyers in the data-processing stage.

## **Recruitment of census personnel**

Census headquarters were set up in the two urban centers of Majuro and Ebeye (the latter on Kwajalein atoll). A staff member from EPPSO ran the Ebeye headquarters, assisted by a staff member from the Ministry of Internal Affairs office in Ebeye.

Census supervisors and enumerators were recruited from the residents of the two urban centers, with an announcement being made for anyone who was interested. Basic comprehension tests in English, Marshallese and mathematics were executed in both Majuro and Ebeye and the results were used to draw up a short list. Supervisors were selected from those individuals with top scores and past relevant experience. Enumerators were selected from the remaining applicants with pass scores.

#### **Mapping operations**

Pre-listing was done only for the larger atolls due to limited funds. Since the two urban centers of Majuro and Ebeye had undergone recent comprehensive household surveys and maps were updated in 2009, they (Majuro and Ebeye ) were excluded.

The purpose of these operations was to update atoll and island maps and list buildings and institutional living quarters, using the listing sheet.

#### **Training**

Training was conducted in the two census headquarters. Two types of training were done: training for supervisors and training for enumerators. Supervisors' training was conducted from 21 to 25 March 2011 and enumerators were trained from 28 March to 1 April 2011 by SPC consultants with assistance from EPPSO staff.

#### **Enumeration**

The 2011 CPH count began on 4 April 2011. Enumeration commenced in the urban centers of Majuro and Ebeye in the first two weeks of April 2011. All supervisors and enumerators assisted in enumerating the two urban centers. This operation was carefully planned and executed so as to provide the enumeration teams with experience in fieldwork, as a means of ensuring that any problems or uncertainties encountered in the field would be immediately, readily and conveniently addressed by CTC prior to the teams' disbursement to outer islands. Towards the end of the second week, disbursement of the enumeration teams commenced.

In Majuro and Kwajalein there were some delays in the enumeration. This was because the enumerators had to do a large number of callbacks as they were unable to find responsible household respondents at home during the usual work hours. For Kwajalein, the enumeration period was extended for another two weeks, while for Majuro, the enumeration period was extended over a month. This extra time was mainly used to verify information and check for households not enumerated in the main census enumeration period.

#### **Data processing**

The questionnaires were batched by enumeration area by atoll and each batch was checked for completeness. The questionnaires underwent two stages of processing – manual processing and machine processing.

Manual processing included two phases:

- 1. control phase, when control clerks checked for completeness of each questionnaire. Items were verified by contacting the respondents either by phone or home visit. The data processing staff took advantage of enumerators still in the field to complete any missing information, especially pertaining to the head of the household, education and fertility; and
- 2. second phase, which was completed during data entry and focused on items that had responses in places where no response was expected and vice versa. Any information that was missing or incomplete in a questionnaire was substituted with a special code and keyed into the computer. Other than corrections to age, sex-to-name association, and skip patterns, no information was edited during this phase.

The Census and Survey Processing System (CSPro) developed by the US Census Bureau was used in the machine-processing phase. It included two processes:

- 1. dynamic imputation, a standard method that imputes missing or invalid items in a questionnaire with a person in the same geographical region who displays similar characteristics. The method uses an approach called top-down to prevent circular and over-editing of data; and
- 2. production of tables and batch edit checks. This was normally done with the production of tables and the interaction of specialist subject matter.

SPC provided a data processing consultant to work alongside EPPSO staff in developing a system for processing the census questionnaires. Data entry began in mid-May 2012 and was completed in August 2012.

Twelve people were involved in the data processing: the SPC data processing consultant, a national data-processing specialist from EPPSO, and 10 coders/keyers.

#### **Data analysis**

After the data had passed through thorough editing, statistical tables by islets, by atoll, and at the national level of census data were generated. A staff member from EPPSO was sent to SPC's Northern Region office in Pohnpei, Federated States of Micronesia on a three-week (13–30 September 2011) attachment program to work with SPC data processing consultants on data tabulations. SPC hired a consultant to produce the analytical report.

#### **Data dissemination**

This final census report will be published and distributed to government agencies, the donor community and the private sector. Data dissemination workshops will also be held to inform the major users about the results of the census.

# CHAPTER 2 OBJECTIVES, CONCEPTS AND DEFINITIONS

This chapter presents the important objectives, concepts and definitions used in the 2011 Census of Population and Housing (CPH). There are more discussions and examples regarding these concepts and definitions in the enumerators' and supervisors' manuals that were written for the census .

# **General objectives**

The 2011 CPH aims primarily to provide policy-makers, government planners, administrators, the business sector, foreign private investors and the donor community with data on which to base their social and economic development plans and programs for RMI.

## **Specific objectives**

Specifically, the 2011 census aims to:

- a) obtain comprehensive data on the size, composition and distribution of the population of the Marshall Islands; and
- b) take stock of the housing units existing in the country and get information about their geographic location, structural characteristics, available facilities, etc.

#### Uses of census data

Data collected in this census will be compiled, evaluated, analyzed and published for the use of government, business and industry, social scientists and other researchers, and the general public. Among the important uses of census data are the following.

#### *In government:*

- formulation of policies, plans and programs in sectors such as health, education, labour, housing, social welfare, immigration, etc.
- delivery of services
- allocation of political positions
- allocation of resources and revenues
- creation of political and administrative units
- formulation of government budgets based on projected revenues and expenditures

*In business and industry:* 

- preparing feasibility studies for establishing offices and factories
- determining consumer demand for various goods and services
- determining supply of labour for production and distribution of goods and services

*In research and academic institutions:* 

• conduct of research for the understanding of demographic trends, population dynamics, and human behaviour

#### Census reference date

The National Census Steering Committee designated 3 April 2010 as the census reference date. This means that all persons residing and alive in RMI at 12 midnight of 3 April 2011 were counted.

# Household membership

A household in the 2011 CPH is defined as any social unit consisting of a person living alone or a group of persons who *sleep in the same housing unit and have a common arrangement in the preparation and consumption of food.* In most cases, a household consists of persons who are related by kinship ties, such as parents and their children. In some instances several generations of familial ties are represented in one household, while in others, even more distant relatives are members of the household. Household helpers, boarders and non-relatives are considered to be members of the household provided *they sleep in the same housing unit and have common arrangements for the preparation and consumption of food* and do not usually go home to their own family at least once a week.

The following individuals were enumerated as members of a household:

- a) those whose usual place of residence is the housing unit where the household lives;
- b) family members who are overseas workers and who are away at the time of the census;
- c) those whose usual place of residence is the place where the household lives but who are temporarily away at the time of the census for any of the following reasons:
  - 1. they are on vacation, on a business/pleasure trip or studying/training somewhere in the Marshall Islands and are expected to be back within six months of the time of departure
  - 2. they are on vacation, on a business/pleasure/fishing trip or studying/training abroad and are expected to be back within a year of the time of departure
  - 3. they are working or attending school in some other place but come home at least once a week
  - 4. they are confined in hospital for a period of not more than six months at the time of enumeration except if they are confined as an inmate of a tuberculosis pavilion, mental hospital, leprosarium or leper colony, drug rehabilitation center, etc.

- 5. they are detained in jail or a military camp for a period of not more than six months at the time of enumeration except if their sentence or detention is expected to exceed six months
- 6. they are training with the armed forces of the Marshall Islands if training is for not more than six months
- 7. they are on board a coastal, inter-island or fishing vessel within Marshall Islands territories, or
- 8. they are on board an oceangoing vessel but are expected to come home at least once every six months;
- d) boarders/lodgers of the household or employees of household-operated businesses who do not usually go to their respective homes weekly;
- e) citizens of foreign countries, *excluding* members of diplomatic missions and non-Marshallese members of international organizations, but *including* Marshallese tourists/returnees who have resided or are expected to reside in the Marshall Islands for more than a year from their arrival; and
- f) persons temporarily staying with the household who have no usual place of residence or who are not certain to be enumerated elsewhere.

#### **Usual residence**

In delineating household membership, a basic criterion is the usual place of residence or the place where the person usually resides. This term refers to the geographic place where the person resides. It may be the same as or different from the place where they are found at the time of the census. As a rule, it is the place where they usually sleep.

## **Membership of institutional population**

The following persons were listed as members of the institutional population:

- a) permanent lodgers in boarding houses;
- b) dormitory residents who do not go home at least once a week;
- c) hotel residents who have stayed six months or more at the time of the census;
- d) boarders in residential houses, provided that their number is 10 or more (note: if the number of boarders in a house is less than 10, they will be considered members of regular households, not institutional);
- e) patients in hospitals who are confined for at least six months;
- f) seminarians and nuns in convents; and
- g) inmates of penal colonies or prison cells.

## **Buildings listed**

A building is defined as any structure built, designed or intended for the enclosure, shelter or protection of any person, animal or property. It consists of one or more rooms and/or other spaces, covered by a roof and usually enclosed within external walls, or with common dividing walls with adjacent buildings, which usually extend from the foundation to the roof.

Only those *buildings that contain living quarters*, whether occupied or vacant, were listed. More specifically, *the buildings to be listed* were the following:

- a) residential buildings that are presently occupied by a household;
- b) vacant residential buildings except those that are open to the elements that is, if the roof, walls, windows and/or doors no longer protect the interior from wind and rain as a result of fire, deterioration or vandalism;
- c) vacant deteriorated residential buildings that show some signs that deterioration is being prevented to some extent, such as when windows and/or doors are covered by wood, metal or other materials to keep them from being destroyed or to prevent entry into the building, or secondary posts have been added to prevent a building from collapsing;
- d) new residential buildings that are still not occupied or still under construction, if at the time of the visit the roof and walls are already in place;
- e) residential buildings that are presently not occupied by a household but are used for purposes other than residence, provided they still have one or more vacant housing units;
- f) institutional living quarters that are in operation, such as hotels, motels, dormitories, lodging houses, seminaries, mental hospitals and prisons;
- g) non-residential buildings presently occupied by a household; and
- h) non-residential buildings that have one or more vacant housing units with complete facilities for cooking, dining and sleeping, with or without inner partitions.

#### **Living quarters**

Living quarters are any structurally separate and independent places of abode. They may have been constructed, built, converted or arranged for human habitation, provided that they are not at the time of the census used wholly for other purposes.

### **Housing units listed**

A housing unit is any structurally separate and independent place of abode that, by the way it has been constructed, converted or arranged, is intended for habitation by one household. Structures or parts of structures that are not intended for habitation, such as commercial, industrial and agricultural buildings, or natural and man-made shelters such as caves, boats, abandoned trucks, culverts, etc., but that are used as living quarters by households, are also considered as housing units:

- a) occupied or vacant housing units in single residential houses;
- b) occupied or vacant housing units in multi-unit residential buildings, such as apartment units;
- c) occupied makeshift houses;
- d) vacant housing units in residential buildings used for purposes other than residential;
- e) housing units that are still under construction but the roof and walls are already in place;
- f) occupied housing units in institutional living quarters such as hotels, motels, dormitories, lodging houses and seminaries;
- g) occupied housing units in non-residential buildings such as offices and churches; and
- h) vacant housing units with complete facilities for cooking, dining and sleeping in institutional living quarters and non-residential buildings.

# Institutional living quarters listed

These are structurally separate and independent places of abode intended for habitation by large groups of individuals. Such quarters usually have certain common facilities, such as kitchen and dining room, toilet and bath, and lounge areas, that are shared by the occupants. The following are considered institutional living quarters:

- a) hotels, motels, dormitories, other lodging houses that provide lodging on a fee basis;
- b) hospitals;
- c) seminaries, convents, nunneries and boarding schools;
- d) corrective and penal institutions;
- e) logging, mining and construction/public works camps; and
- f) oceangoing and inter-island/coastal vessels.

# Other basic concepts

Age of last birthday	Interval between a person's date of birth and before 3 April 2011, in completed years
Citizenship	Legal nationality of a person
Disability	Any restriction or lack (resulting from an impairment) of ability to perform an activity in the manner or within the range considered normal for a human being
Highest educational attainment	Highest grade or year completed at school, college or university
Institutional population	Persons who are found living in institutional living quarters; they may have their own families or households elsewhere but at the time of the census they are committed or confined in institutions, or they live in institutional living quarters and are usually subject to a common authority or management, or are bound by either a common public objective or a common personal interest
Literacy	Ability of a person to read and write a simple message; ability of a person to read and write a simple sentence in any language or dialect. A person who knows how to read and write but at the time of the census can no longer read and/or write due to some physical defect or illness is considered literate. Disabled persons who can read and write through any means such as Braille are considered literate.
Marital status	Status of an individual with reference to the marriage laws or customs of RMI
Economically active	The employed and the unemployed
<b>Employed population</b>	Those who were active during the week before the census in providing for themselves or their families
Unemployed population	All those who sought work in the week before the census as well as those who did not seek work but were available for work
Working-age population	All persons aged fifteen years or over.
Job or business	Any work or job that a person does for pay, in cash or in kind, in an establishment, office, making copra, or private home, or for profit or without pay on family business
Overseas worker	An RMI resident who has employment outside of RMI
Occupation	Type of work performed and/or trade or profession being pursued by a person during the seven days prior to the census, such as deep-sea fisherman, taxi driver, typist, beauty parlour operator, etc. If he/she is not at work but has a job, occupation refers to the kind of job he/she was doing or will be doing if merely waiting for a new job to begin within two weeks from the date of the interview.
Industry	Nature or character or activity of the business or enterprise or the place wherein the person worked in the seven days prior to the census
Remittance income	Regular income a household may receive from other households that can be residing overseas or elsewhere in the Marshall Islands in the past 12 months from the census reference date
Home production income	Rough estimate of total income (less expenses) the household may receive from home production activities for the past 12 months from the census reference date
Other income	Income a person has received in the past 12 months from the census reference date, e.g. from wages and salaries, pensions, net receipts from businesses/profession, commissions, tips, bonuses, allowances, interests and dividends, survivor and disability pensions

# CHAPTER 3 POPULATION SIZE AND GROWTH

## National population size and growth

The census of the Marshall Islands conducted on 5 April 2011 enumerated a total population of 53,158, of whom 27,243 were males and 25,915 females. The census showed an increase of 2,318 persons or 4.6% from the previous census conducted on 1 June 1999. These figures are comparable as both censuses adopted the *de jure* method of enumeration, which means that people were enumerated according to their place of 'usual residence', i.e. the place where a person lives and sleeps most of the time.

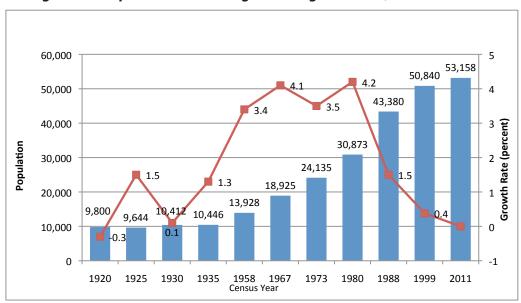


Figure 3.1: Population and average annual growth rate, RMI: 1920-2011

Figure 3.1 presents the size and average annual growth rate of population of the Marshall Islands from 1920 to the present. The population growth rate of the Marshall Islands was rather slow until 1958, fluctuating from a negative growth of -0.3% per annum during the 1920–1925 period to a positive growth of 1.5% per annum during the 1925–1930 period. It was only after 1958 that the Marshall Islands witnessed a rapid increase in population, with the rate jumping to 3.4% per annum between the 1958 and 1967 censuses. During the period 1967–1973, the growth rate further rose to 4.1% and then declined to 3.5% during the 1973–1980 period. However, it further climbed to 4.2% per annum during the period 1980–1988 before it plunged to 1.5% during the period 1988–1999. The population growth rate of the Marshall Islands continued to fall, registering a very low 0.4% per annum during the intercensal period 1999–2011. If the present growth rate continues, the population of the Marshall Islands will increase to double its present size in 173 years.

The main reason for the significant decline in the growth rate of population since 1988 is emigration. While the rate of natural increase (RNI) of population based on the 1999 census was estimated at 3.7% per annum, RNI is estimated at 2.8% per annum based on the 2011 census. RNI is the difference between the crude birth rate (CBR) and crude death rate (CDR). Based on the 2011 census, the estimated CBR and CDR are 32.1 per 1,000 and 3.7 per 1,000, respectively. Estimation of CBR and CDR using indirect technique is discussed in Chapter 8. The decline in the growth rate of population is also attributed to a fall in the fertility rate of the Marshall Islands. The total fertility rate has dropped from 5.7 per woman in 1999 to 4.1 in 2011.

# Population distribution by atoll/island

Figure 3.2 shows the distribution of population by atoll/island. Almost three-fourths of the population of the Marshall Islands (73.8%) resides in Majuro and Kwajalein. Arno and Jaluit each comprise 3.4% of the total population and Ailinglaplap 3.3%; the rest of the atoll/island constitutes the remaining 16.3% of the total population. While the population of Majuro is 27,797 or 52.3% of the total population, the population of Kwajalein is 11,408 or 21.5% of the total population. Table 3.1 reveals that during the intercensal period 1999–2011, the population of Majuro increased by 1.4% per annum and the population of Kwajalein increased by 0.4% per annum. However, it should be noted that Majuro and Kwajalein experienced a decline in the growth rate of population from the previous intercensal period 1988–1999 rates, which were 1.8% per annum and 1.5% per annum, respectively.

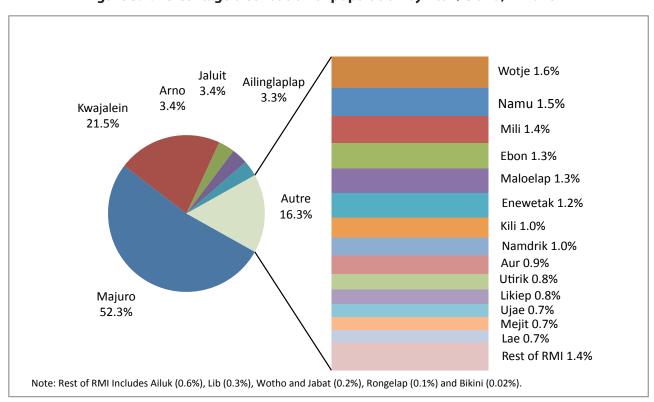


Figure 3.2: Percentage distribution of population by Atoll/Island, RMI: 2011

It can also be seen from Table 3.1 that the population growth rates of 18 other atolls/islands in the country declined during the intercensal period 1999–2011, while those of four others, namely Jaluit, Lae, Lib and Rongelap, increased. There is a marked variation in the average annual growth rate of population by atoll/island, ranging from the negative growth rate of 3.5% per annum in Ailuk and 3.6% per annum in Namdrik to the positive growth rate of 12.1% per annum in Rongelap. However, in terms of size, the population of Rongelap increased from 19 in 1999 to 79 in 2011. During the 1999–2011 intercensal period, aside from Majuro and Kwajalein, Jaluit, Lae, Lib, Rongelap and Utirik experienced positive growth in population, while all other atolls/islands experienced negative growth. Bikini, Jabat, Lib, Rongelap and Wotho represent the five least populated (less than 200 people) atolls/islands during the 2011 census. It should, however, be noted that the enumerated population in Bikini (9 males) and Rongelap (78 males and 1 female) were all living in construction or public works camps. On the other hand, three atolls aside from Majuro and Kwajalein have more than 1,000 people, namely Ailinglaplap (1,729), Arno (1,794) and Jaluit (1,788).

Table 3.1: Population enumerated in 1988, 1999 and 2011 censuses and intercensal population growth rate for atolls/islands, RMI

Atoll/island		Population	Average annual growth rate (%)		
	1988 census		1988-1999	1999–2011	
Marshall Islands	43,380	3,380 50,840 53,158		1.5	0.4
Ailinglaplap	1,715	1,959	1,729	1.3	-1.1
Ailuk	488	513	339	0.5	-3.5
Arno	1,656	2,069	1,794	2.1	-1.2
Aur	438	537	499	1.9	-0.6
Bikini	10	13	9	2.5	-3.1
Ebon	741	902	706	1.9	-2.1
Enewetak	715	853	664	1.7	-2.1
Jabat	112	95	84	1.6	-1.0
Jaluit	1,709	1,669	1,788	-0.2	0.6
Kili	602	774	548	2.4	-2.9
Kwajalein	9,311	10,902	11,408	1.5	0.4
Lae	319	322	347	0.1	0.6
Lib	115	147	155	2.3	0.5
Likiep	482	527	401	0.8	-2.3
Majuro	19,664	23,676	27,797	1.8	1.4
Maloelap	796	856	682	0.7	-1.9
Mejit	445	416	348	-0.6	-1.5
Mili	854	1,032	738	1.8	-2.9
Namdrik	814	772	508	-0.5	-3.6
Namu	801	903	780	1.1	-1.2
Rongelap	-	19	79	-	12.1
Ujae	448	440	364	-0.2	-1.6
Ujelang	_	_	_	_	-
Utirik	409	433	435	0.5	0.0
Wotho	90	145	97	4.5	-3.4
Wotje	646	866	859	2.8	-0.1

# **Population density**

Table 3.2 presents the population density of all inhabited atolls/islands in the country based on the 2011 census. The population density of the Marshall Islands increased slightly from 726 persons per square mile in the 1999 census to 759 persons per square mile in the 2011 census. The population density varies markedly by atoll/island. The most densely populated atoll in the country is Majuro, with a population density of 7,413 persons per square mile, followed by Kwajalein, with 1,802 persons per square mile, and Kili, with 1,522 persons per square mile. By contrast, besides Bikini and Rongelap, five other atolls/islands, namely Ailuk, Likiep, Maloelap, Mili and Wotho, have a population density of less than 200 persons per square mile.

Table 3.2: Land area, population density in 1999 and 2011 censuses and density rank in 2011 by atoll/island, RMI

Atoll/island	Land area	Population		Population density (population per square mile)		Rank according to 2011
	(sq. miles)	1999 census	2011 census	1999 census	2011 census	population density
Marshall Islands	70.07	50,840	53,158	726	759	_
Ailinglaplap	5.67	1,959	1,729	346	305	15
Ailuk	2.07	513	339	248	164	20
Arno	5.00	2,069	1,794	414	359	12
Aur	2.17	537	499	247	230	18
Bikini	2.32	13	9	6	4	25
Ebon	2.22	902	706	406	318	14
Enewetak	2.26	853	664	377	294	16
Jabat	0.22	95	84	432	382	11
Jaluit	4.38	1,669	1,788	381	408	10
Kili	0.36	774	548	2,150	1,522	3
Kwajalein	6.33	10,902	11,408	1,722	1,802	2
Lae	0.56	322	347	575	620	4
Lib	0.36	147	155	408	431	9
Likiep	3.97	527	401	133	101	22
Majuro	3.75	23,676	27,797	6,314	7,413	1
Maloelap	3.79	856	682	226	180	19
Mejit	0.72	416	348	578	483	6
Mili	6.15	1,032	738	168	120	21
Namdrik	1.07	772	508	721	475	7
Namu	2.42	903	780	373	322	13
Rongelap	3.07	19	79	6	26	24
Ujae	0.72	440	364	611	506	5
Ujelang	0.67	0	0	-	-	-
Utirik	0.94	433	435	461	463	8
Wotho	1.67	145	97	87	58	23
Wotje	3.16	866	859	274	272	17

Figure 3.3 shows that urban areas are more densely populated than rural areas, with a population density of 3,889 persons per square mile in urban areas compared to 233 persons per square mile in rural areas. Majuro and Kwajalein atolls are designated as urban areas while the remainder of the islands are designated as rural areas.

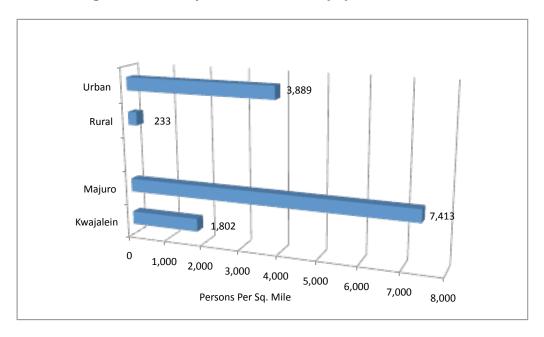


Figure 3.3: Density of urban and rural population, RMI: 201

#### **Urban-rural distribution**

Almost three-fourths (73.8%) of the population of the Marshall Islands in 2011 lived in urban areas, up from 65.2% in 1999. Of those living in urban areas, 70.9% were located in Majuro atoll and the remaining 29.1% in Kwajalein atoll (Figure 3.4).

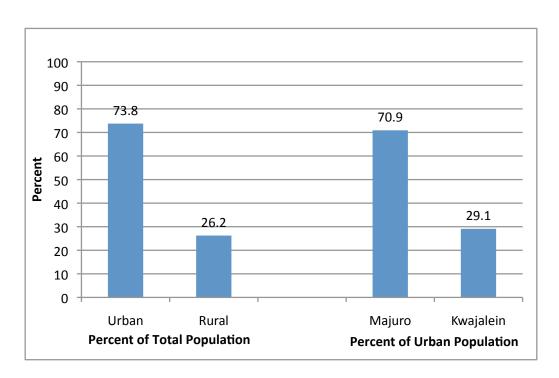


Figure 3.4: Percentage distribution of total population and urban population, RMI: 2011

# CHAPTER 4 AGE-SEX COMPOSITION

## Age-sex pyramid

Figures 4.1 and 4.2 show the age–sex structure of the population enumerated in the 1999 and 2011 censuses, while figures 4.3 and 4.4 show the age–sex structure of the population in urban and rural areas in 2011. Marked difference in age structure of the population is evident between the 1999 and 2011 censuses.

The base of the age pyramid (under 20 years) of the 2011 census (Figure 4.2) is somewhat narrower than that of the 1999 census (Figure 4.1). By contrast, male and female bars in the age groups 20 years and over are relatively longer in the 2011 census than in the 1999 census. As stated in the 1999 census report, shorter male and female bars in the age group 5–9 as compared to the adjacent age groups are the result of the rapid decline in fertility during the previous 10 years and a massive out-migration involving families of young children. The 2011 age pyramid also reflects the impact of such decline in fertility causing a deficit of population in the age group 15–19, as a majority of the population aged 5–9 enumerated in the 1999 census are reported in the age group 15–19 in the 2011 census and some would be in the next age group 20–24. The consistency of the 1999 and 2011 age pyramids validates the accuracy of age reporting in the Marshall Islands censuses.

Figure 4.1: Age-sex pyramid of the RMI: 1999

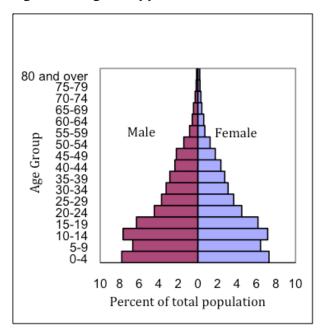
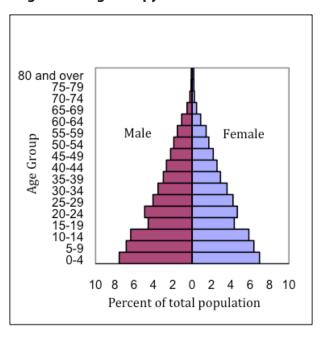


Figure 4.2: Age-sex pyramid of the RMI: 2011



The shape of the age pyramids of the urban and rural populations closely resemble each other, except that the age pyramid of the rural population (Figure 4.4) has relatively longer bars than that of the urban population under age 20 (Figure 4.3). This is due to the fact that women in rural areas have higher fertility than women in urban areas (see Chapter 8).

Figure 4.3: Age-sex pyramid urban sector: 2011

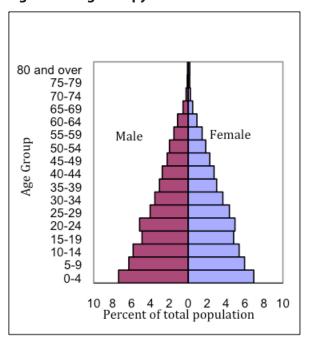
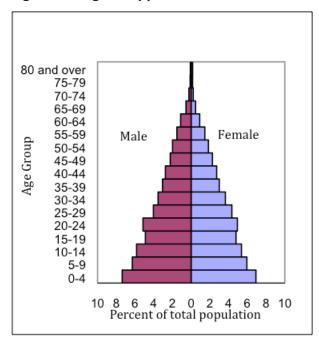


Figure 4.4: Age-sex pyramid rural sector: 2011



# Population distribution by broad age groups

Figure 4.5 presents the distribution of population of the Marshall Islands by broad age groups in 1999 and 2011. While the share of the population under age 15 is close to 40% of the total population in 2011, it has declined from 43% in 1999. As expected, the population of the Marshall Islands has become somewhat old in 2011 in comparison with the population in 1999. However, the size of the older population 60 years and over is only 4% of the total population in the 2011 census, which is still far below an ageing population (defined as having 7% of the total population aged 60 years and over). The percentage of population in the age group 15–59 has also gone up, from 53.7% in 1999 to 56.1% in 2011.

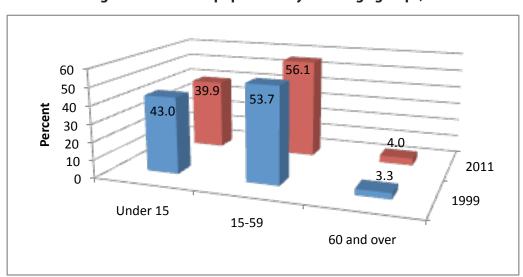


Figure 4.5: Percentage distribution of population by broad age groups, RMI: 1999 and 2011

Figure 4.6 shows that in the 2011 census, the distribution of population by broad age groups in urban areas is remarkably different from that of rural areas. As a result of higher fertility in rural areas than in urban areas, the rural population continues to be very young, representing 46.1% of the total population under age 15 as compared to 37.7% in urban areas. The percentage of older population differs very little between urban areas (4%) and rural areas (3.8%). By contrast, the percentage of population in the age group 15–59 is significantly higher in urban areas (58.2%) than in rural areas (50.1%). This may be primarily due to the migration of working-age population from rural to urban areas; in addition, decline in fertility in urban areas contributes to the rise in working-age population as the high-fertility cohort begins to move to this age group.

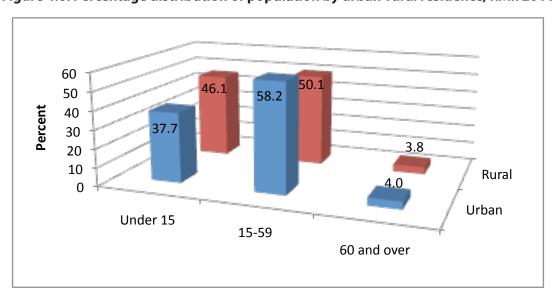


Figure 4.6: Percentage distribution of population by urban-rural residence, RMI: 2011

### **Median age**

The Marshall Islands has witnessed a substantial decline in fertility and increase in longevity during the past two decades. As a result, the median age of the national population, for both males and females, increased from 14 years in 1988 to 18 years in 1999, with a further increase to 20.6 years in 2011. As expected, the median ages of urban and rural populations are 21.3 years and 17.9 years, respectively. The 2011 census also reveals a wide variation in the median age of the population by atoll/island. With the exception of Bikini and Rongelap, the median age ranges from 13.2 years (in Lib) to 21.9 years (in Wotho). Bikini and Rongelap atolls, which are inhabited only by construction workers, have median ages of 32.7 years and 46.3 years, respectively. The median ages in Kwajalein and Majuro are 19.7 years and 21.8 years, respectively.

# **Dependency ratio**

The Marshall Islands has undergone a substantial change in the age structure of the population during the past two decades. On the one hand, the percentage of young population below age 15 has declined; on the other hand, the percentage of working-age population 15–64 has gone up. The share of the older population 65 years and over has increased very modestly. This has resulted in a decline of both the child and elderly dependency ratios of the Marshall Islands. It is evident from Figure 4.7 that the child dependency ratio, which is the number of children below age 15 per 100 persons in the working-age population (15–64 years), substantially declined from 110.6 in 1988 to 78.3 in 1999, with a further decline to 68.8 in 2011. Likewise, the elderly dependency ratio, which is the number of persons aged 65 years and over per 100 persons in the working-age population, declined markedly from 6.3 in 1988 to 3.9 in 1999, with a further drop to 3.5 in 2011. The total dependency ratio has sharply declined to 72.3 in 2011 from 82.2 in 1999, a drop in total dependency by 10 persons below age 15 and 65 years and over. If children below age 15 and persons 65 years and over are considered economically dependent on the working-age population, the number of dependents that every 100 persons in the working-age population had to support in 2011 was fewer by 10 persons than in 1999.

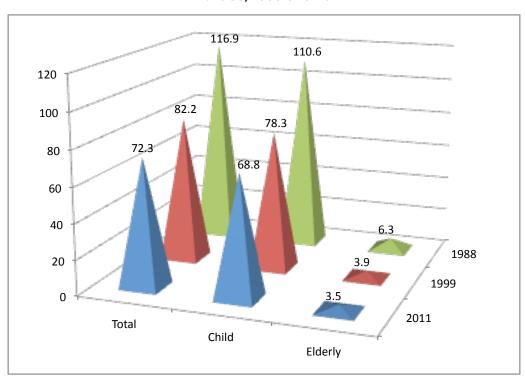


Figure 4.7: Total, child and elderly dependency ratios (per 100 working-age population), RMI: 1988, 1999 and 2011

#### Sex ratio

Figure 4.8 shows the sex ratio of the population of the Marshall Islands during the census years from 1920 to 2011. The sex ratio, which is defined as the number of males per 100 females, of the national population declined sharply from 113 males per 100 females in 1920 to 104 males per 100 females in 1967. The sex ratio increased modestly to 105.5 in 1980 and has remained relatively constant at 105 males per 100 females from 1988 to 2011.

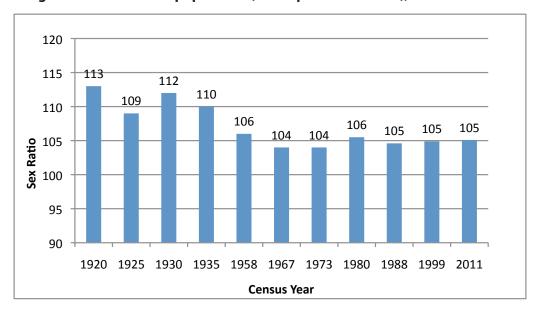


Figure 4.8: Sex ratio of population (males per 100 females), RMI: 1920-2011

Table 4.1 presents sex ratio by age during the census years from 1988 to 2011. Overall, the age-specific sex ratios of the population reported in the 2011 census reveal an excess of males over females in almost all age groups except 25–29, 30–34 and 75 years and over. In general, age-specific sex ratios range from 96.1 to 111.1. However, there are some outliers with an abnormally low sex ratio of 65.5 reported in the age group 75 years and over, and abnormally high sex ratios of 124.7 and 119.2 reported in the age groups 60–64 and 65–69, respectively.

The high sex ratio reported in the age groups 60–64 and 65–69 in the 2011 census is consistent with the 1999 census result as these populations were about 12 years younger and a majority of them were enumerated in the age groups 50–54 and 55–59 in the 1999 census. The explanation given in the 1999 census report was that there were more non-Marshallese citizens in these age groups, with a predominance of males over females. A similar explanation can be put forward for the abnormally high sex ratio of population in the age groups 60–64 and 65–69 in 2011. Nonetheless, as reported in the 1999 census, sharp increases in the sex ratio in the age groups 50–74 may be attributed to the effect of sex differential in age misreporting. It is widely observed that women, especially those in their late forties or fifties, tend to understate their age, and that men in their sixties tend to overstate their age. An abnormally low sex ratio of 65.5 reported in the age group 75 years and over could be due to higher mortality of males than females.

Low sex ratio (deficit of males) reported in the age groups 25–29 and 30–34 could be due to out-migration of more males than females in these age groups. A similar explanation was given in the 1999 census report on the low sex ratio of 99.4 reported in the age group 20–24. Note that a majority of the population enumerated in the age group 20–24 in the 1999 census will have reached the age group 30–34 in the 2011 census, which further reinforces the consistency and accuracy of age reporting in the 1999 and 2011 censuses.

Table 4.1: Age-specific sex ratios, RMI: 1988, 1999 and 2011

Age group	1988	1999	2011
All ages	104.6	104.9	105.1
0–4	104.6	107.1	108.5
5–9	104.3	103.9	107.0
10–14	108.3	107.1	108.5
15–19	106.2	102.2	104.8
20–24	92.4	99.4	105.5
25–29	100.9	101.6	96.1
30–34	103.1	105.4	98.1
35–39	122.7	104.3	102.3
40–44	103.3	100.0	104.0
45–49	130.1	123.8	102.9
50–54	108.1	115.3	111.1
55–59	111.8	120.0	106.9
60-64	97.2	96.4	124.7
65–69	88.3	112.2	119.2
70–74	96.3	91.7	109.2
75 and over	81.4	77.9	65.5

# CHAPTER 5 LITERACY, EDUCATION AND SCHOOL ATTENDANCE

## Literacy

Figure 5.1 shows that the literacy rate of the household population 10 years and older has increased from 97% in the 1999 census to 98% in the 2011 census. While slightly more females were literate than males in 1999, this gap has reduced to almost nil in 2011. These figures are comparable, because in each census a literate person was defined as one who can, with understanding, both read and write a simple message in any language.

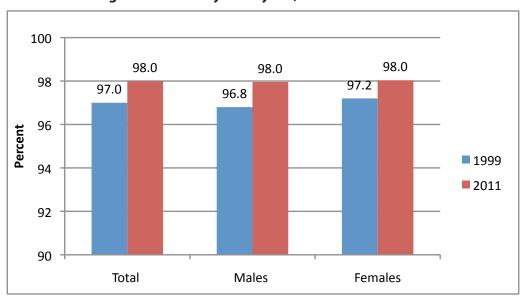


Figure 5.1: Literacy rate by sex, RMI: 1999 and 2011

## **Highest grade completed**

Figure 5.2 shows the distribution of population six years and older by highest grade completed in 2011. Some 17% of the population six years and older have completed either high school (Grade 12) or GED, while another 12% have completed some college or higher. Almost one-fourth (24%) have completed grade 9–11, while those who have completed grade 8 comprise 14%. Over a quarter of the population (28%) six years and older have completed elementary grades 1–7, and 3% have competed pre-school. Only 2% were reported to have never been to school.

It is interesting to note that more males than females were reported to have completed a higher level of education. While 13.1% of males have at least some college education as compared to 9.9% of females (Figure 5.3), there is very little difference in the percentage of those who have completed high school or GED by sex. However, more females than males were reported to have completed grade 8–11.

Figure 5.2: Population six years and older by highest grade completed, RMI: 2011

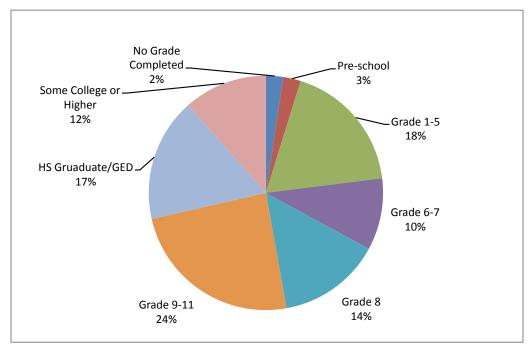
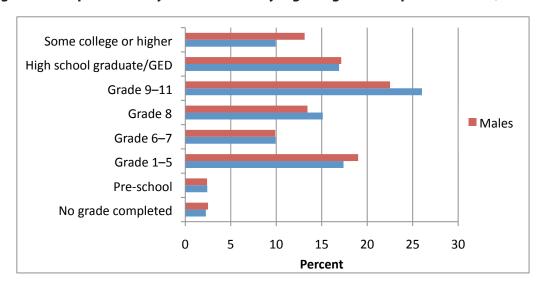
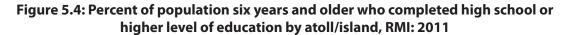


Figure 5.3: Population six years and older by highest grade completed and sex, RMI: 2011



The percentage of population six years and older who have completed at least a secondary level of education varies to a large extent by atoll/island. As seen in Figure 5.4, Bikini and Rongelap have the highest percentage of population six years and older (over two-fifths) who have completed at least a secondary level of education. Majuro and Kwajalein rank third and fourth, with 34.8% and 27.5%, respectively, who have completed at least a secondary level of education. By contrast, Lib and Mili were reported to have the lowest percentage of population six years and older who have completed at least a secondary education. The reason for the high percentages of population six years and older who have completed at least a secondary level of education in Bikini and Rongelap is that the residents in these two atolls comprise construction workers aged 15 years and above, with a median age of 46.3 years and 32.7 years, respectively. Most of the residents in these two atolls are likely to have completed the highest level of formal education in their life, as the level of education of a person is directly related to age, at least up to a certain age – say, 25 years.



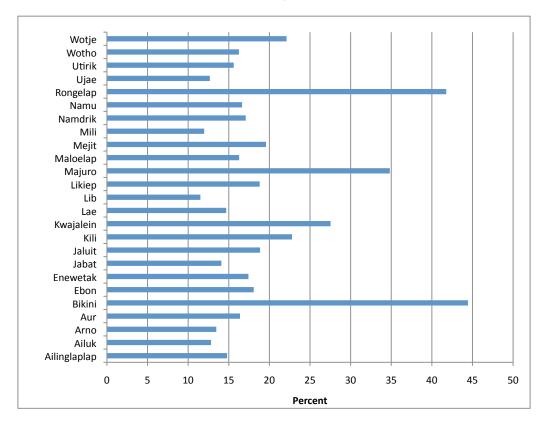


Figure 5.5 shows the percentage of population 25 years and older by highest grade completed in 1999 and 2011. The level of education of the Marshall Islands has improved between 1999 and 2011. As expected, the percentage of population 25 years and older who have completed some college has increased from 14.7% in 1999 to 18.1% in 2011. The percentage of population 25 years and older who have completed grade 9–11 has also increased, to 28.6 in 2011, from 21.4 in 1999, but the percentage of those who have completed high school has remained almost unchanged at about 25%. By contrast, the percentages of those who have no formal education and those who have completed up to grade 8 have declined between 1999 and 2011. In 2011, the primary graders comprised 2.3%; the sixth and seventh graders, 5.6%; the eighth graders, 19.2%; and those with no formal education, 1.3%. By comparison, in 1999 the primary graders were 4.5%; the sixth and seventh graders, 6.6%; the eighth graders, 23.8%; and those with no formal education, 3.0%.

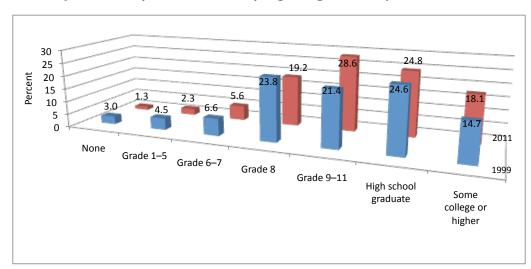


Figure 5.5: Population 25 years and older by highest grade completed, RMI: 1999 and 2011

It is evident from Table 5.1 that in 2011, the urban population has a comparatively higher percentage of population who have completed high school and some college than the rural population. For instance, 19.4% of the urban population 25 years and older have completed some college and 27.7% have completed high school, in comparison with 14.6% of the rural population who have completed some college and 16.9% who have completed high school. There is virtually no urban/rural difference in the percentage of population 25 years and older who have completed grade 9–11 (28.6% in urban areas versus 28.8% in rural areas). However, the percentage of those who have completed grade 8 is much higher in rural areas (27.3%) than in urban areas (16.3%).

Table 5.1 also shows that there is a marked difference in the level of education by sex, with males having better levels of education than females. Irrespective of urban/rural residence, the percentage of population 25 years and older who have completed some college is much higher among males than among females (22.8% versus 15.9% in urban areas, and 17.8% versus 11.1% in rural areas). Likewise, a slightly higher percentage of males than females have completed high school in both urban and rural areas. By contrast, a lower percentage of males than females have completed grade 6–7, grade 8 and grade 9–11.

Table 5.1 Percentage distribution of urban and rural population 25 years and older by level of education and by sex, RMI: 2011

		Urban		Rural		
Highest grade completed	Total	Male	Female	Total	Male	Female
Total	16,179	8,069	8,110	5,901	3,105	2,796
	100	100	100	100	100	100
No grade completed	1.2	1.2	1.2	1.6	1.5	1.6
Pre-school	0.0	0.1	0.0	0.0	0.0	0.0
Grade 1–5	2.0	1.9	2.1	3.3	3.3	3.3
Grade 6–7	4.8	4.5	5.2	7.6	7.0	8.2
Grade 8	16.3	14.6	18.0	27.3	24.7	30.1
Grade 9–11	28.6	26.1	31.0	28.8	27.6	30.0
High school graduate/GED	27.7	28.8	26.6	16.9	17.9	15.8
Some college or higher	19.4	22.8	15.9	14.6	17.8	11.1

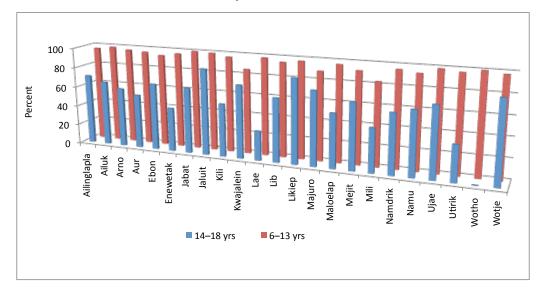
#### School attendance

Population 6–18 years old is the school age population, or persons who are normally expected to be attending elementary and secondary schools. Of this population, those aged 6–13 years are considered the elementary school age population and those aged 14–18 years are considered the secondary school age population. The 2011 census records a total of 15,564 persons in this school age population, of whom 13,253 or 85.2% have attended school during the school year preceding the census. The census data also reveals that over 90% of the elementary school age population have attended elementary school, in comparison with 73.1% of the secondary school age population who have attended secondary school.

The 2011 census exhibits a wide variation in school attendance by atoll and island (Figure 5.6). Jabat and Wotho, which have the third and fourth smallest populations among the 25 inhabited atolls/islands in the country, reported a 100% school attendance in the elementary school age population. Elementary school attendance was over 90% in all atolls/islands except Kwajalein, Majuro and Mili: it was 88.9% in Majuro, 85.5% in Kwajalein and 83.1% in Mili.

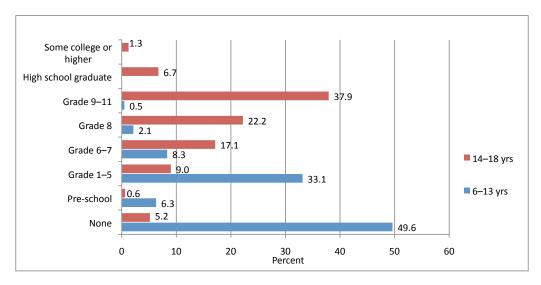
In the secondary school age population 14–18 years old, the highest school attendance was recorded in Jaluit (87.1%), followed by Likiep (85%). By contrast, Lae and Utirik recorded the lowest percentage of secondary school attendance: 29.4% in the former and 35.7% in the latter. It is, however, to be noted that there were only three persons in the secondary school age population in Wotho and none of them had attended secondary school. Almost three-fourths of the secondary school age population were reported to have attended secondary school in Majuro and Kwajalein.

Figure 5.6: Percent of population 6-18 years who attended school at any time in the year preceding the census by atoll/island, RMI: 2011



Children and youth 6–18 years old who did not attend school during the year prior to the census comprise 14.8% of the total population in this school age population. Figure 5.7 reveals that of the out-of-school children 6–13 years old, almost half have never been to school and one-third are primary graders. Those who have completed grade 6–7 comprise 8.3%, and pre-school, 6.3%. Some 38% of the out-of-school youth 14–18 years old are 9–11 graders, followed by those who have completed grade 8 (22.2%) and grade 6–7 (17.1%). Those who are high school graduates comprise 6.7% and those with no formal education, 5.2%.

Figure 5.7: Population 6–18 years who did not attend school during the year preceding the census by highest grade completed, RMI: 2011



## CHAPTER 6 MIGRATION

The 2011 census of the Marshall Islands collected information from the household population five years old and over on their previous place of residence five years ago. Based on this information, a matrix table was generated by place of current residence (atoll/island) and previous place of residence five years ago (atoll/island). Using these data, numbers of in-migration and out-migration to and from atoll/island were estimated during the period five years prior to the census: April 2006 to March 2011.

It is evident from Table 6.1 that during this period (April 2006 to March 2011), a total of 3,546 persons five years old and over were found to have lived in another atoll/island; these persons are referred to as inter-atoll/island migrants. Of this number, there were slightly more males (1,807) than females (1,739). Majuro received the highest volume of in-migrants (50%) during the migration period examined, followed by Kwajalein, which received 10.9% of in-migrants. During the migration period examined, of the total out-migrants, one-third were from Majuro (33.1%), with the next largest percentage from Kwajalein (13.6%).

Table 6.1: In- and out-migrants five years old and over by atoll/island during the period April 2006 to March 2011

	April 2006 to March 2011					
Atoll/island of destination/		In-migrants	0	ut-migrants		
origin	Number Percentage of all migrants		Number	Percentage of all migrants		
Total	3,546	100.0	3,546	100.0		
Ailinglaplap	136	3.8	263	7.4		
Ailuk	44	1.2	132	3.7		
Arno	118	3.3	268	7.6		
Aur	31	0.9	50	1.4		
Bikini	0	0.0	18	0.5		
Ebon	105	3.0	96	2.7		
Enewetak	42	1.2	74	2.1		
Jabat	27	0.8	20	0.6		
Jaluit	204	5.8	208	5.9		
Kili	51	1.4	63	1.8		
Kwajalein	386	10.9	484	13.6		
Lae	20	0.6	40	1.1		
Lib	23	0.6	20	0.6		
Likiep	42	1.2	39	1.1		
Majuro	1,772	50.0	1,174	33.1		
Maloelap	128	3.6	99	2.8		
Mejit	49	1.4	36	1.0		
Mili	120	3.4	105	3.0		
Namdrik	36	1.0	62	1.7		
Namu	78	2.2	84	2.4		
Rongelap	0	0.0	17	0.5		
Ujae	19	0.5	52	1.5		
Ujelang	0	0.0	2	0.1		
Utirik	17	0.5	31	0.9		
Wotho	9	0.3	11	0.3		
Wotje	89	2.5	98	2.8		

During the past five years, from April 2006 to March 2011, Majuro recorded a total of 1,772 in-migrants. Of the total in-migrants in Majuro (Figure 6.1), 17.6% came from Kwajalein, followed by 14% from Arno. Migrants who came from Jaluit and Ailinglaplap each comprise about 9%, while those coming from Ailuk constitute 5.5%. About 5% of migrants were from each of Mili and Maloelap. Overall, there were slightly more female in-migrants (923) than male in-migrants (849) in Majuro. There were more males than females who came from Ailinglaplap, Jaluit and Mili, while those coming from Kwajalein, Arno, Ailuk and Maloelap comprised more females than males.

Maloelap Mili Ebon 4.9% 5.0% 4.4% Ailuk Namu 5.5% 4.3% Wotje 3.8% Ailinglaplap 9.0% Enewetak 3.8% Kili 3.0% Namdrik 2.8% Autre Ialuit 26.2% Aur 2.5% 9.1% Mejit 1.7% Utirik 1.5% Ujae 1.4% Likiep 1.4% Other Arno atolls 4.2% 14.0% Kwajalein 17.6%

Figure 6.1: In-migrants of Majuro by Atoll/Island of Origin During the Period April 2006 to March 2011

Note: Other atolls include Bikini, Jabat, Lae, Lib, Rongelab, Ujelang and Wotho.

Table 6.2 reveals that during the migration period April 2006 to March 2011, Majuro experienced a substantial gain in population from internal migration. The number of in-migrants in Majuro (1,772) exceeded outmigrants (1,174), with a net gain of 598 persons. By contrast, Kwajalein experienced a net loss of 98 persons (386 in-migrants and 484 out-migrants) during the same migration period. In terms of net migration rate, however, Jabat leads the atolls and islands with a net migration rate of 9.4%, which means a net gain of 9.4 persons per 100 population five years old and over. Jabat is followed by Maloelap (4.8%), Mejit (4.1%), Majuro (2.6%) and Lib (2.6%). Other atolls/Islands with a positive net migration rate are Ebon, Likiep and Mili. All other inhabited atolls/islands had negative net migration rates. Three atolls/islands, aside from Bikini and Rongelap, witnessed negative net migration rates that exceed close to 10% or more – Ailuk (-27.6), Arno (-9.6) and Ujae (-10.6). Kwajalein had a negative net migration rate of -1%.

Table 6.2: Net-migration rate of population five years old and over by atolls/islands during the period April 2006 to March 2011

	Number			R	late (percentage	<u>=</u> )
Atoll/island	In-migrants	Out-migrants	Net migrants	In-migration rate	Out-migration rate	Net migration rate
Total	3,546	3,546	0	7.9	7.9	0
Ailinglaplap	136	263	-127	9.2	17.8	-8.6
Ailuk	44	132	-88	13.8	41.5	-27.6
Arno	118	268	-150	7.6	17.2	-9.6
Aur	31	50	-19	7.1	11.5	-4.4
Bikini	0	18	-18	0.0	184.9	-184.9
Ebon	105	96	9	16.9	15.5	1.5
Enewetak	42	74	-32	7.4	13.0	-5.6
Jabat	27	20	7	36.1	26.7	9.4
Jaluit	204	208	-4	13.4	13.6	-0.3
Kili	51	63	-12	10.3	12.7	-2.4
Kwajalein	386	484	-98	4.0	5.1	-1.0
Lae	20	40	-20	6.9	13.7	-6.9
Lib	23	20	3	19.8	17.2	2.6
Likiep	42	39	3	11.3	10.4	0.8
Majuro	1,772	1,174	598	7.7	5.1	2.6
Maloelap	128	99	29	21.0	16.3	4.8
Mejit	49	36	13	15.6	11.5	4.1
Mili	120	105	15	17.9	15.7	2.2
Namdrik	36	62	-26	7.6	13.2	-5.5
Namu	78	84	-6	11.2	12.0	-0.9
Rongelap	0	17	-17	0.0	29.1	-29.1
Ujae	19	52	-33	6.1	16.7	-10.6
Ujelang	0	2	-2	0.0	0.0	0.0
Utirik	17	31	-14	4.7	8.6	-3.9
Wotho	9	11	-2	9.8	11.9	-2.2
Wotje	89	98	-9	12.0	13.2	-1.2

Note: For each atoll/island, migration rates were calculated by dividing the number of migrants by the population five years and over during the period 2.5 years prior to the 2011 census. This was obtained by calculating the intercensal growth rate of population, and applying this rate to estimate the population 2.5 years prior to the 2011 census.

The Marshall Islands has witnessed a significant increase in the volume of international migration, with the number of immigrants during the past five years, April 2006 to March 2011, rising to 1,434, up from 544 during the period January 1994 to May 1999, according to the 1999 census. As with internal migration, Majuro is the most preferred destination of international migration. It can be seen from Figure 6.2 that four-fifths of immigrants during the past five years resided in Majuro. Kwajalein received 12% of immigrants, and the remaining 8% lived in other atolls. Immigrants constituted slightly more females than males (97.8 males per 100 females). By comparison, immigrants comprised more males than females during the past five years of the 1999 census.

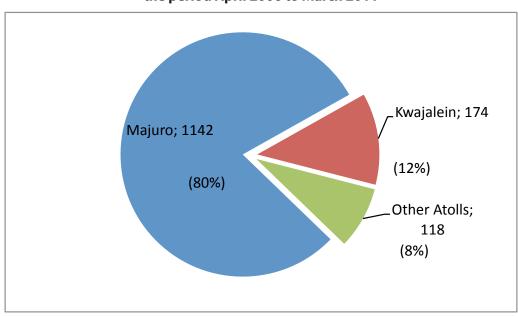
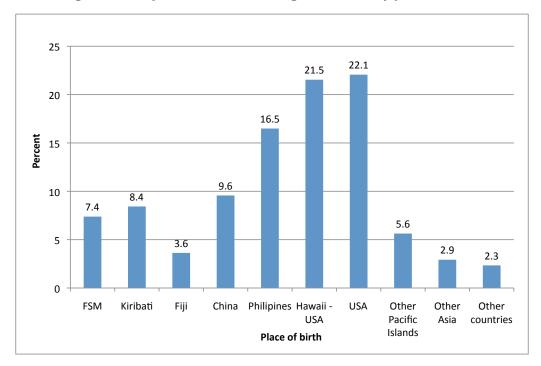


Figure 6.2: Migrants from foreign countries by destination during the period April 2006 to March 2011

The 2011 census gathered information on the place of birth of the household population enumerated in the Marshall Islands. Lifetime migration is estimated based on the data on place of current residence and place of birth: a lifetime migrant is defined as a person whose current place of residence is different from his or her mother's residence at the time of his or her birth. The 2011 census revealed that there were a total of 3,250 foreign-born persons residing in the country (Figure 6.3). Of this number, a majority (1,417 or 43.6%) were from the United States (22.1% from mainland USA and 21.5% from Hawaii). Another 16.5% came from the Philippines, while about 10% came from China. Lifetime migrants also constituted 8.4% from Kiribati and 7.4% from the Federated States of Micronesia.





# CHAPTER 7 OTHER POPULATION CHARACTERISTICS: NUPTIALITY AND DISABILITY

#### **Nuptiality**

Figure 7.1 shows the distribution of household population 12 years old and over by marital status in the country. Of the 35,600 population 12 years old and over, 55.3% were married: 29.5% were legally married and 25.8% were in a common-law union or live-in status. Almost two-fifths had never been married, some 3% were widowed, and 1.8% were either divorced or separated. Over three-fourths of widowed persons were women: this is attributed to the difference in the age of spouses at the time of marriage (women tend to be younger than their spouse) and a higher life expectancy at birth for women than men. The percentage of widowed women increases with age as they tend to remarry less frequently than men upon divorce or the death of a spouse.

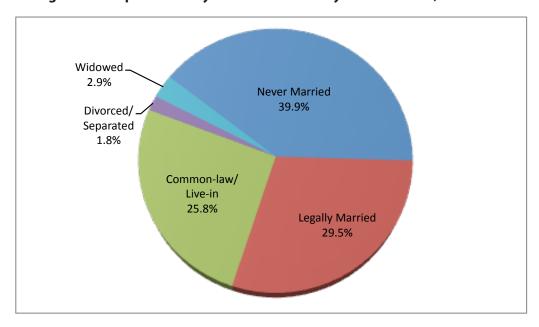


Figure 7.1: Population 12 years old and over by marital status, RMI: 2011

Table 7.1 presents the percentage of never-married population by age and sex. In every age group a higher percentage of males than females have never been married, supporting the general observation that men marry later than women. In the age group 15–19, over 95% of males and 88.9% of females in the Marshall Islands have never been married. The percentage of never-married population declines significantly by age. In the age group 40–44, less than 10% of males and females have never been married. The percentage of never-married population further drops to 5.2% in the age group 50–54, with more males remaining single (6.4%) than females (3.8%).

Table 7.1 also shows the singulate mean age at marriage (SMAM) for males and females. SMAM is an indirect estimate of the average number of years spent in the never-married state by those who marry before age 50. The basic data required for estimating SMAM are: (a) population aged 15–54 classified by five-year age groups and sex, and (b) never-married population aged 15–54 classified by five-year age groups and sex. The proportion never married is calculated for each five-year age group and sex.

Table 7.1: Percentage never married by age and sex, and singulate mean age at marriage (SMAM) by sex, RMI: 2011

	Percentage never married					
Age group	Total	Male	Female			
15–19	92.1	95.2	88.9			
20–24	57.5	66.3	48.2			
25–29	31.4	35.5	27.5			
30–34	18.6	20.2	16.9			
35–39	13.6	15.6	11.5			
40–44	9.4	9.9	8.9			
45–49	7.6	9.4	5.6			
50–54	5.2	6.4	3.8			
55–59	5.7	6.4	5.0			
60–64	5.1	5.8	4.3			
65–69	5.6	6.0	5.0			
70–74	4.4	5.3	3.4			
75 and older	2.1	3.5	1.1			
SMAM	24.9	25.7	24.2			

The methodology of estimating SMAM is described in *Manual X: Indirect Techniques for Demographic Estimation* (United Nations, New York, 1983, pp. 225–9). One of the underlying assumptions of this method is that no first marriages occur after age 50 or before age 15.

Figure 7.2 reveals that SMAM increased from 24.1 years in 1999 to 24.9 years in 2011 – an increase of 0.8 years. During the intercensal period, SMAM for males increased by 0.5 years, from 25.2 to 25.7 years, while for females it increased by 1.2 years, from 23 to 24.2 years.

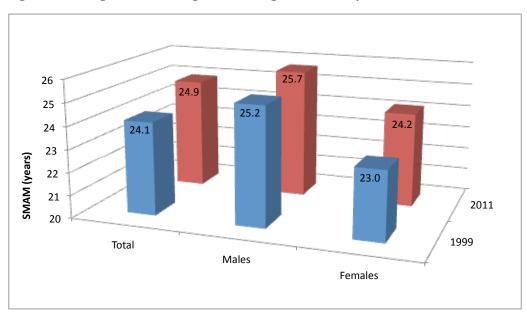


Figure 7.2: Singulate mean age at marriage (SMAM) by sex, RMI: 1999 and 2011

As expected, SMAM is slightly higher in urban areas (25 years) than in rural areas (24.5 years). The urban/rural difference in age at marriage is somewhat wider among females (24.3 years in urban and 23.6 years in rural) than among males (25.8 years in urban and 25.5 years in rural). Irrespective of whether they live in urban or rural areas, males tend to marry at an older age than females.

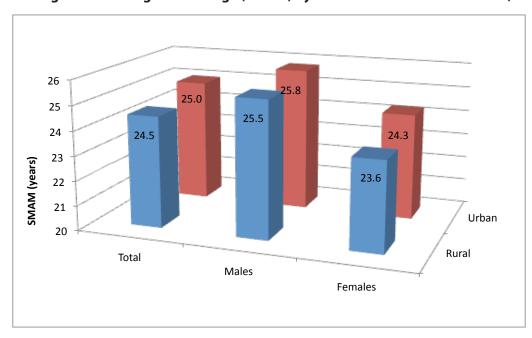


Figure 7.3: Singulate mean age at marriage (SMAM) by urban-rural residence and sex, RMI: 2011

#### **Disability**

The 2011 census of the Marshall Islands collected information from household populations regarding whether the members had any disabilities that prevented them from completing daily activities. Those having any disability were asked further questions on the type of disability, namely (a) seeing, even wearing glasses; (b) hearing, even with the use of a hearing aid; (c) walking, climbing steps or use of the arms; and (d) remembering or concentrating.

Overall, 6,210 persons or 11.7% of the household population in the Marshall Islands reported having some form of disability, with females reporting slightly higher disability (12%) than males (11.3%). Regarding the number of disabilities reported, 6.3% of males reported having one disability, compared to 6.1% of females. By contrast, a higher percentage of females than males reported having more than one disability. For instance, 3.1% of females compared to 2.8% of males reported having two disabilities (Figure 7.4).

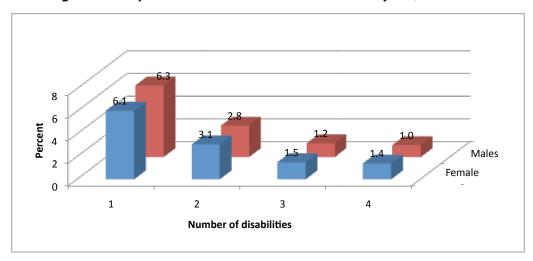


Figure 7.4: Population with number of disabilities by sex, RMI: 2011

Figure 7.5 shows the incidence of some form of disability by age and sex. As expected, the incidence of disability rises significantly with age. It can also be seen that up to age group 70-79, more females than males reported having a disability. By contrast, among those 80 years of age and over, more males than females reported having a disability. Less than 10% of the population under age 50 reported having a disability, whereas more than two out of five persons in the age group 50-59 (40% of males and 42% of females) reported having a disability. Among those 80 years and over, 81% of males and 76% of females reported having a disability.

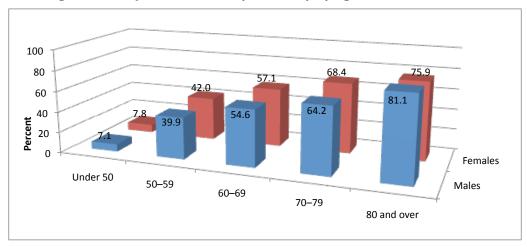


Figure 7.5: Population with any disability by age and sex, RMI: 2011

Persons with a disability are categorized by type and are shown in figures 7.6(a) to 7.6(d). The 2011 census revealed that, overall, 7.6% of the population reported having a seeing disability, even wearing glasses, and 4.1% of the population reported having a hearing disability, even with the use of a hearing aid. Those having a disability connected with walking, climbing steps and or use of the arms constituted 4.9%, and those with remembering or concentrating disabilities comprised 5.7%.

As seen in Figure 7.6(a), more females than males in every age group reported having a seeing disability. Seeing disabilities increase sharply with age. In the age group 50–59, three out of 10 persons have a seeing disability, and more than half of the population 80 years and over have a seeing disability.

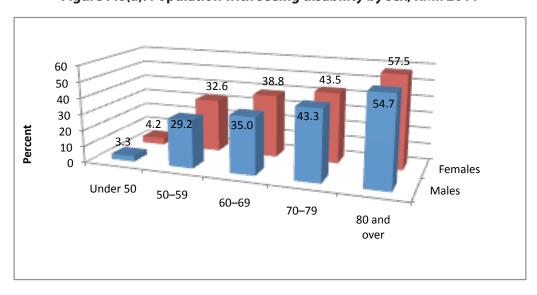


Figure 7.6(a): Population with seeing disability by sex, RMI: 2011

Figure 7.6(b) shows that the incidence of hearing disability is much less than that of seeing disability. Among those aged 70–79, 21.2% of females and 16.1% of males have a hearing disability, even with the use of a hearing aid. By comparison, 52.8% of males and 47.1% of females 80 years and over reported having a hearing disability.

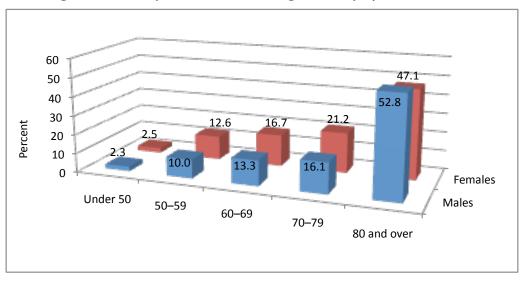


Figure 7.6(b): Population with hearing disability by sex, RMI: 2011

Figure 7.6(c) shows that walking disability increases sharply after age 70–79. Almost twice as many males and females aged 80 years and over (58.5% of males and 59.8% of females) reported a walking disability; of their counterparts aged 70–79, 27.8% of males and 31.7% of females reported a walking disability. In all the age groups, more females than males reported having a disability connected with walking, climbing steps or using the arms.

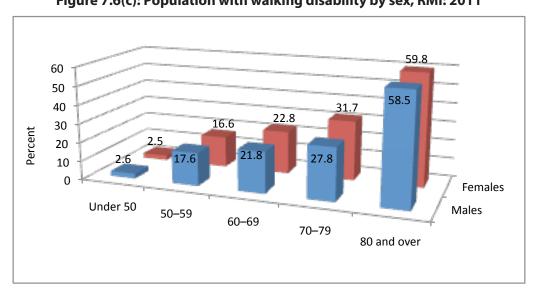


Figure 7.6(c): Population with walking disability by sex, RMI: 2011

As with hearing and walking disabilities, memory disability (difficulty remembering or concentrating) rises sharply after age group 70–79. Some 56% of females and 47.2% of males aged 80 years and over have memory disability, in comparison with 24.9% of males and 37.8% of females in the age group 70–79. Unlike other types of disability, gender difference is much more prominent with respect to memory disability. For example, memory disability is 39% higher among females than males in the age group 60–69 and over 50% higher among females than males in the age group 70–79.

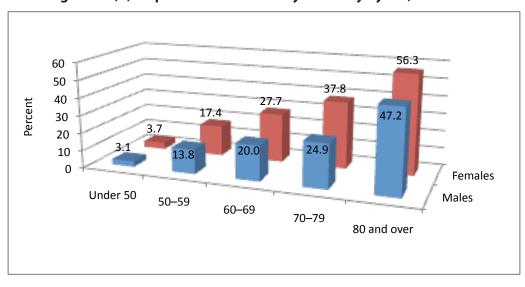


Figure 7.6(d): Population with memory disability by sex, RMI: 2011

# CHAPTER 8 DEMOGRAPHIC ANALYSIS: FERTILITY AND MORTALITY

#### **Fertility**

The 2011 census of the Marshall Islands collected comprehensive information on the fertility history of women 12–54 years of age, which included questions on children ever born alive by sex. Fertility history also included the date of birth of last child born alive (including a child that may have died later). This information is very useful for estimating current or period fertility as well as past fertility history of women in the reproductive ages 15–49. Current fertility estimates are directly obtained from information on the date of birth of the last child to women aged 15–49. The information on total children ever born gathered from all women aged 15 years and over in the 2011 census also enables estimates of cumulative or past fertility, which is computed as the mean children ever born, or mean parity classified by five-year age groups of women. Note, however, that completed family size – the mean children ever born to women aged 45–49 – would correspond to the total fertility rate under the condition of constant fertility of a given population in the past several decades. However, these two measures would be different as the Marshall Islands has undergone a decline in fertility during the recent past. It is, therefore, most likely that the mean children ever born to women aged 45–49, representing cumulative fertility history, would be higher than the total fertility rate estimated from the current fertility data.

#### **Age-Specific and Total Fertility Rates**

Age-specific and total fertility rates (TFR),¹ which represent current fertility, are estimated from the information on births that occurred during the year preceding the census. The rates therefore refer to the year immediately preceding the census. Table 8.1 presents the age-specific and total fertility rate and mean parity by age of women from the 2011 census. It is evident from this table that the total fertility rate declined from 5.7 children per woman in 1999 to 4.1 in 2011. The TFR of 4.1 means that a woman in the Marshall Islands will, on an average, give birth to a little over four children in her lifetime, assuming that she survives up to age 49 and bears children at each age according to the age-specific fertility rates prevailing in 2011.

<sup>1</sup> Age-Specific Fertility Rate is defined as the ratio of the number of live births occurring during a specified period to a specified age or age group of women to the number of women in the same period and of the same age. Summation of age-specific fertility rates multiplied by the age interval gives an age-standardized index of fertility, referred to as the Total Fertility Rate. The Total Fertility Rate is, in turn, defined as the number of children that would be born per woman if all women lived to the end of their childbearing years and bore children to a given set of Age-Specific Fertility Rates.

Table 8.1: Number of women, mean parity and Age-Specific Fertility Rates by age of women, RMI: 2011

Age group	Number of women	Children ever born	Births in past year	Mean parity	Age-specific fertility rate (ASFR)
(1)	(2)	(3)	(4)	(5) *	(6) **
15–19	2,202	371	188	0.168	0.0854
20–24	2,463	2,526	542	1.026	0.2201
25–29	2,236	4,730	486	2.115	0.2174
30–34	1,900	5,842	292	3.075	0.1537
35–39	1,541	5,839	146	3.789	0.0947
40–44	1,356	5,925	40	4.369	0.0295
45–49	1,150	5,732	11	4.984	0.0096
Total Fertility Rate					4.05

<sup>\*</sup> (5) = (3)/(2)

The Total Fertility Rate from the 2011 census has also been estimated by the P/F ratio method, using data on live births in the past year and children ever born by age of women (Table 8.1). P/F ratios are obtained by dividing, for each age group of women, mean parity by the parity equivalent. The latter is derived from cumulative fertility. Cumulative fertility rates are converted to parity equivalents since, for a particular age group, they provide an estimate of the average number of children ever born who have reached the end of the age group. By comparison, mean parity provides an estimate of the average number of children ever born by women whose ages vary over the range of age groups. Parity equivalents are, therefore, made consistent with mean parity over the age range. These are derived by interpolation using the period fertility rates or ASFR and the cumulated fertility rates (*Manual X: Indirect Techniques for Demographic Estimation*, United Nations, New York, 1983, pp. 33–4).

Similarly, the Age-Specific Fertility Rates given in Table 8.1 are converted into age-specific fertility rates for conventional age groups. This is because the age-specific fertility rates are based on births in the 12 months prior to the census, classified by the age of the mother at the time of the census. However, at the time of the birth the mother would be, on average, six months younger. Hence, these fertility rates are specific for unorthodox age groups that are shifted six months. Age-specific fertility rates for conventional five-year age groups are calculated by applying weighting factors to fertility rates for unorthodox age groups (*Manual X: Indirect Techniques for Demographic Estimation*, United Nations, New York, 1983, pp. 34–5). The rates for the conventional age groups are then multiplied by a correction factor. In the present analysis, the correction factor is based on the weighted average of the P/F ratios for age groups 20–24 and 25–29.

<sup>\*\* (6) = (4)/(2)</sup> 

Table 8.2: Cumulated fertility rates, estimated parity equivalents, P/F ratios, Adjusted Age-Specific Fertility Rates and estimated number of births, RMI: 2011

Age of women	Cumulated fertility	Estimated parity equivalent	P/F ratio <sup>a/</sup>	Fertil- ity rate for conven- tional age groups	Adjusted Age- Specific Fertility Rate <sup>b/</sup>	Estimated number of births <sup>c</sup>	Number of women
(1)	(2)	(3)	(4)	(5)	(6)	(7)	(8)
15–19	0.5050	0.5210	0.9693	0.0854	0.0822	181	2,202
20–24	1.5785	1.6470	0.9584	0.2201	0.2118	522	2,463
25–29	2.6190	2.7085	0.9670	0.2174	0.2092	468	2,236
30–34	3.4655	3.4435	1.0064	0.1537	0.1479	281	1,900
35–39	4.0740	3.8825	1.0493	0.0947	0.0912	141	1,541
40–44	4.4770	4.0155	1.1149	0.0295	0.0284	39	1,356
45–49	4.6245	4.0520	1.1413	0.0096	0.0092	11	1,150
Total births						1,641	
Total Fertility Rate				4.05	3.90		

<sup>&</sup>lt;sup>a/</sup> P/F ratio is calculated by dividing the cumulated fertility by the estimated parity equivalent.

[P/F(20-24)\*W(20-24)+P/F(25-29)\*W(25-29)]/[W(20-24)+W(25-29)]

where P/F(20-24) and P/F(25-29) are P/F ratios for age groups 20-24 and 25-29, respectively,

while W(20-24) and W(25-29) are number of women in age groups 20-24 and 25-29.

The adjusted age-specific and total fertility rates and estimated number of births using the P/F ratios are presented in Table 8.2. The adjusted TFR is 3.9, as compared to the TFR of 4.1 obtained directly. This is an indication of the fact that the fertility history data collected in the 2011 census are of very good quality, and hence there is no need to adjust the age-specific and total fertility rates obtained directly. Furthermore, the sequence of P/F ratios that increase with age also confirms a recent decline in fertility in the Marshall Islands. Therefore, the age-specific and total fertility rates obtained directly from the 2011 census will be used for the subsequent analysis of fertility.

Figure 8.1 shows the age pattern of fertility in 1999 and 2011. It is consistent in both the censuses, with peak fertility occurring in women in the age group 20–24, followed by a second peak in women aged 25–29. It is also evident from this figure that with the exception of age group 15–19, women in all age groups exhibited a considerable drop in fertility between 1999 and 2011. The decline in fertility was most pronounced among women in the age group 30–34, with fertility falling by 35% – from 238 to 154 per 1,000. Women in the age groups 20–24 and 25–29 also witnessed a decline in fertility, by over 20%.

<sup>&</sup>lt;sup>b/</sup> The adjusted Age-Specific Fertility Rate is calculated by multiplying the Age-Specific Fertility Rate for the conventional age groups by a correction factor K, which is derived by taking the weighted average of the P/F ratios for age groups 20–24 and 25–29. K is calculated by the formula:

<sup>&</sup>lt;sup>c/</sup> The adjusted number of births for each age group of women is calculated by multiplying the Adjusted Age-Specific Fertility Rate in column 6 by the number of women in the same age group in column 8.

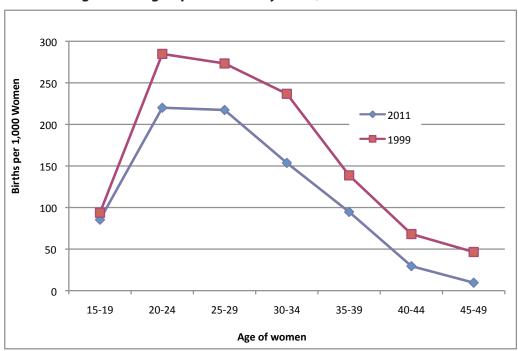


Figure 8.1: Age-Specific Fertility Rates, RMI: 1999 and 2011

It can be seen from Figure 8.2 that with the exception of age group 30-34, age-specific fertility rates are higher among rural women than urban women. The rural/urban difference in fertility is more pronounced in the age groups 25-29 and 35-39. It is also observed that the fertility of rural women peaks at ages 25-29, while that of urban women peaks at ages 20-24.

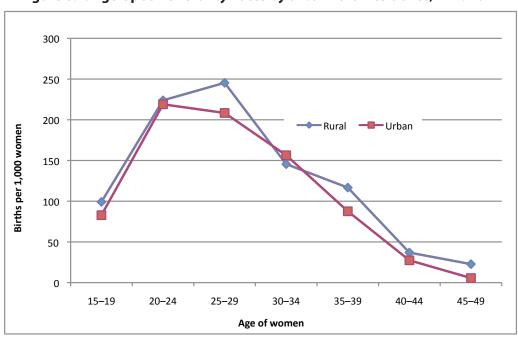


Figure 8.2: Age-Specific Fertility Rates by urban-rural residence, RMI: 2011

Table 8.3 presents the summary indicators of fertility for urban and rural areas and for the whole country. As stated earlier, these indicators are based on direct estimates of fertility. It is evident from this table that rural fertility is higher than urban fertility, with the exception of crude birth rate. Note, however, that crude birth rate is normally affected by the age–sex structure of the population and other characteristics. Hence, crude birth rate is less meaningful for making comparisons. The total fertility rate of rural women is 4.5 children per woman, as compared to 3.9 among urban women. The gross reproduction rate, which takes into account female births in the calculation of age-specific rates, is 2.1 among rural women and 1.8 among urban women. As the 2011 census of the Marshall Islands collected information on births by sex, the gross reproduction rate is calculated by using only female births. If the data on births are not available by sex, the gross reproduction rate can be obtained by multiplying the total fertility rate by the ratio of female births to total births, assuming the sex ratio at births of 1.06. The gross reproduction rate of 1.8 in 2011 means that a woman in the Marshall Islands will have, on an average, 1.8 daughters in her lifetime, assuming that she produces children according to the prevailing age-specific fertility rates in 2011 and she survives up to age 49. Table 8.3 also shows that the general fertility rate (GFR) in the country as a whole is 133 live births per 1,000 women aged 15–49, with a higher GFR in rural areas (147 live births per 1,000 women) than in urban areas (129 live births per 1,000 women).

Table 8.3: Total Fertility Rate, Gross Reproduction Rate, General Fertility Rate and Crude Birth Rate by urban/rural residence, RMI: 2011

Fertility indicators	Total	Urban	Rural
Total Fertility Rate (live births per woman)	4.05	3.93	4.45
Gross Reproduction Rate (female births per woman)	1.83	1.75	2.11
General Fertility Rate (live births per 1,000 women 15–49 years)	132.9	128.8	147.1
Crude Birth Rate (live births per 1,000 population)	32.1	32.9	30.0

## **Mean parity**

This section examines past fertility or the cumulative fertility history of women, which is measured by computing the mean children ever born<sup>2</sup> to women classified by five-year age groups. The mean children ever born – also known as mean parity pertaining to women approaching the end of reproductive age (say, 45–49) – provides an indication of completed fertility, as it represents the cumulative experience of a cohort of women who have passed through the series of fertility schedules (or passed through age specific fertility rates prevailing) in the past. However, this measure does not provide any indication of the reference period or year.

Figure 8.3 presents the mean parity by age of women in 1999 and 2011. It has been commonly observed in censuses conducted in developing countries that older women are likely to underreport the children they have given birth to. Children who were born a long time back and are no longer living with the women, and children who died during infancy, are most likely to be missed out during enumeration. However, the 1999 and 2011 censuses of the Marshall Islands reveal that the mean parity consistently increases with the advancement in

<sup>2</sup> The mean children ever born, or mean parity, is obtained by dividing the total number of children ever born to women in a specified age group by the total number of women in the same age group.

age from 15–19 to 45–49. This is an indication of the reliability of the number of children ever born reported by women in the 1999 and 2011 censuses. It is evident from this figure that the mean parity by age of women was consistently lower in 2011 than in 1999. The completed family size reported by women aged 45–49 was 5.0 in 2011, as compared to 6.1 in 1999.

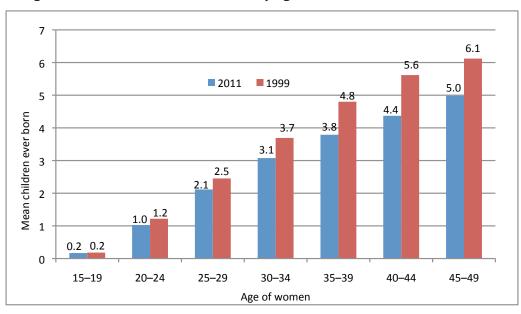


Figure 8.3: Mean children ever born by age of women, RMI: 1999 and 2011

It can be seen from Figure 8.4 that the mean parity of rural women is consistently higher than the mean parity of urban women in all the age groups. In 2011, the completed family size of women aged 45-49 was 5.3 in rural areas and 4.9 in urban areas.

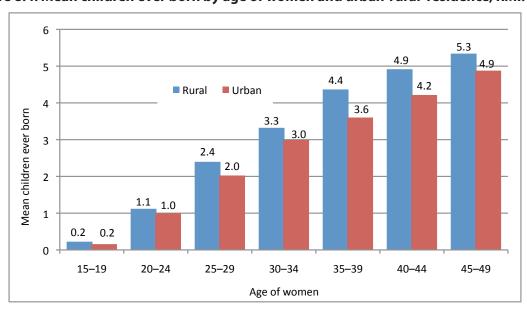


Figure 8.4: Mean children ever born by age of women and urban-rural residence, RMI: 2011

#### **Mortality**

The 2011 census of the Marshall Islands collected information on children ever born and children still living from women 12–54 years of age. These data were collected separately for male and female children. Although the census did not collect information on death of household population, data on children ever born and children still living are used to indirectly estimate life expectancy at birth, infant mortality rate and crude death rate for males and females separately. The 'West family' of the regional model life tables has been used for indirect estimation as it is assumed that the West family of the model life table best represents the age pattern of mortality in the Marshall Islands.

Table 8.4 presents the data required for the indirect estimation of infant mortality, while the steps for the estimation procedure are shown in Table 8.5. The proportions of children who have died by age group of women (column 7 of Table 8.4) are converted into probabilities of dying from birth to certain exact ages, denoted by q(x) in Table 8.5, by applying multipliers, denoted by k(i). The probability of surviving to exact age x, denoted by l(x) in Table 8.5, is a complement of q(x). The value of q(2), which is the probability of dying before reaching exact age two, is considered the most robust in selecting the model life tables that provide the best estimate of the mortality level of the Marshall Islands. The estimate of q(2), in turn, refers to approximately 2.4 years preceding the census-taking, hence providing a more recent estimate of mortality level than q(3) and q(5), as shown in Table 8.6. Values of q(3) and q(5) refer to 4.3 and 6.7 years prior to the census. On the other hand, although the estimate of q(1) refers to the most recent period (one year prior to the census), it is less reliable than q(2) as this (q(1)) is based on a much smaller number of children ever born and children still living reported by women aged 15–19. It has also been found that the risk of infant mortality is higher among women aged 15–19 than women aged 20–24. Hence, the estimate of infant mortality provided by using q(1) is higher than would be expected.

Table 8.4: Proportion of children still living and proportion of live born children who are now dead by age of women, RMI: 2011

Age group	Number of women	Children Ever Born (CEB)	Mean CEB	Children still living	Proportion of children still living	Proportion of live born children now dead
(1)	(2)	(3)	(4) a/	(5)	(6) b/	(7) <sup>c/</sup>
15–19	2,202	371	0.168	359	0.9677	0.0323
20–24	2,463	2,526	1.026	2,468	0.9770	0.0230
25–29	2,236	4,730	2.115	4,605	0.9736	0.0264
30–34	1,900	5,842	3.075	5,665	0.9697	0.0303
35–39	1,541	5,839	3.789	5,677	0.9723	0.0277
40–44	1,356	5,925	4.369	5,754	0.9711	0.0289
45–49	1,150	5,732	4.984	5,495	0.9587	0.0413

a/(4) = (3)/(2)

b/(6) = (5)/(3)

c/(7) = 1 - (6)

Table 8.5: Estimation of probabilities of dying and surviving based on proportion of live born children who are now dead by age of women, RMI: 2011

		Coefficients						
Age group	Index i	a(i)	b(i)	c(i)	k(i)	Age x	q(x)	l(x)
(1)	(2)	(3)	(4)	(5)	(6)	(7)	(8)	(9)
15–19	1	1.1415	-2.707	0.7663	1.0683	1	0.0346	0.9654
20–24	2	1.2563	-0.5381	-0.2637	1.0401	2	0.0239	0.9761
25–29	3	1.1851	0.0633	-0.4177	0.9930	3	0.0262	0.9738
30–34	4	1.172	0.2341	-0.4272	1.0033	5	0.0304	0.9696
35–39	5	1.1865	0.308	-0.4452	1.0213	10	0.0283	0.9717
40–44	6	1.1746	0.3314	-0.4537	1.0091	15	0.0291	0.9709
45–49	7	1.1639	0.319	-0.4435	1.0013	20	0.0414	0.9586
P(1)/P(2) =	0.164281							
P(2)/P(3) =	0.484819							

Note: Coefficients a(i), b(i) and c(i) are taken from Table 47, p. 77 of UN Manual X.

P(1), P(2) and P(3) refer to the mean CEB of age groups 15–19, 20–24 and 25–29, respectively.

Table 8.6: Estimated reference period of probabilities of dying, q(x), RMI: 2011

		_		Coefficients			
Age group	Age x	Parameter estimate	a(i)	b(i)	c(i)	t(x)	Corresponding year
(1)	(2)	(3)	(4)	(5)	(6)	(6)	(7)
15–19	1	q(1)	1.0970	5.5628	-1.9956	1.04	Mar 2010
20–24	2	q(2)	1.3062	5.5677	0.2962	2.36	Dec 2008
25–29	3	q(3)	1.5305	2.5528	4.8962	4.32	Dec 2006
30–34	5	q(5)	1.9991	-2.4261	10.4282	6.66	Aug 2004
35–39	10	q(10)	2.7632	-8.4065	16.1787	9.23	Jan 2002
40–44	15	q(15)	4.3468	-13.2436	20.1990	11.96	Apr 1999
45–49	20	q(20)	7.5242	-14.2013	20.0162	14.90	May 1996
P(1)/P(2)=0.164281							
P(2)/P(3)=0.4	484819						

Note: Coefficients a(i), b(i) and c(i) are taken from Table 48, p. 78 of UN Manual X.

P(1), P(2) and P(3) refer to the mean CEB of age groups 15–19, 20–24 and 25–29, respectively.

The notation t(x) refers to number of years preceding the census-taking.

Tables 8.4 and 8.5 provide the estimate of infant and child mortality for both sexes combined. However, as the data on children ever born and children still living by age of women from the 2011 census are available for males and females, infant and child mortality rates are estimated for males and females separately. Note that these estimates have been obtained by using the United Nations Software Package for Demographic Measurement: MORTPAK for Windows, version 4.1, United Nations Population Division.

Table 8.7 Estimates of life expectancy at birth, Infant Mortality Rate, Crude Death Rate and associated mortality level in the West model life tables by sex, RMI: 1999 and 2011

Mortality indicators/sex	2011a/	1999
Life expectancy at birth (years)		
Both sexes	71.8	67.5
Males	71.3	65.7
Females	72.5	69.4
Infant mortality rate (per 1,000 live births)		
Both sexes	22.0	37.0
Males	24.0	41.4
Females	20.0	32.4
Crude death rate (per 1,000 population)b/		
Both sexes	3.7	4.9
Males	4.0	
Females	3.3	
West mortality level		
Both sexes	22.54	20.81
Males	22.69	20.88
Females	22.32	20.74

Source: 1999 estimates are taken from the 1999 Census Report, Table 10.8, p. 55.

b/ The Crude Death Rate is usually calculated by using the mid-year population as denominator. However, to be consistent with the 1999 census, the 2011 crude death rates were derived by dividing the total deaths, based on life table Age-Specific Death Rates, by the total population enumerated in 2011.

Table 8.7 shows life expectancy at birth and infant mortality rate by sex in 1999 and 2011. It is evident from this table that life expectancy at birth in the Marshall Islands has increased from 67.5 years in 1999 to 71.8 years in 2011. Both males and females have witnessed a rise in life expectancy at birth, from 65.7 years to 71.3 years for males, and from 69.4 years to 72.5 years for females, during the intercensal period. There has also been a remarkable decline in the infant mortality rate, from 41.4 to 24 per 1,000 live births for males and from 32.4 to 20 per 1,000 live births for females, during the intercensal period. Crude death rates are also obtained by using the life table death rates (corresponding to the level of mortality shown in this table) applied to the age distribution of the population enumerated in the 2011 census. The crude death rate declined from 4.9 per 1,000 population in 1999 to 3.7 per 1,000 population in 2011, with a higher crude death rate for males than for females.

a/ Figures were derived using indirect technique based on data on CEB and children still living.

# CHAPTER 9 HOUSEHOLDS AND HOUSING UNITS

#### **Buildings**

The 2011 census of the Marshall Islands counted a total of 9,111 buildings with living quarters, of which 7,742 (85%) were occupied and 1,369 (15%) were vacant. Almost all the occupied households (7,738) were enumerated in the census, with two refusals and two unable to complete interviews. Of the enumerated households, 52.9% were located in Majuro and 17.7% were in Kwajalein. Single houses constituted 81.8% of all buildings, while multi-unit residential houses accounted for 14.3%.

Figure 9.1 shows the year buildings were constructed in the country. Three out of 10 buildings were constructed during the past 11 years, whereas about a quarter of the buildings were constructed in the 1990s. While 19% were built in the 1980s, some 30% were built in the 1970s or earlier. Regarding the condition of the buildings, the 2011 census revealed that over half (53.8%) of all buildings were either in perfect condition or needed only minor repairs. However, a large number of buildings (42.7%) needed major repairs.

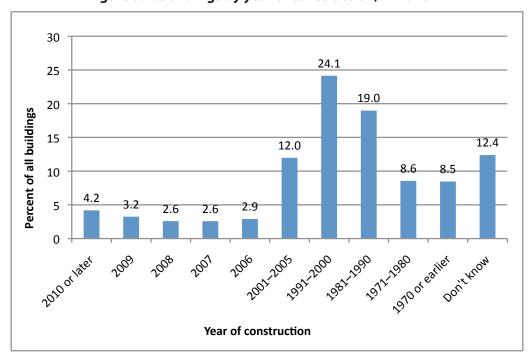


Figure 9.1: Buildings by year of construction, RMI: 2011

#### Household size

Figure 9.2 presents the distribution of households by household size. Although the percentage of households with large household size declined during the 1999–2011 intercensal period, large household size continues to prevail in the Marshall Islands. The percentage of large family households, with seven persons or more per household, decreased from 54.1% in 1999 to 43% in 2011. By contrast, small family households, with fewer than four persons per household, increased significantly, from 14.8% in 1999 to 22.4% in 2011. Medium family households, with 4–6 persons per household, increased modestly from 31.1% to 34.6% during the same period.

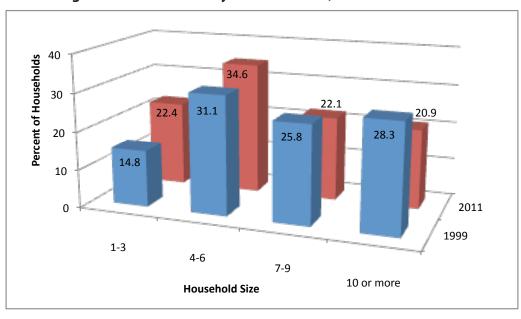


Figure 9.2: Households by household size, RMI: 1999 and 2011

It can be seen from Table 9.1 and Figure 9.3 that the average size of households varies to a large extent by atoll/island. The average household size in the Marshall Islands has declined from 7.8 persons per household in 1999 to 6.8 persons per household in 2011. Almost all atolls/islands witnessed a significant decline in average household size between the 1999 and 2011 censuses, with the exception of Ujae, where it went up from 6.6 to 7.0 (Table 9.1). The 2011 census showed that average household size is the largest in Kwajalein and Lib, with more than eight persons per household. By contrast, Jabat and Wotho have the smallest household size: fewer than five persons per household. Besides Kwajalein and Lib, large household size, with close to seven persons or more per household, prevails in Arno, Lae, Majuro and Ujae. The remaining atolls/islands have average household size, ranging from 5.2 to 6.4 persons per household (Figure 9.3).

Table 9.1: Average household size by atoll/island, RMI: 1999 and 2011

	Average household size		
Atoll/island	1999 census	2011 census	
Marshall Islands	7.8	6.8	
Ailinglaplap	8.3	6.0	
Ailuk	5.8	5.4	
Arno	8.5	6.9	
Aur	6.2	5.3	
Ebon	7.4	5.2	
Enewetak	7.8	6.3	
Jabat	6.3	4.4	
Jaluit	7.2	6.2	
Kili	8.0	6.2	
Kwajalein	9.0	8.3	
Lae	10.1	7.2	
Lib	9.8	8.6	
Likiep	6.4	5.4	
Majuro	7.6	6.7	
Maloelap	6.2	5.5	
Mejit	6.9	6.1	
Mili	7.6	5.2	
Namdrik	6.5	5.2	
Namu	7.1	6.0	
Ujae	6.6	7.0	
Utirik	6.7	6.3	
Wotho	8.1	4.4	
Wotje	8.0 6.4		

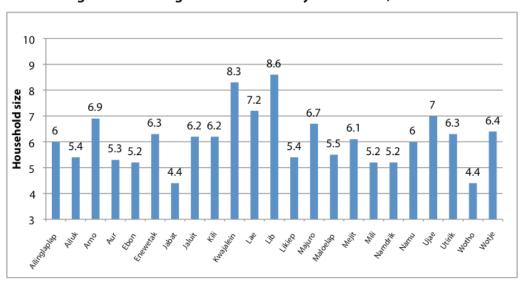


Figure 9.3: Average household size by atoll/island, RMI: 2011

#### Materials of roofs and outer walls

The 2011 census shows that some 93% of occupied housing units have roofs made of either galvanized iron or aluminum. Materials used for construction of roofs, however, vary greatly by atoll/island. While 100% of the occupied housing units in Kili and Mejit have roofs made of either galvanized iron or aluminum, only 45% of occupied housing units in Enewetak and 69% in Namu have roofs made of these materials (Figure 9.4). However, over 80% of occupied housing units in all other atolls/islands have roofs made of either galvanized iron or aluminum.

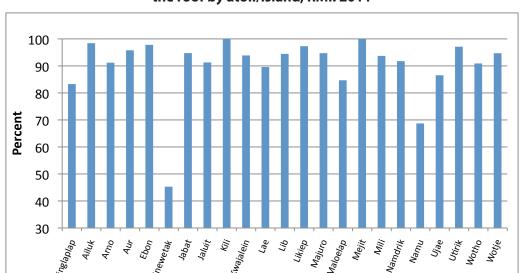


Figure 9.4: Occupied housing units using galvanized/aluminium/tin for construction materials of the roof by atoll/island, RMI: 2011

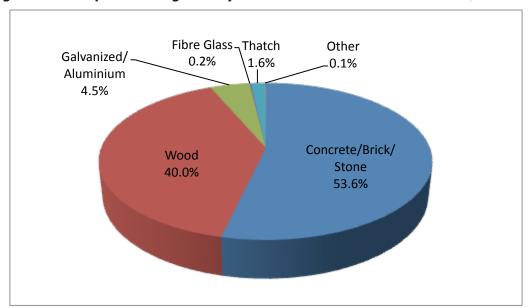


Figure 9.5: Occupied housing units by construction material of outer walls, RMI: 2011

It can be seen from Figure 9.5 that over half (53.6%) of occupied housing units in the Marshall Islands have outer walls made of concrete, brick or stone, while 40% are made of wood. Fewer numbers of housing units have outer walls made of less durable materials, such as thatch (1.6%) or fiberglass (0.2%). Galvanized iron or aluminum is used by 4.5% of housing units. Concrete, brick or stone are more commonly used in Majuro (67.5%), while wood is more commonly used in Kwajalein (55.9%).

#### Floor areas of housing units

The median floor area of occupied housing units in the Marshall Islands is 399 square feet, which means that half of the occupied housing units in the country have floor areas of 399 square feet or less (Table 9.2). Urban areas are, in general, bigger (439 square feet) than rural areas (339 square feet). The median floor area in Kwajalein is 599 square feet; in Majuro it is 399 square feet.

Table 9.2: Floor area of occupied housing units by urban/rural residence, RMI: 2011

Floor area in	Marshall Islands	Urban			Demal
square feet		Total	Majuro	Kwajalein	Rural
Total	7,738	5,463	4,092	1,371	2,275
Less than 100	1,512	996	871	125	516
100–299	1,496	980	797	183	516
300-499	1,631	1,098	799	299	533
500-999	1,876	1,422	968	454	454
1,000-1,999	863	655	467	188	208
2,000-4,999	275	233	138	95	42
5,000 or greater	85	79	52	27	6
Median	399	439	399	599	339

#### **Tenure status of housing units**

Figure 9.6 presents the tenure status of housing units of occupied households. A majority of households (78%) own the housing units they occupy. About 10% of households occupy housing units rent-free with the consent of the owners. While 7.5% rent or lease their housing units, 4.9% own, amortize or mortgage. All households in Aur, Lae, Ujae and Wotho, and 99% of households in Namu, own the housing units they occupy. By contrast, only 38.9% of households in Lib are owners of the housing units they occupy. In Kwajalein 77.9% and in Majuro 71.4% of households own the housing units they occupy. On the other hand, a large number of households in Lib (61.6%) and Utirik (37.7%) occupy housing units rent-free with the consent of the owners.

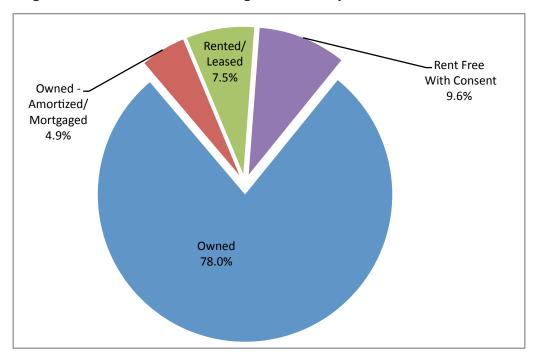


Figure 9.6: Tenure status of housing units of occupied households, RMI: 2011

#### Acquisition of housing units and sources of financing

The 2011 census recorded a total of 6,123 households who own the housing units they occupy, referred to as owner-households. Over three-fifths (61.9%) of owner-households reported that they purchased or constructed their housing units using their own resources. A little over three out of 10 owner-households (31.2%) purchased or constructed their housing units by taking housing loans from various financial institutions: Marshall Islands Development Bank (10.6%), USDA Rural Economic (11.2%), Bank of Marshall Islands (6.9%) or Bank of Guam (2.5%). Other financing sources were used by the remaining 6.9% of owner-households to purchase or construct their housing units.

#### **Fuel for lighting**

Electricity is the main source of lighting used in the country, followed by solar energy. Figure 9.7 shows that a little over two out of three households (67.1%) use electricity for lighting, whereas 22.9% use solar energy. A small number of households (3.7%) use kerosene for lighting and 6.3% use other sources, such as batteries, candles, or their own generator. Note that the 1999 census reported kerosene as the most common source of fuel for lighting.

Sources of lighting used in the country vary to a large extent by atoll/island. While all households in Kili use electricity for lighting, it is not at all used in Ailinglaplap, Ailuk, Ebon, Jabat, Lae, Lib, Likiep, Mejit, Namdrik, Namu, Ujae and Wotho. Solar energy is the major source of fuel for lighting in many atolls/islands, namely Ailinglaplap, Arno, Aur, Ebon, Lib, Likiep, Mejit, Mili, Namdrik, Namu, Ujae, Utirik and Wotho. Electricity is the major source of fuel for lighting in Kwajalein and Majuro: 91.6% of households in the former and 88.7% in the latter use electricity for lighting. Solar energy is used by 5.3% of households in Kwajalein, while 2.9% of households in Majuro use kerosene for lighting.

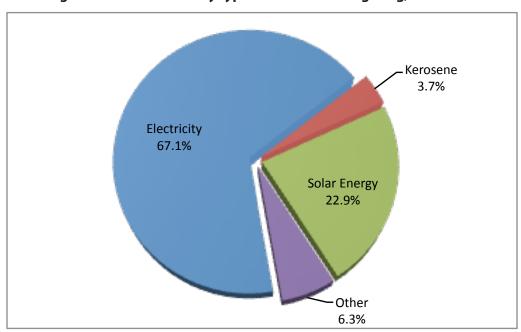


Figure 9.7: Households by type of fuel used for lighting, RMI: 2011

## **Fuel for cooking**

Other 0.2%

Wood Coconut 33.9%

Gas 39.1%

Solar Energy 0.3%

Kerosene 6.2%

Figure 9.8: Households by type of fuel used for cooking, RMI: 2011

Gas is the most commonly used fuel for cooking in the country. It is used by almost two-fifths of households, while coconut wood is used by 33.9%. Electricity is used for cooking by one out of five households, whereas 6.2% use kerosene and 0.3% use solar energy (Figure 9.8). All households in Kili, three out of 10 households in Kwajalein and about a quarter of households in Majuro use electricity for cooking, while gas is used by over half of households in Kwajalein and 56% of households in Majuro. In all other atolls/islands, most households use coconut wood for cooking.

## Main source of drinking water

The main source of drinking water in the country is rainwater catchments and tanks, which are used by almost four-fifths of households. There are 3.1% of households who use public piped water inside the dwelling, which comes from a public or community water system, and 5.5% use piped water from a public water system but fetched from outside the dwelling. Bottled water is used by 10.3% of all households, and well water by 0.6% (Figure 9.9).

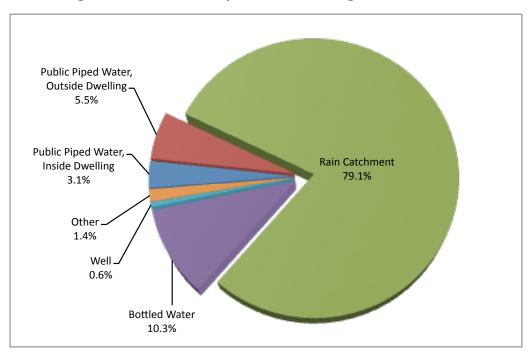


Figure 9.9: Households by source of drinking water, RMI: 2011

Except in Kwajalein, rainwater catchments and tanks are the most widely used source of drinking water in all atolls/islands. One-third of households in Kwajalein obtain drinking water from piped water either inside the dwelling (7.4%) or outside the dwelling (26.1%). Bottled water is used by 8.8% of households in Kwajalein and 16.4% of households in Majuro.

## Types of toilet facility

Figure 9.10 shows that almost three-fourths of all households in the country use a sanitary-type toilet facility, with a flush toilet connected to a central sewerage system (42.2%) or a flush toilet to their own septic tank (31.8%). A water-sealed toilet without flush is used by 10.3% of households and a pit latrine by 6.2%. However, 7.4% of households use another toilet facility and 2.1% have no toilet facility. All households in Kili and over two-thirds of households in Ailuk (68.3%), Aur (67.4%), Mejit (73.7%), Namdrik (79.4%), Ujae (86.5%), Wotho (72.7%) and Wotje (81.8%) have sanitary-type toilet facilities. Sanitary-type toilet facilities are most common in Majuro and Kwajalein: 96.4% of households in the former and 94.2% of households in the latter have such toilet facilities. On the other hand, a majority of households use a pit latrine, which is not a sanitary-type facility, in Arno (44.4%), Enewetak (43.4%), Lae (52.1%) and Likiep (41.9%).

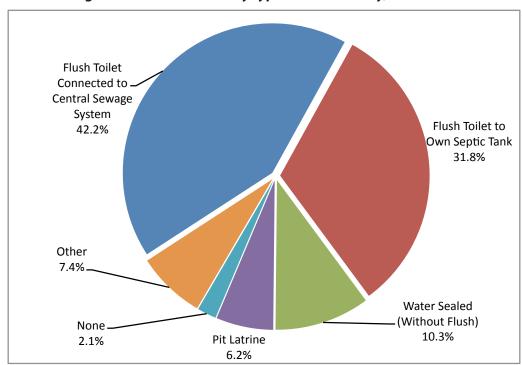


Figure 9.10: Households by type of toilet facility, RMI: 2011

## Manner of garbage disposal

Over half (53.2%) of households in the country dispose of their garbage using a garbage truck provided by the government, while 6.4% of households use their own truck (Figure 9.11). Other means of garbage disposal include burning (22.5%), dumping in a pit (13.4%) and composting (4.1%).

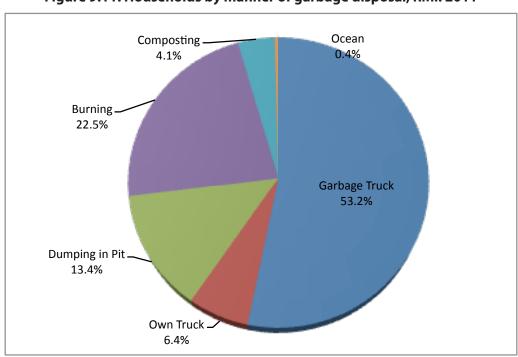


Figure 9.11: Households by manner of garbage disposal, RMI: 2011

A garbage truck provided by the government is the main means of garbage disposal for 79.8% of households in Kwajalein and 70.7% of households in Majuro. In Kili, 96.6% of households dispose of their garbage using a garbage truck provided by the government, while almost all households (98.6%) in Utirik use their own truck. Note that burning of waste is a common manner of garbage disposal in several atolls/islands. All the households in Lib dispose of their garbage by burning, and a large percentage of households in Aur (97.9%), Enewetak (87.7%), Lae (89.6%), Mejit (86%), Ujae (96.2%) and Wotho (81.8%) use this manner for garbage disposal.

### Presence of household conveniences

The most popular household appliance is a TV/VCR/DVD, which is owned by over 60% of households in the country. Other popular household appliances are telephones/cell phones (57.9%), gas stoves (57.4%), refrigerators (51.7%) and radios (49.9%). Air conditioning is owned by 34.5% of households and an electric stove by 24.9%. Some 23% of households have a computer, either with internet (10.7%) or without (12%). A microwave oven is present in 17% of households, while 16.5% of households have a car or truck. A motorized or non-motorized boat is owned by 16.3% of households.

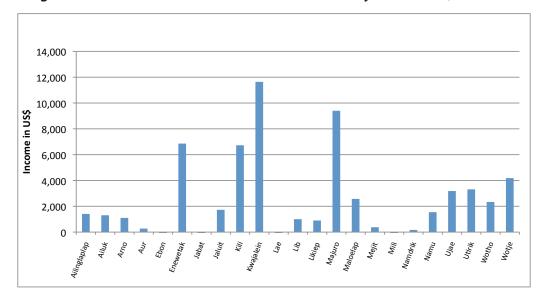
The most economically well-off households are in Kili, where over 80% possess a refrigerator, air conditioning, an electric stove and a TV/VCR/DVD. Also, over three-fourths of households in Kili have a telephone/cell phone and 55.1% have a radio. Over three-fifths of households in Kwajalein and Majuro own a TV/VCR/DVD, refrigerator, telephone/cell phone and gas stove. While over half of households in Kwajalein and 45.4% of households in Majuro own air conditioning, about a third of households in Kwajalein and Majuro have an electric stove.

Two-thirds of households in Mili have a radio, while two-thirds of households in Likiep own both a radio and a TV/VCR/DVD. Likewise, in Utirik 78.3% of households have a refrigerator and 69.6% have a gas stove. A motorized or non-motorized boat is present in over half of households in Ailinglaplap, Ailuk, Ebon, Jabat, Mejit, Namdrik and Utirik.

### **Household income**

The 2011 census revealed that the median annual household income in the Marshall Islands is 6,476 US dollars, down from the 6,840 US dollars reported in the 1999 census. The median annual household income varies widely by atoll/island. In Ebon, Jabat, Lae and Mili it is almost nil, and Aur, Likiep, Mejit and Namdrik reported a median annual household income of less than 1,000 US dollars. Kwajalein reported the highest median annual household income (11,640 US dollars), followed by Majuro (9,400 US dollars). Two other atolls/ islands with a median annual household income higher than the national figure are Enewetak (6,857 US dollars) and Kili (6,727 US dollars).





# **APPENDICES**

## **Appendix A**

## List of forms used in the 2011 CPH

- 1 Control Listing CPH Form 1
- 2 Household Questionnaire CPH Form 2
- 3 Household Continuation Form CPH Form 2a
- 4 Institutional Questionnaire CPH Form 3
- 5 Appointment Slip CPH Form 4
- 6 Transmittal/Receipt Form CPH Form 5
- 7 Notice of Enumeration Sticker CPH Form 6
- 8 Census Area Supervisor Consolidated Report (By Atoll/EA)
- 9 List of Appointed Census Area Supervisors and Enumerators
- 10 Master List of Atoll/Island/Islets and Enumeration Areas
- 11 Census Area Supervisor Booklet
- 12 Record of Missing Questionnaires
- 13 Enumerator's Questionnaire Transmittal Record
- 14 Folio Cover for CPH Forms 2 and 3
- 15 Folio Cover for CPH Form 1
- 1 Listing Sheet for Mapping and Listing Operations
- 2 Mapper's Summary Report
- 3 Enumeration Area Delineation Report

# **Appendix B1**

# **Control listing form**

		ı	_	1																					
			Office Use Only	Keying Completed	Date		/ /	/ /					/ /	/ /	/ /		/ /	/ /	/ /	/ /	/ /	/ /	/ /	/ /	/ /
			Office U	Coding Completed	Date	_/_/	///	/_/_	_/_/	_/_/_	_/_/	_/_/_	///	/_/_	/ /	_/_/_	///	/_/_	/_/_	/_/_	/_/_	///	/ /	/_/_	/ /
umber	er of ages	ified below onally in		Supervisor Initials																					
Serial Number	Number of Completed Pages	CERTIFICATION : I hereby certify that the listing of households specified below was completed and the data set forth was obtained by me personally in accordance with the instructions.	Date	] Z																					
		ie listing of ho th was obtain the instructio		ıts																					
		eby certify that the listing of house I the data set forth was obtained I accordance with the instructions.	Signed by Enumerator	Comments																					
KEPUBLIC OF THE IMAKSHALL ISLANDS Economic Policy Planning and Statistics Office	ET ON	ION : I hereby ipleted and th acc	Enumerator		Females																				
MARSHALL ning and St	2011 Census CENSUS OF POPULATION AND HOUSING CONTROL LISTING SHEET	CERTIFICAT was com	Signed by	Household Count	Males																				
BLIC OF THE Policy Plan	2011 CENSUS OF AND H CONTROL I			Hous	Total																				
REPU Economic				Date of Interview																					
				Date 2nd Visit																					
				Date 1st Visit																					
				Ξö	_																				
		Geographic Identification Atoll/Island		Household Name																					
1		br		HH'ld No.																					
CPH Form 1		Atoll/Islan FA Nimbe		Dwg Id																					

									/_/_
								_/_/	///
									_/_/
									_/_/
									_/_/
									_/_/
									_/_/
									///
									///
									///
									_/_/
									_/_/
									_/_/
									_/_/
									///
								_/_/	///
								///	/ /
								///	/_/_
								_/_/	///
								_/_/	/_/_
									_/_/
									/_/_
									_/_/
									///
									///
								/_/	/_/_
									/_/_
Tota	Totals for this page	Institutions	Households	Total	Males	Females			
Running	Running total all pages								

	<del></del> 1		-				-	_	_										_	_	_						_
ပိ	Date		///	_/_/	///		/ /	/ /	///	_/_/	_/_/	_/_/	/ /	/ /	/ /	///	_/_/	/ /	_/_/	/ /	///	_/_/	_/_/	///	/ /	/ /	
Coding Completed	Date	/_/_	///	_/_/	_/_/	_/_/	///	///	///	_/_/	_/_/	_/_/	_/_/	///	///	///	_/_/	///	///	///	///	///	_/_/	_/_/	///	/_/_	/ /
Supervisor Initials				•						•										·							
Date to Supervisor																											
Comments																											
ınt	Females																										
Household Count	Males																										
Ног	Total																										
Date of Interview																											
ind t																											
Date 1st Date 2 Visit Visi																											
ь р	-																										
Household Name																											
HH'ld No.																											
Dwg Id HH'Id No.																											

		1				,		,		,	,			,		,	, .				,			,			<del></del>
Keying Completed				_/_/	///	_/_/	_/_/	_/_/	_/_/		_/_/	_/_/	_/_/	_/_/	_/_/	_/_/	///	///	_/_/	_/_/	_/_/	/ /	_/_/		///		///
Coding Completed	Date		_/_/	_/_/	///	/ /	_/_/	/ /	_/_/	///	/ /	///	_/_/	/ /	/ /	/ /	/ /	/ /	/ /	/ /	/ /	///	_/_/	///	/ /	_/_/	/ /
Supervisor Initials																											
Date to Supervisor																											
Comments																											
ınt	Females																										
Date of Household Count nterview	Males																										
Я	Total																										
Date of Interview																											
Date 1st Date 2nd Visit Visit																											
Date 1st Visit																											
Ξþ	-																										
Dwg Id HH'ld Household Name No.																											
HH'ld No.																											
Dwg Id																											

i <del></del>																												
Keying Completed	Date	_/_/	///	///	///	///	_/_/_	///	///	_/_/	///	_/_/_	///	_/_/_	///	_/_/	_/_/	///	_/_/	///	///	_/_/_	_/_/	_/_/	///	///	_/_/	_/_/
Coding Completed	Date	///	///	///	///	///	_/_/_	///	///	///	///	_/_/_	///	_/_/_	///	///	///	///	///	///	///	///	///	///	///	///	///	_/_/
Supervisor Initials																												
Date to Supervisor																												
Comments																												
unt	Females																											
Household Count	Males																											
Ho	Total																											
Date of Interview																												
Date 1st Date 2nd Visit Visit																												
ΞÞ	-																											
Household Name																												
HH'ld No.																												
Dwg Id HH'Id No.																												

1	
1	
Total Article   Market   Mar	
Total Males   Femilia   Fe	
Total Males Femiles	
Total Males   Femiles	
Total Males   Females	
Total	
Total	
Total   Males   Females	
Total   Males   Females	
Total Males Females	
Total   Males   Females	
Total   Males   Females	
Total Males Females	
Total   Males   Females	
Total   Males   Females	
Total Males Females	
Total Males Females	
Total Males Females	
Total Males Females	
Total Males Females	
Total Males Females	
Total Males Females	
Total Males Females	
<u>Total</u> Males	
	Totals for this page
	Running total all pages

## Appendix B2 Census questionnaire – CPH Form 2 - Housing and persons 01-10



## Republic of the Marshall Islands 2011 CENSUS OF POPULATION & HOUSING



AUTHORITY AND CONFIDENTIALITY:
This census is being conducted by the RMI Economic Policy, Planning and Statistics Office, (EPPSO) as authorized under the Statistical Act of 1986. All information will be held strictly confidential.

Visit Number	1st Visit	2nd Visit	3rd Visit	H. Enumerator's Name:	A. Atoll:
Time-Interview started					B. Zone/Island/Village:
Time-Interview ended				I. Respondent's Name:	C. Dwelling # (from map):
Result of Visit					D. Household #
Result of Visit:	<b>.</b>			J. Contact Details:	E. GPS Waypoint #:
1. Complete 3. Not 2. Partial 4. Vac	At Home cant	5. Refusal			
CERTIFICATION: I he instructions.	reby certify	that the da	ta set forth	n were obtained/reviewed by me pers	sonally and in accordance with the
Signature of Surveyor	Date C	ompleted	_	Signature of Supervisor	Date Reviewed
	sually lives commates, forces.  Itemporarily check the stay here and Forces where most commended for the most comm	here such as oster children, away on a l. while attendin no live here. on April 3 <sup>rd</sup> 20 ow the college of the week wilse. o were staying each person	s family me roomers, bo business t g college.  111. b level. nile working here last we usually residents	even if  Persons who are away in ar a nursing home.  College students who live so Persons in the Armed Force Persons who stay somewhe Newborn babies born after the ek.	mewhere else.  n institution such as a prison, mental hospital, or omewhere else while attending college. so who live somewhere else. ere else most of the week while working.
	e initial for ea			(1 = Males; 2 = Females) of person.	AME
01.	OI IMMIL			SEX FIRST & LAST N	ANIE SEX
<b>.</b>				00.	
02.	_			07.	
03.				08.	
04.				09.	
05.				10.	
		Total P	E <i>RSONS</i> i	in this household = [ ][	]
		Total M	ALES in t	this household = [ ][	]
CPH FORM 2		Total F	EMALES	in this household = [ ][	] FORM # OF

## HOUSING/AGRICULTURE QUESTIONS

H01 - H04: OBSERVATIONAL QUESTIONS	H10. What is the main source of drinking water for this
H01. In what type of dwelling is this household located? Kain em rõt in?	household? Kom ej ebbõk dren in idaak jen ia?  1. Public piped water inside dwelling
1. Single House	2. Public piped water outside dwelling
2. Multi-unit residential(2+units)	3. Rainwater collection/catchments
3. Commercial/Industrial/agricultural building	4. Public standpipe/water pipe
4. Other type of housing unit (boat, trailer etc.)	5. Covered/Protected Well
H02. What is the roof of this dwelling mainly constructed of? Borwaj in imwiin ej kõmman jen ta?  1. Galvanized/Aluminum Tin 4. Fiber glass	Contact State
2. Concrete 5. Thatch 3. Wood	household activities apart from drinking water? Kom ej ebbők dren in kőmman jerbal ko jet jen ia?
6. Other, please specify	Public piped water inside dwelling     Public piped water outside dwelling
H03. What is the main material used to construct the outer/outside walls of this dwelling? Itulikin mwiin ej ekkaal kin ta?  1. Concrete/Brick/Stone  4. Fiber glass  2. Wood  5. Thatch	<ul> <li>3. Rainwater collection/catchments</li> <li>4. Public standpipe/water pipe</li> <li>5. Well</li> <li>6. Other, please specify</li></ul>
3. Galvanized/aluminum 6. Other:	H12. What is the tenure of this household?  1. Owned - free and clear
	2. Owned - being amortized/mortgaged
H04. What is state of repair of this dwelling? Ewi jekjek in mwiin?	3. Rented/Leased 4. Rent-free with consent of owner  → GO TO H15
Needs no improvement or minor repairs     Needs major repairs	
3. Dilapidated/condemned	H13. How did you acquire this housing unit? Ewi wawein am kar bők mwiin?
4. Under renovation/being repaired	1. Purchased
5. Under construction	2. Constructed by owner/occupants with
6. Other, please specify	the help of friends and relatives
H05. When was this dwelling constructed? Ñaat	3. Constructed by owner/occupants without
eo mwiin ear ekkaal?	the help of friends and relatives
<b>01.</b> 2010 or later <b>07.</b> 1991 - 2000	Constructed by hired/skilled workers     Constructed by an organized contractor
<b>02.</b> 2009 <b>08.</b> 1981 - 1990	6 Inherited
<b>03.</b> 2008 <b>09.</b> 1971 - 1980	7. Other - lottery, gift →GO TO H15
<b>04.</b> 2007 <b>10.</b> 1970 or earlier <b>95.</b> 2006 <b>98.</b> Don't Know	
<b>06.</b> 2001 - 2005	H14. Did you obtain any of the following sources of financing in
	the construction/purchase of this housing unit? Kwar ke bõk jãan in jibañ ñan ekkaal/wiaik mwiin jen jikin kein ilal?
H06. What is the estimated square footage of the floor area of	A. Own Resources 1 Yes 2 No
this household? Emaroñ jete floor area eo an mwin?	B. MIDB 1 Yes 2 No
1. Less than 100 5. 1000 - 1999 2. 100 - 299 6. 2000 - 4999	
3. 300 - 499 7. 5000 or greater	C. USDA Rural Development 1 Yes 2 No
4. 500 - 999	D. Bank of Marshall Islands 1 Yes 2 No
	E. Bank of Guam 1 Yes 2 No
H07. What is the main source of lighting used in this	F. Other, specify 1 Yes 2 No
household? Kom ej ka-meram ak ka-bből mwin kin ta?	
01. Electricity (metered) 05. Solar Energy	H15. What is the main type of toilet facility used by this
<ul><li>02. Electricity (own generator)</li><li>03. Electricity (neighbor's)</li><li>06. Coconut Oil</li><li>07. Battery</li></ul>	H15. What is the main type of toilet facility used by this household? Kain imon bwidrej rot kom ej kojerbale?
04. Kerosene 08. Candles	Flush toilet connected to central sewage system
on religione	2. Flush toilet to own septic tank
09. Other, please specify	Water-sealed (without flush)     Pit Latrine
H08. What is your average monthly spending on electricity? Jete ri-mwin rej jolok ñon jarom ilo juon alloñ?	5. Other
\$,	H16. How does this household mainly dispose of its garbage waste? Kom ej jokbej kobej ko ami ñon ia?
	Commercial/local government waste collection
H09. What is the main source of energy used for cooking in	Own vehicle (central waste disposal site)     Own pit/Burying (no burning/no seawall)
this household? Ta eo ekkã ami kõjerbal ñon kamat?  1. Electricity  4. Solar Energy	4. Burning
2. Gas 5. Wood, coconut husks/shells	5. Composting 6. Other:
3. Kerosene	
<b>6.</b> Other, please specify	

### HOUSING/AGRICULTURE QUESTIONS

H17. Does this household have any of the following household equipments or conveniences in good working order? Ewi wõt ian men kein ewõr mwin im emmõn aer jerbal? Enter relevant code for all

A. Radio/Radio Cassette	1 Yes 2 No
B. Television/VCR/DVD	1 Yes 2 No
C. Refrigerator/Freezer	1 Yes 2 No
D. Telephone/Cell Phone	1 Yes 2 No
E. Air Conditioning Unit	1 Yes 2 No
F. Electric Stove	1 Yes 2 No
G. Gas Stove	1 Yes 2 No
H. Microwave Oven	1 Yes 2 No
I. Smoke Oven (Atiti in Moña)	1 Yes 2 No
J. Home-made Oven	1 Yes 2 No
K. Car/Truck/Van	1 Yes 2 No
L. Motorcycle	1 Yes 2 No
M. Bicycle	1 Yes 2 No
N. Rear-carts, push/pull carts	1 Yes 2 No
O. Motorized boat	1 Yes 2 No
P. Non-motorized boat/canoe	1 Yes 2 No
Q. Two-way radio	1 Yes 2 No
R. Computer with internet access	1 Yes 2 No
S. Computer - no internet access	1 Yes 2 No
1	

H18. What is the total income from remittances from abroad
and domestic of this household for the past 12 months?
Emaroñ tarin jete jãan ear dreloñ tok mwiin jen ro nukum im
mõttam ilikin im loan majõl in iumin allõn ko 12 ko rej jemlok

\$ 	 	,	 	

### **AGRICULTURE SECTION**

A1. Does anyone in this household do any of the following to earn income? Ewőr ke ian ri-mwin rej jerbal rőt kein ilal ñon kőmman jãān ak wia kaki? Enter relevant code

A. Growing Crops?	1 Yes 2 No
B. Raise livestocks?	1 Yes 2 No
C. Copra making?	1 Yes 2 No
D. Making handicrafts?	1 Yes 2 No
E. Fishing?	1 Yes 2 No
F. Other:	

A2 What are the 3 main fishing methods household engages in? Kain eñod rõt ko jilu ekka an ri-mwin kõmani? Answer only if A1-E Fishing = 1, else skip to A3. Start with the mostly used fishing method.

Α.	
В.	
C.	

A3. What is a rough estimate of total income (less expenses) from home production activities of this household for the past 12 months? Iumin allon ko jonoul ruo rej jemlok lok, ewor tarin jete profit (elkin am köllaik wonen kein jerbal ko am) ri-mwin rar loe jen jerbal ko imweo (e.g. handicrafts, fishing)?

\$	,		

A4. Does anyone in this household do any of the following for home consumption? Ewőr ke ri-mwin rej kõmmani jerbal kein ilal ñon kõmman mõña? Enter relevant code.

A. Growing Crops?	1 Yes 2 No
B. Raise livestocks?	1 Yes 2 No
C. Fishing?	1 Yes 2 No
D. Other:	

A5. What are the 3 main fishing methods household engages in for home consumption? Kain eñod rôt ko jilu ekkā an ri-mwin kõmani ñon kõmman mõña? Answer only if A4-C. Fishing = 1, else skip to A6. Start with the mostly used fishing method.

Α.	
В.	
C.	

A6. Do you own any food trees? Ewőr ke kőtkam kein ikkan?

I. Yes	2. No ( <del>→</del> GO	TO A7
--------	-------------------------	-------

If yes, how many of each of the following types of fruit trees do you have? Elañe aet, jete ian kein ikkan kein ewör kötkam? Check all that apply and write in the number of each of the trees. Enter "00" if none.

Banana	Breadfruit			
Lime	Coconut			
Papaya	Pandanus			
Other, specify:				

A7. Do you grow any of the following crops? Ewőr ke kőtkam moña kein?

1 = Yes; 2 = No

Cucumber		Cabbage	
Green leafy vegetables		Long Bean	
Pumpkin		Squash	
Sweet Corn		Tomato	
Taro		Potato	
Other, specify:			

A8. How many of the following livestock are you raising? Jete uan menin mour kein kom ej taap ilo mwiin?

Chickens	Pigs		
Other:			

Person 1	POPULATION	QUESTIONS	Person 1
First name:		P10. Where was born? la eo a	
P1. Person #1 01. Head 09. Father/Mother 02. Spouse/partner 10. Brother/Sister 03. Natural Child 11. Father-in-Law/ 04. Adopted Child Mother-in-Law obs. Grandchild 12. Brother-in-Law / 06. Nephew/niece Sister-in-Law/ 07. Stepson/Stepdaughter 08. Son-in-Law/ Daughter-in-Law 14. Other, Non-Relative	0 1	1. RMI 2. Other Control Atoll/Country:  ISG#1: PERSONS 1 YEARS  P11. Where did live 1 year ago jokwe ie 1 iio emotlok?  Atoll/Country:	(→GO TO ISG#1)  OF AGE AND OVER  PEtan bukon eo ak ia eo ear
P2. Where did sleep on the night of Sunday, 3 <sup>rd</sup>		,	, , , , , , , , , , , , , , , , , , , ,
ear kiki ie boñin Sunday, 3 <sup>rd</sup> April 2011?  1. Same Household 2. Other household within the same Atoll/Island 3. Different Atoll/Island 4. Foreign Country		FOR PERSONS 3 OR 4 YE	ARS OF AGE, →GO TO P13 erstanding a simple sentence in any
State where slept at on Sunday, 3 <sup>rd</sup> April 2011: Likit ia ear kiki ie bonin Sunday, 3 <sup>rd</sup> April 2011:		llo jabrewõt kain kajin? 1. Yes 2. No (→GO T	
Atoll/Country:	_=	In what language? Ilo Kajin rõt?	. $\square$
P3. Is male or female? Emmaan ke kõrā?  1. Male 2. Female  P4. What is date of birth and age? Ear lõtak ñaa less than 1 year old, record code '000' for age)	t im jete an iio? (If	English? 1. Yes 2. N Other: Other:	-
	Age	education or training? ej be burokram in bukõt jelalokjen ak i	
P5. What is's marital status?  1. Never Married  2. Legally Married  3. Common-law/live-in		1. Yes 2. No (→GO T  P14. What grade or level or traini burokram in bukõt jelalokjen ak k	ng is enrolled? Kain jikuul ak
P6. What is's religious affiliation? Kabuñ ta eo a child, record the religion of the parents)  O1. United Church of Christ O2. Roman Catholic O3. Assembly of God O4. Jehovah's Witnesses O9. None O5. Reformed Congregational Church 98. Refused	r's	2. Kindergarten 3. Elementary 4. Secondary  9 Other:	6. Undergraduate Years 7. Graduate Years or Professional School 8. Vocational Training (formal/informal)
P7. What country is a citizen of? Armij in ia in?         01. Marshall Islands       08. China, P         02. FSM       09. Japan         03. Palau       10. Philippin         04. Kiribati       11. Other As         05. Tuvalu       12. USA         06. Other Pacific Islands       13. Other:         07. Taiwan, ROC       98. Don't Kr	nes sia	<b>02.</b> 2 <sup>nd</sup> Grade <b>06.</b>	
P8. Does have difficulty in: Ewőr ke an abañ il Insert appropriate code:  1. No difficulty at all 2. Some difficulties 3. A lot of difficultie 4. Cannot do at all	o an:	04. 4 <sup>th</sup> Grade 08. Secondary School 09. 9 <sup>th</sup> Grade 11.	8 <sup>th</sup> Grade 11 <sup>th</sup> Grade 12 <sup>th</sup> Grade, HS Diploma, GED
a. Seeing, even wearing glasses     b. Hearing, even with the use of hearing aid		<ol> <li>Some College</li> <li>Associate College - Occup</li> </ol>	pational Program
c. Walking, climbing steps or use of arms		15. Associate College - Acade 16. Bachelor's Degree (BA, A	emic Program
d. Remembering or concentrating		<ul><li>17. Master's Degree (MA, MS,</li><li>18. Professional School Degree</li></ul>	Med, MSW, MBA) ee (MD, DDS, LLB, JD)
P9. What main language does speak at home? K köjerbale imweo? (For small children, record the lamother or caregiver.)		19. Doctorate Degree (PhD, EISG#3: PERSONS 5 YEARS	OF AGE AND OLDER
<ol> <li>Marshallese</li> <li>English</li> <li>Other</li> </ol>		P16. Where did live 5 years ago jokwe ie 5 iio emotlok?	? Etan bukon eo ak ia eo ear
State Language: Language:		Atoll/Country:	(→GO TO ISG#4)

ISG#4: PERSONS 15 YEARS OF AGE AND OLDER	P27. Why did not look for work in the past seven days? Ebajet ke ear jab kapok an jerbal ilo raan ko jilijilimjuon rej jemlok lok? 01. Still in School 06. Waiting for rehire/job
P17. Does regularly (one or more a day)? Ekkã ke an (juon ak elloñ lok jen juon kattôn ilo juon raan)? (Read options below and enter relevant code.)	02. Believe no job available 03. Awaiting results of previous job application  07. Retired/Disabled 08. Housekeeping
A. Smoke cigarettes or tobacco 1 Yes 2 No (includes pipes & cigars)?	04. Temporary illness10. Other:05. Bad weather
B. Chew tobacco (includes 1 Yes 2 No cophenagen and other snuff)?	P28. Did earn income from any of the following sources in the past 12 months? ear ke jerbal im elolo jään ak jeramõn jen men kein
C. Chew Betel nut (includes nut 1 Yes 2 No with tobacco)?	ilal iumin allōñ ko joñoul ruo rej jemlok? (Do not include remittances from abroad and domestic sources or income from home productions - see H18 & A3).
P18. Has ever been a regular (one or more a day)? enañin ke kar (juon ak előñ jen juon kattőn ilo juon raan)? <i>(Read options</i>	1. Yes 2. No A. Wages & Salaries
below and enter relevant code.) Ask only where response to questions P17 $(a,b,c) = 2$ .	B. Net receipts from businesses/profession
A. Cigarettes or tobacco smoker 1 Yes 2 No (includes pipes & cigars)?	C. Commissions, tips, bonuses, allowances
B. Tobacco chewer (includes 1 Yes 2 No cophenagen and other snuff)?	D. Interests, dividends, net rental, royalty, income from estates
C. Betel nut chewer (includes nut 1 Yes 2 No with tobacco)?	E. Social Security, retirement, survivor and disability pensions
P19. Did have any work in the past 7 days, either full-time or part- time? Ear wõr ke an jerbal ak business ilo raan ko jilijimjuon rej	F. Other
jemlok lok? (Include work for cash pay, payment in kind, unpaid work in a family business and home production activities).  1. Yes (→GO TO P21)  2. No	P29. What was the total income for in the past 12 months from the above sources? Jete oran aolep jãan ak jeramon ko ear loe ilo 12 allon ko rej jemlok?
P20. Did have a job or business that he/she did not work in the past seven days? Ear wor ke an jerbal ak business im ear jab jerbal ie ilo raan ko jilijilimjuon rej jemlok?  1. Yes  2. No (→GO TO P25)	ISG#5: FEMALES 15-54 YEARS OF AGE
P21. What type of work/activity does usually do? Kain jerbal rõt eo ekkä an kõmmane:  1. Work for pay - Employee (Private)  2. Work for pay - Employee (Government)  3. Self employed without any employee as defined in "4"  4. Employer in any family owned and operated farm/business (with one or more regular paid employees)  5. Volunteer work	F1. Has ever given birth, even if child died later? enañin ke kar wôr nejin (bar bwini ajiri eo/ro emőj an/aer jako )?  1 Yes 2 No (→GO TO NEXT PERSON)  F2. How many children were born alive to? Jete nejin ajiri?  F3. How many of these children, by sex, are: Jete uwaan ajiri rein im rej: (Read out the options and record information in the
<ul> <li>6. Unpaid work in a family business</li> <li>7. Producing goods (farm, fishing, handicrafts, etc.) mainly for sale</li> <li>8. Producing goods (farm, fishing etc.) mainly for own consumption</li> </ul>	corresponding box) Males Females Living
P22. How many hours did work in the past 7 days? Jete awa eo ear jerbal iumin raan ko jilijimjuon rej jemlok?	a.) In the household —— —— —— b.) Somewhere else in RMI —— —— ——
a.) At paid job or business (Codes 1 to 6 above)	c.) Overseas
b.) At home production activities (Codes 7 & 8)	
P23. What was's activity/occupation during the past seven days? E.g. Coconut farmer, fisherman, filing clerk, handicraft maker, nurse. Jerbal rõt eo an iumin raan ko jilijilimjuon rej jemlok? Einwõt ri- kawainini ke, ri-eñod ke, filing clerk ke, ri-amimono ke, nurse ke?	Total  F4. What is the date of birth of's last child born alive? Raan im iio
Please specify	in lõtak an ajiri eo ediktata nejin (including a child that may have died later. If less than 1 year old, enter code '000' for age.)
P24. What kind of business/industry did work in the past seven days? E.g. Coconut farming, fishing, handicrafts manufacturing, restaurant, office. Kain business ak jikin jerbal rõt eo ear jerbal ie lumin raan ko 7 rej jemlok lok?	M M D D Y Y Y Y Age
Please specify(→GO TO P28)	F5. What is the sex of the last child born alive? Maan ke kõrā diktata eo?  1. Male 2. Female
P25. Was available for work in the past seven days? ear ke bojak ak maroñ in jerbal ilo raan ko jilijilimjuon rej jemlok  1. Yes 2. No (→GO TO P28)	F6. Is this child still alive? Ej mour wôt ke diktata eo?  1. Yes 2. No
P.26. Did look for work in the past seven days? ear ke kapok an jerbal ilo raan ko jilijilimjuon rej jemlok lok?  1. Yes (→GO TO P28)  2. No	Are there more people living here? If yes, continue with Person 2.

Person 2	POPULATION QU	ESTIONS	Person 2
First name:		0. Where was born? la eo RMI 2. Other C	
P1. Person #2 02. Spouse/partner 03. Natural Child 04. Adopted Child 05. Grandchild 09. Father/Mother 10. Brother/Sister 11. Father-in-Law/ Mother-in-Law	At	oll/Country:	
<ul> <li>06. Nephew/niece</li> <li>07. Stepson/Stepdaughter</li> <li>08. Son-in-Law/</li> <li>Daughter-in-Law</li> <li>13. Other Relatives</li> <li>14. Other, Non-Relatives</li> </ul>	jol	1. Where did live 1 year ag kwe ie 1 iio emotlok?	o? Etan bukon eo ak ia eo ear
P2. Where did sleep on the night of Sunday, 3 <sup>rd</sup> A ear kiki ie boñin Sunday, 3 <sup>rd</sup> April 2011?  1. Same Household 2. Other household within the same Atoll/Island 3. Different Atoll/Island 4. Foreign Country	pril 2011? la eo	FOR PERSONS 3 OR 4 YE	OF AGE AND OVER  EARS OF AGE, →GO TO P13
State where slept at on Sunday, 3 <sup>rd</sup> April 2011: Likit ia ear kiki ie bonin Sunday, 3 <sup>rd</sup> April 2011: Atoll/Country:	laı	nguage? emaroñ ke read, jej jabrewôt kain kajin? 1. Yes 2. No (→GO	je im melele juon sentence
P3. Is male or female? Emmaan ke kõrä?  1. Male 2. Female	En	what language? Ilo Kajin rõt? glish? 1. Yes 2. 1	
P4. What is date of birth and age? Ear lotak ñaat less than 1 year old, record code '000' for age)  M M D D Y Y Y Y	Age	her:	
P5. What is's marital status?  1. Never Married	P1 bu 1? (For a young 1. 2. 3. 4.	ucation or training? ej be rokram in bukõt jelalokjen ak Yes 2. No (→GO	ning is enrolled? Kain jikuul ak kaminene rõt eo ei bed ie?
P7. What country is a citizen of? Armij in ia in?  11. Marshall Islands 08. China, PR 09. Japan 03. Palau 10. Philippine 04. Kiribati 11. Other Asi 05. Tuvalu 12. USA 06. Other Pacific Islands 13. Other:  07. Taiwan, ROC 98. Don't Knc PR. Does have difficulty in: Ewör ke an abañ ilc Insert appropriate code: 1. No difficulty at all 2. Some difficulties 3. A lot of difficulties 4. Cannot do at all a. Seeing, even wearing glasses b. Hearing, even with the use of hearing aid c. Walking, climbing steps or use of arms d. Remembering or concentrating	C co	02. 2 <sup>nd</sup> Grade 06. 03. 3 <sup>rd</sup> Grade 07. 04. 4 <sup>th</sup> Grade 08. condary School 09. 9 <sup>th</sup> Grade 11.	eliktata ear kadredreklok?  5th Grade 6th Grade 7th Grade 8th Grade 11th Grade 12th Grade, HS Diploma, GED
P9. What main language does speak at home? Ka kõjerbale imweo? (For small children, record the lar mother or caregiver.)	iguage of the	<ul><li>17. Master's Degree (MA, MS</li><li>18. Professional School Degr</li><li>19. Doctorate Degree (PhD,</li></ul>	is, Med, MSW, MBA) ree (MD, DDS, LLB, JD) EdD)
<ol> <li>Marshallese</li> <li>English</li> <li>Other</li> </ol> 1 or 2, →GO TO P10 2. English	L		o? Etan bukon eo ak ia eo ear
State Language: Language:		oll/Country:	( <b>→</b> GO TO ISG#4)

P17. Does regularly (one or more a day)? Ekkã ke an (juon ak elloñ lok jen juon kattõn ilo juon raan)? (Read options below and enter relevant code.)	P27. Why did not look for work in the past seven days? Ebajet ke ear jab kapok an jerbal ilo raan ko jilijilimjuon rej jemlok lok?  01. Still in School  06. Waiting for rehire/job
A. Smoke cigarettes or tobacco 1 Yes 2 No	02. Believe no job available 07. Retired/Disabled 03. Awaiting results of 08. Housekeeping
(includes pipes & cigars)?  B. Chew tobacco (includes 1 Yes 2 No	previous job application
cophenagen and other snuff)?	04. Temporary illness       10. Other:         05. Bad weather
C. Chew Betel nut (includes nut 1 Yes 2 No with tobacco)?	P28. Did earn income from any of the following sources in the past 12 months? ear ke jerbal im elolo jāān ak jeramon jen men kein
P18. Has ever been a regular (one or more a day)? enañin ke kar (juon ak előñ jen juon kattőn ilo juon raan)? (Read options below and enter relevant code.) Ask only where response to	ilal iumin allõñ ko joñoul ruo rej jemlok? (Do not include remittances from abroad and domestic sources or income from home productions - see H18 & A3).
questions P17 (a,b,c) = 2.	1. Yes 2. No A. Wages & Salaries
A. Cigarettes or tobacco smoker 1 Yes 2 No (includes pipes & cigars)?	
B. Tobacco chewer (includes 1 Yes 2 No	B. Net receipts from businesses/profession
cophenagen and other snuff)?  C. Betel nut chewer (includes nut 1 Yes 2 No	C. Commissions, tips, bonuses, allowances
with tobacco)?	D. Interests, dividends, net rental, royalty, income from estates
P19. Did have any work in the past 7 days, either full-time or part- time? Ear wor ke an jerbal ak business ilo raan ko jilijimjuon rej	E. Social Security, retirement, survivor and disability pensions
jemlok lok? (Include work for cash pay, payment in kind, unpaid work in a family business and home production activities).	F. Other
1. Yes (→GO TO P21) 2. No	P29. What was the total income for in the past 12 months from the
P20. Did have a job or business that he/she did not work in the past seven days? Ear wor ke an jerbal ak business im ear jab jerbal ie ilo raan ko jilijilimjuon rej jemlok?  1. Yes  2. No (→GO TO P25)	above sources? Jete oran aolep jãăn ak jeramôn ko ear loe ilo 12 allôn ko rej jemlok?
P21. What type of work/activity does usually do? Kain jerbal rőt eo	ISG#5: FEMALES 15-54 YEARS OF AGE
ekkã an kõmmane:	ISONO. I EMPLES IS SA LEARS OF AGE
<ol> <li>Work for pay - Employee (Private)</li> <li>Work for pay - Employee (Government)</li> </ol>	F1. Has ever given birth, even if child died later? enañin ke kar wõr nejin (bar bwini ajiri eo/ro emõj an/aer jako )?
3. Self employed without any employee as defined in "4"	1 Yes 2 No (→GO TO NEXT PERSON)
<ol> <li>Employer in any family owned and operated farm/business (with one or more regular paid employees)</li> </ol>	F2. How many children were born alive to? Jete nejin
<ul><li>5. Volunteer work</li><li>6. Unpaid work in a family business</li></ul>	ajiri?
7. Producing goods (farm, fishing, handicrafts, etc.) mainly for sale 8. Producing goods (farm, fishing etc.) mainly for own consumption	F3. How many of these children, by sex, are: Jete uwaan ajiri rein im rej: (Read out the options and record information in the
P22. How many hours did work in the past 7 days? Jete awa eo ear jerbal iumin raan ko jilijimjuon rej jemlok?	corresponding box) Males Females
a.) At paid job or business (Codes 1 to 6 above)	a.) In the household
b.) At home production activities (Codes 7 & 8)	b.) Somewhere else in RMI
P23. What was's activity/occupation during the past seven days? E.g. Coconut farmer, fisherman, filing clerk, handicraft maker, nurse.	c.) Overseas
Jerbal röt eo an iumin raan ko jilijilimjuon rej jemlok? Einwôt ri- kawainini ke, ri-eñod ke, filing clerk ke, ri-amimono ke, nurse ke?	
Please specify	F4. What is the date of birth of's last child born alive? Raan im iio
P24. What kind of business/industry did work in the past seven days? E.g. Coconut farming, fishing, handicrafts manufacturing, restaurant, office. Kain business ak jikin jerbal rõt eo ear jerbal ie	in lötak an ajiri eo ediktata nejin (including a child that may have died later. If less than 1 year old, enter code '000' for age.)
lumin raan ko 7 rej jemlok lok?	M M D D Y Y Y Y Age
Please specify(→GO TO P28)	
( <del>7</del> 00 10 P20)	F5. What is the sex of the last child born alive? Maan ke kõrã
P25. Was available for work in the past seven days? ear ke bojak ak maroñ in jerbal ilo raan ko jilijilimjuon rej jemlok 1. Yes 2. No (→GO TO P28)	diktata eo?  1. Male 2. Female
ear ke bojak ak maroñ in jerbal ilo raan ko jilijilimjuon rej jemlok  1. Yes  2. No (→GO TO P28)  P26. Did look for work in the past seven days?	diktata eo?
ear ke bojak ak maroñ in jerbal ilo raan ko jilijilimjuon rej jemlok 1. Yes 2. No (→GO TO P28)	diktata eo?  1. Male 2. Female  F6. Is this child still alive? Ej mour wôt ke diktata eo?

Person 3	POPULATION (	QUESTIONS	Person 3
First name:		P10. Where was born? la	eo ar lőtak? ther Countries
P1. Person #3 02. Spouse/partner 03. Natural Child 04. Adopted Child 10. Brother/Sister 11. Father-in-Law/		Atoll/Country:	(→GO TO ISG#1)  YEARS OF AGE AND OVER
05. Grandchild Mother-in-Law 06. Nephew/niece 12. Brother-in-Law/ 07. Stepson/Stepdaughter 08. Son-in-Law/ Daughter-in-Law 13. Other Relatives 14. Other, Non-Relative	ac .	P11. Where did, live 1 ye jokwe ie 1 iio emotlok?	ear ago? Etan bukon eo ak ia eo ear
P2. Where did sleep on the night of Sunday, 3 <sup>rd</sup> A		Atoll/Country:	(→GO TO ISG#2)
ear kiki ie boñin Sunday, 3 <sup>rd</sup> April 2011?  1. Same Household  2. Other household within the same Atoll/Island  3. Different Atoll/Island		FOR PERSONS 3 OR	EARS OF AGE AND OVER  4 YEARS OF AGE, →GO TO P13
4. Foreign Country  State where slept at on Sunday, 3 <sup>rd</sup> April 2011: Likit ia ear kiki ie bonin Sunday, 3 <sup>rd</sup> April 2011:		P12. Can read, write wit	h understanding a simple sentence in any ad, jeje im melele juon sentence
Atoll/Country:		1. Yes 2. No (•	·
P3. Is male or female? Emmaan ke kõrã? 1. Male 2. Female		In what language? Ilo Kajin English?  1. Yes	1 1
P4. What is date of birth and age? Ear lõtak ñaat less than 1 year old, record code '000' for age)		Other:	
	Age	P13. Is currently enrolled	I in a school or pursuing any other form of ej bed ke ilo jikuul ak ilo jabrewõt kain
P5. What is's marital status?  1. Never Married  2. Legally Married  3. Common-law/live-in		burokram in bukõt jelalokje 1. Yes 2. No (• P14. What grade or level or	en ak ilo burokram in kaminene ko? →GO TO P15)  training is enrolled? Kain jikuul ak
P6. What is's religious affiliation? Kabuñ ta eo ar child, record the religion of the parents)  10. United Church of Christ  10. Roman Catholic  10. Assembly of God  10. Jehovah's Witnesses  10. Other:  10. Other:  11. Other:  12. Refused	, , ,	burokram in buköt jelalokji 1. Preschool/Nursery 2. Kindergarten 3. Elementary 4. Secondary	(Academic/Occupational)  6. Undergraduate Years  7. Graduate Years or Professional School  8. Vocational Training (formal/informal)
P7. What country is a citizen of? Armij in ia in? O1. Marshall Islands O2. FSM O9. Japan O3. Palau O4. Kiribati O5. Tuvalu O6. Other Pacific Islands O7. Taiwan ROC O7. Taiwan ROC O1. Marshall in in? O8. China, PR O9. Japan	es a	completed? Class ak grade 30. Never been to sch 31. Preschool/Nursery 32. Kindergarten Primary School 01. 1st Grade	
P8. Does have difficulty in: Ewőr ke an abañ ilo		<b>03.</b> 3 <sup>rd</sup> Grade <b>04.</b> 4 <sup>th</sup> Grade	<b>07.</b> 7 <sup>th</sup> Grade <b>08.</b> 8 <sup>th</sup> Grade
Insert appropriate code: 1. No difficulty at all 2. Some difficulties 4. Cannot do at all		Secondary School 09. 9 <sup>th</sup> Grade 10. 10 <sup>th</sup> Grade	11. 11 <sup>th</sup> Grade 12. 12 <sup>th</sup> Grade, HS Diploma, GED
<ul><li>a. Seeing, even wearing glasses</li><li>b. Hearing, even with the use of hearing aid</li></ul>		Post-Secondary Education 13. Some College	Occupational Program
c. Walking, climbing steps or use of arms		<ul><li>14. Associate College</li><li>15. Associate College</li></ul>	Academic Program
d. Remembering or concentrating  P9. What main language does speak at home? Ka köjerbale imweo? (For small children, record the language)			NA, MS, Med, MSW, MBA) I Degree (MD, DDS, LLB, JD)
mother or caregiver.)		ISG#3: PERSONS 5 Y	'EARS OF AGE AND OLDER
<ol> <li>Marshallese</li> <li>English</li> <li>Other</li> </ol>		P16. Where did live 5 yes jokwe ie 5 iio emotlok?	ars ago? Etan bukon eo ak ia eo ear
State Language: Language:		Atoll/Country:	(→GO TO ISG#4)

ISG#4: PERSONS 15 YEARS OF AGE AND OLDER	P27. Why did not look for work in the past seven days? Ebajet ke ear jab kapok an jerbal ilo raan ko jilijilimjuon rej jemlok lok? 01. Still in School 06. Waiting for rehire/iob
P17. Does regularly (one or more a day)? Ekkã ke an (juon ak elloñ lok jen juon kattõn ilo juon raan)? (Read options below and enter	02. Believe no job available       07. Retired/Disabled         03. Awaiting results of       08. Housekeeping
A. Smoke cigarettes or tobacco 1 Yes 2 No (includes pipes & cigars)?	previous job application <b>04.</b> Temporary illness <b>10.</b> Other: <b>05.</b> Bad weather
B. Chew tobacco (includes 1 Yes 2 No cophenagen and other snuff)?	P28. Did earn income from any of the following sources in the past
C. Chew Betel nut (includes nut 1 Yes 2 No with tobacco)?	12 months? ear ke jerbal im elolo jään ak jeramõn jen men kein ilal iumin allõñ ko joñoul ruo rej jemlok? (Do not include remittances from abroad and domestic sources or income from home productions - see H18 & A3).
P18. Has ever been a regular (one or more a day)? enañin ke kar (juon ak előñ jen juon kattón ilo juon raan)? (Read options below and enter relevant code.) Ask only where response to	1. Yes 2. No A. Wages & Salaries
questions P17 $(a,b,c) = 2$ .	B. Net receipts from businesses/profession
A. Cigarettes or tobacco smoker 1 Yes 2 No (includes pipes & cigars)?	C. Commissions, tips, bonuses, allowances
B. Tobacco chewer (includes 1 Yes 2 No cophenagen and other snuff)?	D. Interests, dividends, net rental, royalty, income from estates
C. Betel nut chewer (includes nut 1 Yes 2 No with tobacco)?	E. Social Security, retirement, survivor and disability pensions
P19. Did have any work in the past 7 days, either full-time or part- time? Ear wõr ke an jerbal ak business ilo raan ko jilijimjuon rej	F. Other
jemlok lok? (Include work for cash pay, payment in kind, unpaid work in a family business and home production activities).  1. Yes (→GO TO P21)  2. No  P20. Did have a job or business that he/she did not work in the past	P29. What was the total income for in the past 12 months from the above sources? Jete oran aolep jãăn ak jeramõn ko ear loe ilo 12 allõn ko rej jemlok?
raan ko jilijilimjuon rej jemlok?  1. Yes  2. No (→GO TO P25)	ISG#5: FEMALES 15-54 YEARS OF AGE
P21. What type of work/activity does usually do? Kain jerbal rôt eo ekkā an kōmmane:  1. Work for pay - Employee (Private) 2. Work for pay - Employee (Government) 3. Self employed without any employee as defined in "4" 4. Employer in any family owned and operated farm/business (with one or more regular paid employees) 5. Volunteer work	F1. Has ever given birth, even if child died later? enañin ke kar wôr nejin (bar bwini ajiri eo/ro emőj an/aer jako )?  1 Yes 2 No (→GO TO NEXT PERSON)  F2. How many children were born alive to? Jete nejin ajiri?  F3. How many of these children, by sex, are: Jete uwaan ajiri rein in sair (Para tire in the stiert ext.)
<ul> <li>6. Unpaid work in a family business</li> <li>7. Producing goods (farm, fishing, handicrafts, etc.) mainly for sale</li> <li>8. Producing goods (farm, fishing etc.) mainly for own consumption</li> </ul>	im rej: (Read out the options and record information in the corresponding box)  Males Females  Living
P22. How many hours did work in the past 7 days? Jete awa eo ear jerbal iumin raan ko jilijimjuon rej jemlok?	a.) In the household
a.) At paid job or business (Codes 1 to 6 above)	c.) Overseas
b.) At home production activities (Codes 7 & 8)	
P23. What was's activity/occupation during the past seven days? E.g. Coconut farmer, fisherman, filing clerk, handicraft maker, nurse. Jerbal rõt eo an iumin raan ko jilijilimjuon rej jemlok? Einwõt ri- kawainini ke, ri-eñod ke, filing clerk ke, ri-amimono ke, nurse ke?	Total  F4. What is the date of birth of's last child born alive? Raan im iio
Please specify	in lõtak an ajiri eo ediktata nejin (including a child that may have died later. If less than 1 year old, enter code '000' for age.)
P24. What kind of business/industry did work in the past seven days? E.g. Coconut farming, fishing, handicrafts manufacturing, restaurant, office. Kain business ak jikin jerbal rõt eo ear jerbal ie lumin raan ko 7 rej jemlok lok?	M M D D Y Y Y Y Age
Please specify(→GO TO P28)	F5. What is the sex of the last child born alive? Maan ke kõrā diktata eo?  1. Male 2. Female
P25. Was available for work in the past seven days? ear ke bojak ak maroñ in jerbal ilo raan ko jilijilimjuon rej jemlok 1. Yes 2. No (→GO TO P28)	F6. Is this child still alive? Ej mour wốt ke diktata eo?  1. Yes 2. No
P26. Did look for work in the past seven days? ear ke kapok an jerbal ilo raan ko jilijilimjuon rej jemlok lok?  1. Yes (→GO TO P28)  2. No	Are there more people living here? If yes, continue with Person 2.

Person 4	POPULATION	QUESTIONS Person 4
First name:		P10. Where was born? la eo ar lõtak? 1. RMI 2. Other Countries
P1. Person #4 02. Spouse/partner 03. Natural Child 10. Brother/Sister 11. Enthery in Jawy		Atoll/Country: (→GO TO ISG#1)
O4. Adopted Child O5. Grandchild O6. Nephew/niece O7. Stepson/Stepdaughter Sister-in-Law/ Sister-in-Law/ Sister-in-Law/		P11. Where did live 1 year ago? Etan bukon eo ak ia eo ear
08. Son-in-Law/ 13. Other Relatives Daughter-in-Law 14. Other, Non-Relative	s	jokwe ie 1 iio emotlok?  Atoll/Country: (→GO TO ISG#2)
P2. Where did sleep on the night of Sunday, 3 <sup>rd</sup> A ear kiki ie boñin Sunday, 3 <sup>rd</sup> April 2011?  1. Same Household 2. Other household within the same Atoll/Island 3. Different Atoll/Island 4. Foreign Country	pril 2011? la eo	ISG#2: PERSONS 3 YEARS OF AGE AND OVER  FOR PERSONS 3 OR 4 YEARS OF AGE, →GO TO P13  P12. Can read, write with understanding a simple sentence in any
State where slept at on Sunday, 3 <sup>rd</sup> April 2011; Likit ia ear kiki ie bonin Sunday, 3 <sup>rd</sup> April 2011;		language? emaroñ ke read, jeje im melele juon sentence llo jabrewőt kain kajin?  1. Yes 2. No (→GO TO P13)
Atoll/Country:		In what language? Ilo Kajin rõt?
P3. Is male or female? Emmaan ke kõrã?  1. Male 2. Female		English? 1. Yes 2. No
P4. What is date of birth and age? Ear lotak ñaat less than 1 year old, record code '000' for age) MM DD YY YY	im jete an iio? ( f Age	Other:
P5. What is's marital status?		P13. Is currently enrolled in a school or pursuing any other form c education or training? ej bed ke ilo jikuul ak ilo jabrewőt kai burokram in bukőt jelalokjen ak ilo burokram in kaminene ko?
<ol> <li>Never Married</li> <li>Legally Married</li> <li>Common-law/live-in</li> <li>Divorced/Separated</li> <li>Widowed</li> </ol>		1. Yes 2. No (→GO TO P15)  P14. What grade or level or training is enrolled? Kain jikuul ak
P6. What is's religious affiliation? Kabuñ ta eo an child, record the religion of the parents) 01. United Church of Christ 02. Roman Catholic 03. Assembly of God 04. Jehovah's Witnesses 05. Reformed Congregational Church 98. Refused		burokram in buköt jelalokjen ak kaminene röt eo ej bed ie?  1. Preschool/Nursery  2. Kindergarten  3. Elementary  4. Secondary  5. Associate College (Academic/Occupational)  6. Undergraduate Years  7. Graduate Years or Professional School  8. Vocational Training (formal/informal)  9 Other:
P7. What country is a citizen of? Armij in ia in? 01. Marshall Islands 08. China, PR 02. FSM 09. Japan		P15. What level of educational attainment has successfully completed? Class ak grade ta eo eliktata ear kadredreklok?  30. Never been to school
03. Palau10. Philippine04. Kiribati11. Other Asia		31. Preschool/Nursery 32. Kindergarten
05. Tuvalu 12. USA 06. Other Pacific Islands 13. Other:		Primary School  01. 1st Grade  05. 5th Grade
07. Taiwan, ROC         98. Don't Kno	W	<b>02.</b> 2 <sup>nd</sup> Grade <b>06.</b> 6 <sup>th</sup> Grade
P8. Does have difficulty in: Ewőr ke an abañ ilo	an:	<b>03.</b> 3 <sup>rd</sup> Grade <b>07.</b> 7 <sup>th</sup> Grade <b>04.</b> 4 <sup>th</sup> Grade <b>08.</b> 8 <sup>th</sup> Grade
<ul><li>Insert appropriate code:</li><li>1. No difficulty at all</li><li>3. A lot of difficulties</li></ul>		Secondary School  09. 9 <sup>th</sup> Grade  11. 11 <sup>th</sup> Grade
2. Some difficulties 4. Cannot do at all		<b>10.</b> 10 <sup>th</sup> Grade <b>12.</b> 12 <sup>th</sup> Grade, HS Diploma, GED
a. Seeing, even wearing glasses	<u></u>	Post-Secondary Education 13. Some College
<ul><li>b. Hearing, even with the use of hearing aid</li><li>c. Walking, climbing steps or use of arms</li></ul>	<del></del>	<ol> <li>Associate College - Occupational Program</li> <li>Associate College - Academic Program</li> </ol>
d. Remembering or concentrating		16. Bachelor's Degree (BA, AB, BS)
P9. What main language does speak at home? Kaj kõjerbale imweo? (For small children, record the lan mother or caregiver.)		<ul> <li>17. Master's Degree (MA, MS, Med, MSW, MBA)</li> <li>18. Professional School Degree (MD, DDS, LLB, JD)</li> <li>19. Doctorate Degree (PhD, EdD)</li> </ul>
<ol> <li>Marshallese</li> <li>English</li> <li>1 or 2, →GO TO P10</li> </ol>		ISG#3: PERSONS 5 YEARS OF AGE AND OLDER
3. Other State Language:		P16. Where did live 5 years ago? Etan bukon eo ak ia eo ear jokwe ie 5 iio emotlok?
Language:		Atoll/Country: (→GO TO ISG#4)

ISG#4: PERSONS 15 YEARS OF AGE AND OLDER	P27. Why did not look for work in the past seven days? Ebajet ke ear jab kapok an jerbal ilo raan ko jilijilimjuon rej jemlok lok?
P17. Does regularly (one or more a day)? Ekkã ke an (juon ak	01. Still in School 02. Believe no job available 03. Waiting for rehire/job 04. Retired/Disabled
elloñ lok jen juon katton ilo juon raan)? (Read options below and enter	03. Awaiting results of 08. Housekeeping
Relevant code.)  A. Smoke cigarettes or tobacco 1 Yes 2 No	previous job application <b>04.</b> Temporary illness <b>10.</b> Other:
(includes pipes & cigars)?	05. Bad weather
B. Chew tobacco (includes 1 Yes 2 No cophenagen and other snuff)?	P28. Did earn income from any of the following sources in the past
C. Chew Betel nut (includes nut 1 Yes 2 No with tobacco)?	12 months? ear ke jerbal im elolo jãān ak jeramõn jen men kein ilal iumin allõñ ko joñoul ruo rej jemlok? (Do not include remittances from abroad and domestic sources or income from home productions -
	see H18 & A3).
P18. Has ever been a regular (one or more a day)? enañin ke kar (juon ak előñ jen juon kattőn ilo juon raan)? (Read options	1. Yes 2. No A. Wages & Salaries
below and enter relevant code.) Ask only where response to	, and the second
questions P17 $(a,b,c) = 2$ .	B. Net receipts from businesses/profession
A. Cigarettes or tobacco smoker 1 Yes 2 No (includes pipes & cigars)?	C. Commissions, tips, bonuses, allowances
B. Tobacco chewer (includes 1 Yes 2 No cophenagen and other snuff)?	D. Interests, dividends, net rental, royalty, income from estates
C. Betel nut chewer (includes nut 1 Yes 2 No with tobacco)?	E. Social Security, retirement, survivor and disability pensions
DAO Did have seemed in the cost 7 days with a full time and	5.04
P19. Did have any work in the past 7 days, either full-time or part- time? Ear wor ke an jerbal ak business ilo raan ko jilijimjuon rej	F. Other
jemlok lok? (Include work for cash pay, payment in kind, unpaid work in a family business and home production activities).	P29. What was the total income for in the past 12 months from the
1. Yes (→GO TO P21) 2. No	above sources? Jete oran aolep jãan ak jeramon ko ear loe ilo 12 allon ko rej jemlok?
P20. Did have a job or business that he/she did not work in the past	\$,
seven days? Ear wor ke an jerbal ak business im ear jab jerbal ie ilo	ISG#5: FEMALES 15-54 YEARS OF AGE
raan ko jilijilimjuon rej jemlok?  1. Yes  2. No (→GO TO P25)	ISG#S; FEMALES IS-34 TEARS OF AGE
D24. What turn of work/activity door we will do? Kain jorbal vit on	F1. Has ever given birth, even if child died later? enañin ke kar
P21. What type of work/activity does usually do? Kain jerbal rõt eo ekkã an kõmmane:	wõr nejin (bar bwini ajiri eo/ro emõj an/aer jako )?  1 Yes 2 No (→GO TO NEXT PERSON)
<ol> <li>Work for pay - Employee (Private)</li> <li>Work for pay - Employee (Government)</li> </ol>	
3. Self employed without any employee as defined in "4"	F2. How many children were born alive to? Jete nejin ajiri?
<ol> <li>Employer in any family owned and operated farm/business (with one or more regular paid employees)</li> </ol>	F3. How many of these children, by sex, are: Jete uwaan ajiri rein
5. Volunteer work	im rej: (Read out the options and record information in the
<ul><li>6. Unpaid work in a family business</li><li>7. Producing goods (farm, fishing, handicrafts, etc.) mainly for sale</li></ul>	corresponding box) Males Females
8. Producing goods (farm, fishing etc.) mainly for own consumption	Living
P22. How many hours did work in the past 7 days? Jete awa eo	a.) In the household
ear jerbal iumin raan ko jilijimjuon rej jemlok?	b.) Somewhere else in RMI
a.) At paid job or business (Codes 1 to 6 above)	c.) Overseas
b.) At home production activities (Codes 7 & 8)	
P23. What was's activity/occupation during the past seven days?	
E.g. Coconut farmer, fisherman, filing clerk, handicraft maker, nurse.  Jerbal rõt eo an iumin raan ko jilijilimjuon rej jemlok? Einwõt ri-	Total
kawainini ke, ri-eñod ke, filing clerk ke, ri-amimono ke, nurse ke?	F4. What is the date of birth of's last child born alive? Raan im iio
Please specify	in lotak an ajiri eo ediktata nejin (including a child that may have died later. If less than 1 year old, enter code '000' for age.)
P24. What kind of business/industry did work in the past seven days?	M M D D Y Y Y Y Age
E.g. Coconut farming, fishing, handicrafts manufacturing, restaurant, office. Kain business ak jikin jerbal rõt eo ear jerbal ie	
lumin raan ko 7 rej jemlok lok?	
Please specify	F5. What is the sex of the last child born alive? Maan ke kõrã diktata eo?
(→GO TO P28)	1. Male 2. Female
P25. Was available for work in the past seven days?	F6. Is this child still alive? Ej mour wõt ke diktata eo?
ear ke bojak ak maroñ in jerbal ilo raan ko jilijilimjuon rej jemlok  1. Yes  2. No (→GO TO P28)	1. Yes 2. No
·	
P26. Did look for work in the past seven days? ear ke kapok an jerbal ilo raan ko jilijilimjuon rej jemlok lok?	Are there more people living here? If yes, continue with Person 2.
1. Yes (→GO TO P28) 2. No	

Person 5	POPULATION (	QUESTIONS	Person 5
First name:		P10. Where was born? la 1. RMl 2. O	eo ar lőtak? ther Countries
P1. Person #5 02. Spouse/partner 03. Natural Child 04. Adopted Child 05. Grandchild 06. Nephew/niece 07. Stepson/Stepdaughter 08. Person #5 09. Father/Mother 10. Brother/Sister 11. Father-in-Law/ Mother-in-Law 12. Brother-in-Law Sister-in-Law Sister-in-Law	/ /	ISG#1: PERSONS 1 Y	(→GO TO ISG#1)  /EARS OF AGE AND OVER  ar ago? Etan bukon eo ak ia eo ear
08. Son-in-Law/13. Other RelativesDaughter-in-Law14. Other, Non-Relatives		jokwe ie 1 iio emotlok?	(→GO TO ISG#2)
P2. Where did sleep on the night of Sunday, 3 ear kiki ie boñin Sunday, 3 rd April 2011?  1. Same Household 2. Other household within the same Atoll/Island 3. Different Atoll/Island 4. Foreign Country	ard April 2011? la eo	ISG#2: PERSONS 3 YI	EARS OF AGE AND OVER  4 YEARS OF AGE, →GO TO P13
State where slept at on Sunday, 3 <sup>rd</sup> April 201 Likit ia ear kiki ie bonin Sunday, 3 <sup>rd</sup> April 201	1:		h understanding a simple sentence in any id, jeje im melele juon sentence
Atoll/Country:		In what language? Ilo Kajin	rőt?
P3. Is male or female? Emmaan ke kõrã? 1. Male 2. Female		English? 1. Yes	2. No
P4. What is date of birth and age? Ear lotak it less than 1 year old, record code '000' for age)	iaat im jete an iio? (If	Other:	
P5. What is's marital status?  1. Never Married	o an? (For a young	education or training? burokram in bukõt jelalokje  1. Yes 2. No (=  P14. What grade or level or burokram in bukõt jelalokje  1. Preschool/Nursery  2. Kindergarten	(Academic/Occupational)
01. United Church of Christ06. Morm02. Roman Catholic07. SDA03. Assembly of God08. BNJ04. Jehovah's Witnesses09. None05. Reformed Congregational Church10. Other98. Refus	- <b></b>	<ol> <li>Elementary</li> <li>Secondary</li> <li>Other:</li> </ol>	Undergraduate Years     Graduate Years or     Professional School     Vocational Training     (formal/informal)
P7.         What country is a citizen of?         Armij in ia i           01.         Marshall Islands         08.         China           02.         FSM         09.         Japar           03.         Palau         10.         Philtip           04.         Kiribati         11.         Other           05.         Tuvalu         12.         USA           06.         Other Pacific Islands         13.         Other           07.         Taiwan, ROC         98.         Don't	, PRC pines Asia	completed? Class ak grade 30. Never been to scho 31. Preschool/Nursery 32. Kindergarten Primary School 01. 1st Grade 02. 2nd Grade	05. 5 <sup>th</sup> Grade 06. 6 <sup>th</sup> Grade
P8. Does have difficulty in: Ewőr ke an aba	ñ ilo an:	<b>03.</b> 3 <sup>rd</sup> Grade <b>04.</b> 4 <sup>th</sup> Grade	<b>07.</b> 7 <sup>th</sup> Grade <b>08.</b> 8 <sup>th</sup> Grade
<ol> <li>Insert appropriate code:</li> <li>No difficulty at all</li> <li>Some difficulties</li> <li>Cannot do at all</li> </ol>		Secondary School 09. 9 <sup>th</sup> Grade 10. 10 <sup>th</sup> Grade	11. 11 <sup>th</sup> Grade 12. 12 <sup>th</sup> Grade, HS Diploma, GED
a. Seeing, even wearing glasses		Post-Secondary Education 13. Some College	
<ul><li>b. Hearing, even with the use of hearing aid</li><li>c. Walking, climbing steps or use of arms</li></ul>	<del>   </del>	<ol> <li>Associate College -</li> <li>Associate College -</li> </ol>	
d. Remembering or concentrating		<ul><li>16. Bachelor's Degree</li><li>17. Master's Degree (M</li></ul>	
P9. What main language does speak at home? köjerbale imweo? (For small children, record the mother or caregiver.)		19. Doctorate Degree (	
<ol> <li>Marshallese</li> <li>English</li> <li>Other</li> </ol>		P16. Where did live 5 year jokwe ie 5 iio emotlok?	ars ago? Etan bukon eo ak ia eo ear
State Language: Language:		Atoll/Country:	( <b>→</b> GO TO ISG#4)

ISG#4: PERSONS 15 YEARS OF AGE AND OLDER	P27. Why did not look for work in the past seven days? Ebajet ke ear jab kapok an jerbal ilo raan ko jilijilimjuon rej jemlok lok?
D47 Days appropriate (see appropriate 22 FMS larger (see also	O1. Still in School O6. Waiting for rehire/job
P17. Does regularly (one or more a day)? Ekkã ke an (juon ak elloñ lok jen juon kattőn ilo juon raan)? (Read options below and enter	02. Believe no job available07. Retired/Disabled03. Awaiting results of08. Housekeeping
relevant code.)	previous job application
A. Smoke cigarettes or tobacco 1 Yes 2 No (includes pipes & cigars)?	04. Temporary illness         10. Other:           05. Bad weather
B. Chew tobacco (includes 1 Yes 2 No cophenagen and other snuff)?	P28. Did earn income from any of the following sources in the past 12 months? ear ke jerbal im elolo jään ak jeramõn jen men kein
C. Chew Betel nut (includes nut 1 Yes 2 No with tobacco)?	ilal iumin allöñ ko joñoul ruo rej jemlok? (Do not include remittances from abroad and domestic sources or income from home productions - see H18 & A3).
P18. Has ever been a regular (one or more a day)? enañin ke	1. Yes 2. No
kar (juon ak előñ jen juon kattőn ilo juon raan)? (Read options	A. Wages & Salaries
below and enter relevant code.) Ask only where response to questions P17 $(a,b,c) = 2$ .	B. Net receipts from businesses/profession
A. Cigarettes or tobacco smoker 1 Yes 2 No (includes pipes & cigars)?	C. Commissions, tips, bonuses, allowances
B. Tobacco chewer (includes 1 Yes 2 No cophenagen and other snuff)?	D. Interests, dividends, net rental, royalty, income from estates
C. Betel nut chewer (includes nut 1 Yes 2 No with tobacco)?	E. Social Security, retirement, survivor and disability pensions
P19. Did have any work in the past 7 days, either full-time or part-	F. Other
time? Ear wõr ke an jerbal ak business ilo raan ko jilijimjuon rej	1. Other
jemlok lok? (Include work for cash pay, payment in kind, unpaid work in a family business and home production activities).	P29. What was the total income for in the past 12 months from the
1. Yes (→GO TO P21) 2. No	above sources? Jete oran aolep jããn ak jeramõn ko ear loe ilo 12 allõñ ko rej jemlok?
P20. Did have a job or business that he/she did not work in the past	\$,
seven days? Ear wõr ke an jerbal ak business im ear jab jerbal i <u>e ilo</u>	ICC#F. FEMALES AS SAVEARS OF ACE
raan ko jilijilimjuon rej jemlok?  1. Yes  2. No (→GO TO P25)	ISG#5: FEMALES 15-54 YEARS OF AGE
	F1. Has ever given birth, even if child died later? enañin ke kar
P21. What type of work/activity does usually do? Kain jerbal rot eo ekka an kommane:	wõr nejin (bar bwini ajiri eo/ro emõj an/aer jako )? 1 Yes 2 No (→GO TO NEXT PERSON)
1. Work for pay - Employee (Private)	1 les 2 No ( <del>2</del> GO 10 NEXT PERSON)
<ol> <li>Work for pay - Employee (Government)</li> <li>Self employed without any employee as defined in "4"</li> </ol>	F2. How many children were born alive to? Jete nejin ajiri?
4. Employer in any family owned and operated farm/business (with one or	ajii:
more regular paid employees) 5. Volunteer work	F3. How many of these children, by sex, are: Jete uwaan ajiri rein im rej: (Read out the options and record information in the
6. Unpaid work in a family business	corresponding box)  Males Females
<ol> <li>Producing goods (farm, fishing, handicrafts, etc.) mainly for sale</li> <li>Producing goods (farm, fishing etc.) mainly for own consumption</li> </ol>	Living
	a.) In the household
P22. How many hours did work in the past 7 days? Jete awa eo ear jerbal iumin raan ko jilijimjuon rej jemlok?	b.) Somewhere else in RMI
a.) At paid job or business (Codes 1 to 6 above)	c.) Overseas
b.) At home production activities (Codes 7 & 8)	
P23. What was's activity/occupation during the past seven days?	Died — — — —
E.g. Coconut farmer, fisherman, filing clerk, handicraft maker, nurse.  Jerbal rõt eo an iumin raan ko jilijilimjuon rej jemlok? Einwõt ri-	Total
kawainini ke, ri-eñod ke, filing clerk ke, ri-amimono ke, nurs <u>e ke?</u>	F4. What is the date of birth of's last child born alive? Raan im iio
Please specify	in lotak an ajiri eo ediktata nejin (including a child that may have died later. If less than 1 year old, enter code '000' for age.)
P24. What kind of business/industry did work in the past seven days?	M M D D Y Y Y Y Age
E.g. Coconut farming, fishing, handicrafts manufacturing, restaurant,	
office. Kain business ak jikin jerbal rõt eo ear jerbal ie lumin raan ko 7 rej jemlok lok?	<del></del>
Please specify	F5. What is the sex of the last child born alive? Maan ke kõrã
(→GO TO P28)	diktata eo?  1. Male 2. Female
P25. Was available for work in the past seven days?	F6. Is this child still alive? Ej mour wõt ke diktata eo?
ear ke bojak ak maroñ in jerbal ilo raan ko jilijilimjuon rej jemlok 1. Yes 2. No (→GO TO P28)	1. Yes 2. No
P26. Did look for work in the past seven days? ear ke kapok an jerbal ilo raan ko jilijilimjuon rej jemlok lok?	Are there more people living here? If yes, continue with Person 2.
1. Yes (→GO TO P28) 2. No	······································

Person 6	POPULATION	QUESTIONS	Person 6
First name:		P10. Where was born? la e 1. RMl 2. Oth	o ar lőtak?
P1. Person #6 02. Spouse/partner 03. Natural Child 04. Adopted Child 05. Grandchild 06. Nephew/niece 07. Stepson/Stepdaughter 08. Son-in-Law/ 09. Father/Mother 10. Brother/Sister 11. Father-in-Law/ Mother-in-Law/ 12. Brother-in-Law/ Sister-in-Law/ 13. Other Relatives		Atoll/Country:	(→GO TO ISG#1)  EARS OF AGE AND OVER  r ago? Etan bukon eo ak ia eo ear
Daughter-in-Law 14. Other, Non-Relat	_	Atoll/Country:	(→GO TO ISG#2)
P2. Where did sleep on the night of Sunday, 3 <sup>rd</sup> ear kiki ie boñin Sunday, 3 <sup>rd</sup> April 2011?  1. Same Household 2. Other household within the same Atoll/Island 3. Different Atoll/Island 4. Foreign Country	<sup>a</sup> April 2011? Ia eo	•	YEARS OF AGE, →GO TO P13
State where slept at on Sunday, 3 <sup>rd</sup> April 2011: Likit ia ear kiki ie bonin Sunday, 3 <sup>rd</sup> April 2011:			understanding a simple sentence in any , jeje im melele juon sentence GO TO P13)
Atoll/Country:		In what language? Ilo Kajin r	őt?
P3. Is male or female? Emmaan ke kõrä?  1. Male 2. Female		English? 1. Yes	
P4. What is date of birth and age? Ear lotak ña less than 1 year old, record code '000' for age)  M M D D Y Y Y Y Y	at im jete an iio? (If	Other:	
P5. What is's marital status?  1. Never Married 2. Legally Married 3. Common-law/live-in  P6. What is's religious affiliation? Kabuñ ta eo	ed	education or training? e burokram in bukõt jelalokjer 1. Yes 2. No (→ P14. What grade or level or t burokram in bukõt jelalokjer 1. Preschool/Nursery	
child, record the religion of the parents)  1. United Church of Christ  2. Roman Catholic  3. Assembly of God  4. Jehovah's Witnesses  5. Reformed Congregational Church  6. Reformed Congregational Church  7. SDA  8. BNJ  9. None  10. Other:  98. Refused	n's	<ol> <li>Kindergarten</li> <li>Elementary</li> <li>Secondary</li> </ol>	<ul> <li>(Academic/Occupational)</li> <li>6. Undergraduate Years</li> <li>7. Graduate Years or Professional School</li> <li>8. Vocational Training (formal/informal)</li> </ul>
P7.         What country is a citizen of?         Armij in ia in           01.         Marshall Islands         08.         China,           02.         FSM         09.         Japan           03.         Palau         10.         Philipp           04.         Kiribati         11.         Other           05.         Tuvalu         12.         USA           06.         Other Pacific Islands         13.         Other:           07.         Taiwan, ROC         98.         Don't K	PRC ines	completed? Class ak grade to 30. Never been to school 31. Preschool/Nursery 32. Kindergarten Primary School 01. 1st Grade 02. 2nd Grade	<b>05.</b> 5 <sup>th</sup> Grade <b>06.</b> 6 <sup>th</sup> Grade
P8. Does have difficulty in: Ewőr ke an abañ	ilo an:		<b>07.</b> 7 <sup>th</sup> Grade <b>08.</b> 8 <sup>th</sup> Grade
<ol> <li>Insert appropriate code:</li> <li>No difficulty at all</li> <li>Some difficulties</li> <li>Cannot do at all</li> </ol>	es	Secondary School  09. 9 <sup>th</sup> Grade	11. 11 <sup>th</sup> Grade 12. 12 <sup>th</sup> Grade, HS Diploma, GED
<ul><li>a. Seeing, even wearing glasses</li><li>b. Hearing, even with the use of hearing aid</li></ul>	<del></del>	13. Some College	
c. Walking, climbing steps or use of arms		<ul><li>14. Associate College - C</li><li>15. Associate College - A</li></ul>	
d. Remembering or concentrating		<ol> <li>Bachelor's Degree (E</li> <li>Master's Degree (MA</li> </ol>	BA, AB, BS)
P9. What main language does speak at home? I köjerbale imweo? (For small children, record the mother or caregiver.)		18. Professional School I 19. Doctorate Degree (P	Degree (MD, DDS, LLB, JD) hD, EdD)
1. Marshallese 2. English 3. Other			s ago? Etan bukon eo ak ia eo ear
State Language: Language:		•	( <b>→</b> GO TO ISG#4)

ISG#4: PERSONS 15 YEARS OF AGE AND OLDER	P27. Why did not look for work in the past seven days? Ebajet ke ear jab kapok an jerbal ilo raan ko jilijilimjuon rej jemlok lok?
P17. Does regularly (one or more a day)? Ekkå ke an (juon ak elloñ lok jen juon kattôn ilo juon raan)? (Read options below and enter	01. Still in School06. Waiting for rehire/job02. Believe no job available07. Retired/Disabled03. Awaiting results of08. Housekeeping
relevant code.)  A. Smoke cigarettes or tobacco 1 Yes 2 No	previous job application <b>04.</b> Temporary illness <b>10.</b> Other:
(includes pipes & cigars)?	05. Bad weather
B. Chew tobacco (includes 1 Yes 2 No cophenagen and other snuff)?	P28. Did earn income from any of the following sources in the past 12 months? ear ke jerbal im elolo jããn ak jeramõn jen men kein
C. Chew Betel nut (includes nut 1 Yes 2 No with tobacco)?	ilal iumin allõñ ko joñoul ruo rej jemlok? (Do not include remittances from abroad and domestic sources or income from home productions - see H18 & A3).
P18. Has ever been a regular (one or more a day)? enañin ke kar (juon ak elõñ jen juon kattõn ilo juon raan)? <i>(Read options</i>	1. Yes 2. No A. Wages & Salaries
below and enter relevant code.) Ask only where response to questions P17 $(a,b,c) = 2$ .	B. Net receipts from businesses/profession
A. Cigarettes or tobacco smoker 1 Yes 2 No	C. Commissions, tips, bonuses, allowances
(includes pipes & cigars)?  B. Tobacco chewer (includes 1 Yes 2 No	D. Interests, dividends, net rental, royalty, income from
cophenagen and other snuff)?  C. Betel nut chewer (includes nut 1 Yes 2 No	estates
with tobacco)?	E. Social Security, retirement, survivor and disability pensions
P19. Did have any work in the past 7 days, either full-time or part- time? Ear wõr ke an jerbal ak business ilo raan ko jilijimjuon rej	F. Other
jemlok lok? (Include work for cash pay, payment in kind, unpaid work in a family business and home production activities).  1. Yes (→GO TO P21)  2. No	P29. What was the total income for in the past 12 months from the above sources? Jete oran aolep jãan ak jeramon ko ear loe ilo 12 allon ko rej jemlok?
P20. Did have a job or business that he/she did not work in the past seven days? Ear wor ke an jerbal ak business im ear jab jerbal ie ilo	,,
raan ko jilijilimjuon rej jemlok? 1. Yes 2. No (→GO TO P25)	ISG#5: FEMALES 15-54 YEARS OF AGE
P21. What type of work/activity does usually do? Kain jerbal rõt eo ekkä an kõmmane:	F1. Has ever given birth, even if child died later? enañin ke kar wõr nejin (bar bwini ajiri eo/ro emõj an/aer jako )? 1 Yes 2 No (→GO TO NEXT PERSON)
<ol> <li>Work for pay - Employee (Private)</li> <li>Work for pay - Employee (Government)</li> </ol>	F2. How many children were born alive to? Jete nejin
<ul><li>3. Self employed without any employee as defined in "4"</li><li>4. Employer in any family owned and operated farm/business (with one or</li></ul>	ajiri?
more regular paid employees) 5. Volunteer work	F3. How many of these children, by sex, are: Jete uwaan ajiri rein im rej: (Read out the options and record information in the
<ul><li>6. Unpaid work in a family business</li><li>7. Producing goods (farm, fishing, handicrafts, etc.) mainly for sale</li></ul>	corresponding box) Males Females
8. Producing goods (farm, fishing etc.) mainly for own consumption	Living a.) In the household
P22. How many hours did work in the past 7 days? Jete awa eo ear jerbal iumin raan ko jilijimjuon rej jemlok?	b.) Somewhere else in RMI
a.) At paid job or business (Codes 1 to 6 above)	c.) Overseas
b.) At home production activities (Codes 7 & 8)	
P23. What was's activity/occupation during the past seven days?	Died — — — —
E.g. Coconut farmer, fisherman, filing clerk, handicraft maker, nurse.  Jerbal rõt eo an iumin raan ko jilijilimjuon rej jemlok? Einwöt ri-	Total
kawainini ke, ri-eñod ke, filing clerk ke, ri-amimono ke, nurse ke?  Please specify	F4. What is the date of birth of's last child born alive? Raan im iio in lotak an ajiri eo ediktata nejin (including a child that may have died later. If less than 1 year old, enter code '000' for age.)
P24. What kind of business/industry did work in the past seven days? E.g. Coconut farming, fishing, handicrafts manufacturing, restaurant, office. Kain business ak jikin jerbal rõt eo ear jerbal ie lumin raan ko 7 rej jemlok lok?	M M D D Y Y Y Y Age
Please specify(→GO TO P28)	F5. What is the sex of the last child born alive? Maan ke kõrā diktata eo?
(→GO TO P28)	1. Male 2. Female
P25. Was available for work in the past seven days? ear ke bojak ak maroñ in jerbal ilo raan ko jilijilimjuon rej jemlok  1. Yes 2. No (→GO TO P28)	F6. Is this child still alive? Ej mour wôt ke diktata eo?  1. Yes 2. No
P26. Did look for work in the past seven days? ear ke kapok an jerbal ilo raan ko jilijilimjuon rej jemlok lok?  1. Yes (→GO TO P28)  2. No	Are there more people living here? If yes, continue with Person 2.

Person 7	POPULATION QUEST	IONS	Person 7
First name:	P10. Who	ere was born? la eo ar lőt: 2. Other Countr	
P1. Person #7 O2. Spouse/partner O3. Natural Child O4. Adopted Child O5. Grandchild O6. Nephew/niece O7. Stepson/Stepdaughter O8. Consider Stepson/Stepdaughter O8. Consider Stepson/Stepdaughter O9. Father/Mother O9. Father/Sister O9. Father/Mother O9. Father/Sister O9. Father	<i>ISG#1</i> P11. Who	ere did live 1 year ago? Eta 1 iio emotlok?	AGE AND OVER
08. Son-in-Law/ 13. Other Relatives 14. Other, Non-Relative	es	untry:	(→GO TO ISG#2)
P2. Where did sleep on the night of Sunday, 3 <sup>rd</sup> April 2011?  1. Same Household 2. Other household within the same Atoll/Island 3. Different Atoll/Island 4. Foreign Country	pril 2011? la eo  ISG#2  FOR	2: PERSONS 3 YEARS OF A PERSONS 3 OR 4 YEARS	GE AND OVER  OF AGE, →GO TO P13
State where slept at on Sunday, $3^{\rm rd}$ April 2011: Likit ia ear kiki ie bonin Sunday, $3^{\rm rd}$ April 2011:	language	n read, write with understall ?? emaroñ ke read, jeje im l wôt kain kajin? 1. Yes 2. No (→GO TO P1	
Atoll/Country:	In what I	anguage? Ilo Kajin rõt?	<u></u>
P3. Is male or female? Emmaan ke kõrã? 1. Male 2. Female	English?	1. Yes 2. No	
P4. What is date of birth and age? Ear lotak ñaat less than 1 year old, record code '000' for age)  M M D D Y Y Y Y	,		
P5. What is's marital status?  1. Never Married	education burokran 1. Yes  P14. Who burokran 1. Prescl 2. Kinde	n or training? ej bed ke n in bukôt jelalokjen ak ilo bu 2. No (→GO TO P1!  at grade or level or training is n in bukôt jelalokjen ak kamir hool/Nursery rgarten entary 6. U	enrolled? Kain jikuul ak nene rõt eo ej bed ie? ssociate College (Academic/Occupational) ndergraduate Years raduate Years or
03. Assembly of God08. BNJ04. Jehovah's Witnesses09. None05. Reformed Congregational Church10. Other:	9 Other	8. Vo	Professional School ocational Training (formal/informal)
P7.         What country is a citizen of?         Armij in ia in?           01.         Marshall Islands         08.         China, PF           02.         FSM         09.         Japan           03.         Palau         10.         Philippin           04.         Kiribati         11.         Other Assault           05.         Tuvalu         12.         USA           06.         Other Pacific Islands         13.         Other:           07.         Taiwan, ROC         98.         Don't Known	complete 30. 31. 32. Primary 9 01. 02.	1 <sup>st</sup> Grade <b>05.</b> 5 <sup>th</sup> Gr <b>2</b> <sup>nd</sup> Grade <b>06.</b> 6 <sup>th</sup> Gr	rade
P8. Does have difficulty in: Ewőr ke an abañ ilo	o an: 04.	3 <sup>rd</sup> Grade <b>07.</b> 7 <sup>th</sup> Gr 4 <sup>th</sup> Grade <b>08.</b> 8 <sup>th</sup> Gr	
1. No difficulty at all 2. Some difficulties 4. Cannot do at all	09. 10.	ry School 9 <sup>th</sup> Grade 11. 11 <sup>th</sup> C 10 <sup>th</sup> Grade 12. 12 <sup>th</sup> C ondary Education	Grade Grade, HS Diploma, GED
<ul><li>a. Seeing, even wearing glasses</li><li>b. Hearing, even with the use of hearing aid</li></ul>	13.	Some College Associate College - Occupation	aal Program
c. Walking, climbing steps or use of arms d. Remembering or concentrating	15. 16.	Associate College - Occupation Associate College - Academic F Bachelor's Degree (BA, AB, BS) Master's Degree (MA, MS, Med	Program )
P9. What main language does speak at home? Ka kõjerbale imweo? (For small children, record the lan mother or caregiver.)	jin ta eo ekkã an 18.	Professional School Degree (MI Doctorate Degree (PhD, EdD)	D, DDS, LLB, JD)
<ol> <li>Marshallese</li> <li>English</li> <li>Other</li> </ol> 1 or 2, →GO TO P10 2. Fg0 TO P10	P16. Who	ere did live 5 years ago? Etc 5 iio emotlok?	
State Language: Language:	Atoll/Cou	untry:	( <b>→</b> GO TO ISG#4)

ISG#4: PERSONS 15 YEARS OF AGE AND OLDER	P27. Why did not look for work in the past seven days? Ebajet ke ear jab kapok an jerbal ilo raan ko jilijilinjuon rej jemlok lok?
P17. Does regularly (one or more a day)? Ekkā ke an (juon ak elloñ lok jen juon kattõn ilo juon raan)? (Read options below and enter	01. Still in School06. Waiting for rehire/job02. Believe no job available07. Retired/Disabled03. Awaiting results of08. Housekeeping
relevant code.)	previous job application
A. Smoke cigarettes or tobacco 1 Yes 2 No (includes pipes & cigars)?	04. Temporary illness     10. Other:       05. Bad weather
B. Chew tobacco (includes 1 Yes 2 No cophenagen and other snuff)?	P28. Did earn income from any of the following sources in the past
C. Chew Betel nut (includes nut 1 Yes 2 No with tobacco)?	12 months? ear ke jerbal im elolo jāān ak jeramõn jen men kein ilal iumin allõñ ko joñoul ruo rej jemlok? (Do not include remittances from abroad and domestic sources or income from home productions - see H18 & A3).
P18. Has ever been a regular (one or more a day)? enañin ke kar (juon ak előñ jen juon kattőn ilo juon raan)? <i>(Read options</i>	1. Yes 2. No A. Wages & Salaries
below and enter relevant code.) Ask only where response to questions P17 $(a,b,c) = 2$ .	B. Net receipts from businesses/profession
A. Cigarettes or tobacco smoker 1 Yes 2 No (includes pipes & cigars)?	C. Commissions, tips, bonuses, allowances
B. Tobacco chewer (includes 1 Yes 2 No cophenagen and other snuff)?	D. Interests, dividends, net rental, royalty, income from estates
C. Betel nut chewer (includes nut 1 Yes 2 No with tobacco)?	E. Social Security, retirement, survivor and disability pensions
P19. Did have any work in the past 7 days, either full-time or part-	F. Other
time? Ear wor ke an jerbal ak business ilo raan ko jilijimjuon rej jemlok lok? (Include work for cash pay, payment in kind, unpaid work	P29. What was the total income for in the past 12 months from the
in a family business and home production activities).  1. Yes (→GO TO P21)  2. No	above sources? Jete oran aolep jãan ak jeramon ko ear loe ilo 12 allon ko rej jemlok?
P20. Did have a job or business that he/she did not work in the past	<u> </u>
seven days? Ear wor ke an jerbal ak business im ear jab jerbal ie ilo raan ko jilijilimjuon rej jemlok?  1. Yes  2. No (→GO TO P25)	ISG#5: FEMALES 15-54 YEARS OF AGE
P21. What type of work/activity does usually do? Kain jerbal rõt eo	F1. Has ever given birth, even if child died later? enañin ke kar
ekkã an kõmmane;	wor nejin (bar bwini ajiri eo/ro emoj an/aer jako )? 1 Yes 2 No (→GO TO NEXT PERSON)
<ol> <li>Work for pay - Employee (Private)</li> <li>Work for pay - Employee (Government)</li> </ol>	F2. How many children were born alive to? Jete nejin
<ul><li>3. Self employed without any employee as defined in "4"</li><li>4. Employer in any family owned and operated farm/business (with one or</li></ul>	ajiri?
more regular paid employees)  5. Volunteer work	F3. How many of these children, by sex, are: Jete uwaan ajiri rein
6. Unpaid work in a family business	im rej: (Read out the options and record information in the corresponding box)  Males Females
<ul><li>7. Producing goods (farm, fishing, handicrafts, etc.) mainly for sale</li><li>8. Producing goods (farm, fishing etc.) mainly for own consumption</li></ul>	Living
P22. How many hours did work in the past 7 days? Jete awa eo	a.) In the household
ear jerbal iumin raan ko jilijimjuon rej jemlok?	b.) Somewhere else in RMI
a.) At paid job or business (Codes 1 to 6 above)	c.) Overseas
b.) At home production activities (Codes 7 & 8)	Died — — — —
P23. What was's activity/occupation during the past seven days? E.g. Coconut farmer, fisherman, filing clerk, handicraft maker, nurse.	
Jerbal rõt eo an iumin raan ko jilijilimjuon rej jemlok? Einwõt ri-	
kawainini ke, ri-eñod ke, filing clerk ke, ri-amimono ke, nurse ke?  Please specify	F4. What is the date of birth of's last child born alive? Raan im iio in lõtak an ajiri eo ediktata nejin (including a child that may have died later. If less than 1 year old, enter code '000' for age.)
P24. What kind of business/industry did work in the past seven days?	M M D D Y Y Y Y Age
E.g. Coconut farming, fishing, handicrafts manufacturing, restaurant, office. Kain business ak jikin jerbal rot eo ear jerbal ie	
lumin raan ko 7 rej jemlok lok?	F5. What is the sex of the last child born alive? Maan ke kõrã
Please specify(→GO TO P28)	diktata eo?  1. Male 2. Female
P25. Was available for work in the past seven days?	F6. Is this child still alive? Ej mour wõt ke diktata eo?
ear ke bojak ak maroñ in jerbal ilo raan ko jilijilimjuon rej jemlok 1. Yes 2. No (→GO TO P28)	1. Yes 2. No
P26. Did look for work in the past seven days?	Are there more people living here? If yes, continue with Person 2.
ear ke kapok an jerbal ilo raan ko jilijilimjuon rej jemlok lok?  1. Yes (→GO TO P28)  2. No	

Person 8	POPULATION QU	JESTIONS	Person 8
First name:		10. Where was born? la . RMI 2. O	eo ar lőtak? ther Countries
P1. Person #8 02. Spouse/partner 03. Natural Child 04. Adopted Child 05. Grandchild 06. Nephew/niece 09. Father/Mother 10. Brother/Sister 11. Father-in-Law Mother-in-Law 12. Brother-in-Law	,		(→GO TO ISG#1)  YEARS OF AGE AND OVER
77. Stepson/Stepdaughter 88. Son-in-Law/ Daughter-in-Law 12. Dotter-in-Law 13. Other Relatives 14. Other, Non-Rela	/ F j	okwe ie 1 iio emotlok?	ear ago? Etan bukon eo ak ia eo ear
P2. Where did sleep on the night of Sunday, 3 ear kiki ie boñin Sunday, 3 <sup>rd</sup> April 2011?  1. Same Household 2. Other household within the same Atoll/Island 3. Different Atoll/Island 4. Foreign Country		ISG#2: PERSONS 3 Y	(→GO TO ISG#2)  EARS OF AGE AND OVER  4 YEARS OF AGE, →GO TO P13
State where slept at on Sunday, 3 <sup>rd</sup> April 2011 Likit ia ear kiki ie bonin Sunday, 3 <sup>rd</sup> April 2011	լ։ ե		th understanding a simple sentence in any ad, jeje im melele juon sentence GO TO P13)
Atoll/Country:		n what language? Ilo Kajin	rõt?
P3. Is male or female? Emmaan ke kõrã?  1. Male 2. Female		inglish? 1. Yes	
P4. What is date of birth and age? Ear lõtak ñ less than 1 year old, record code '000' for age)	, ,	Other:Other:	
P5. What is's marital status?  1. Never Married 2. Legally Married 3. Common-law/live-in	eed	ducation or training? ourokram in bukõt jelalokj . Yes 2. No (•	d in a school or pursuing any other form of ej bed ke ilo jikuul ak ilo jabrewŏt kain en ak ilo burokram in kaminene ko?  →GO TO P15)  training is enrolled? Kain jikuul ak
P6. What is's religious affiliation? Kabuñ ta echild, record the religion of the parents) 01. United Church of Christ 02. Roman Catholic 03. Assembly of God 04. Jehovah's Witnesses 05. Reformed Congregational Church 05. Reformed Congregational Church 06. Wabuñ ta echildren control of the parents of th	o an? (For a young 12 2 2 2 2 2 2 2 2 2 2 2 2 2 2 2 2 2 2		en ak kaminene rőt eo ej bed ie? 5. Associate College (Academic/Occupational) 6. Undergraduate Years 7. Graduate Years or Professional School 8. Vocational Training (formal/informal)
P7. What country is a citizen of?         Armij in ia ir.           01. Marshall Islands         08. China.           02. FSM         09. Japan.           03. Palau         10. Philip.           04. Kiribati         11. Other.           05. Tuvalu         12. USA.           06. Other Pacific Islands         13. Other.           07. Taiwan, ROC         98. Don't           P8. Does have difficulty in: Ewőr ke an abaí	pines Asia  Know	ompleted? Class ak grade 30. Never been to sch 31. Preschool/Nursen 32. Kindergarten 'rimary School 01. 1st Grade	
Insert appropriate code:		econdary School	
<ol> <li>No difficulty at all</li> <li>Some difficulties</li> <li>A lot of difficult</li> <li>Cannot do at all</li> </ol>		<b>09.</b> 9 <sup>th</sup> Grade <b>10.</b> 10 <sup>th</sup> Grade	11. 11 <sup>th</sup> Grade 12. 12 <sup>th</sup> Grade, HS Diploma, GED
a. Seeing, even wearing glasses		ost-Secondary Education	
b. Hearing, even with the use of hearing aid		<ul><li>13. Some College</li><li>14. Associate College</li></ul>	
Walking, climbing steps or use of arms     d. Remembering or concentrating			(BA, AB, BS) NA, MS, Med, MSW, MBA)
P9. What main language does speak at home? kõjerbale imweo? (For small children, record the mother or caregiver.)		19. Doctorate Degree	l Degree (MD, DDS, LLB, JD) (PhD, EdD) 'EARS OF AGE AND OLDER
<ol> <li>Marshallese</li> <li>English</li> <li>Other</li> </ol>		116. Where did live 5 ye okwe ie 5 iio emotlok?	ars ago? Etan bukon eo ak ia eo ear
State Language: Language:		itoll/Country:	( <b>→</b> GO TO ISG#4)

ISG#4: PERSONS 15 YEARS OF AGE AND OLDER	P27. Why did not look for work in the past seven days? Ebajet ke ear jab kapok an jerbal ilo raan ko jilijilimjuon rej jemlok lok?
DAT Date and the formation of the Date of the second	01. Still in School 06. Waiting for rehire/job
P17. Does regularly (one or more a day)? Ekkå ke an (juon ak elloñ lok jen juon kattôn ilo juon raan)? (Read options below and enter	02. Believe no job available07. Retired/Disabled03. Awaiting results of08. Housekeeping
relevant code.)  A. Smoke cigarettes or tobacco 1 Yes 2 No	previous job application <b>04.</b> Temporary illness <b>10.</b> Other:
A. Smoke cigarettes or tobacco 1 Yes 2 No (includes pipes & cigars)?	05. Bad weather
B. Chew tobacco (includes 1 Yes 2 No cophenagen and other snuff)?	P28. Did earn income from any of the following sources in the past
C. Chew Betel nut (includes nut 1 Yes 2 No with tobacco)?	12 months? ear ke jerbal im elolo jään ak jeramõn jen men kein ilal iumin allõñ ko joñoul ruo rej jemlok? (Do not include remittances from abroad and domestic sources or income from home productions -
P18. Has ever been a regular (one or more a day)? enañin ke	see H18 & A3). 1. Yes 2. No
kar (juon ak előñ jen juon kattőn ilo juon raan)? (Read options	A. Wages & Salaries
below and enter relevant code.) Ask only where response to questions P17 $(a,b,c) = 2$ .	B. Net receipts from businesses/profession
A. Cigarettes or tobacco smoker 1 Yes 2 No (includes pipes & cigars)?	C. Commissions, tips, bonuses, allowances
B. Tobacco chewer (includes 1 Yes 2 No	D. Interests, dividends, net rental, royalty, income from
cophenagen and other snuff)?  C. Betel nut chewer (includes nut 1 Yes 2 No	estates  E. Social Security, retirement, survivor and disability pensions
with tobacco)?	E. Social Security, retirement, survivor and disability pensions
P19. Did have any work in the past 7 days, either full-time or part- time? Ear wõr ke an jerbal ak business ilo raan ko jilijimjuon rej	F. Other
jemlok lok? (Include work for cash pay, payment in kind, unpaid work	P29. What was the total income for in the past 12 months from the
in a family business and home production activities).  1. Yes (→GO TO P21)  2. No	above sources? Jete oran aolep jãan ak jeramon ko ear loe ilo 12 allon ko rej jemlok?
P20. Did have a job or business that he/she did not work in the past	\$,
seven days? Ear wõr ke an jerbal ak business im ear jab jerbal ie ilo	ISG#5: FEMALES 15-54 YEARS OF AGE
raan ko jilijilimjuon rej jemlok? 1. Yes 2. No (→GO TO P25)	13G#3. FEMALES 13-34 TEARS OF AGE
P21. What type of work/activity does usually do? Kain jerbal rot eo	F1. Has ever given birth, even if child died later? enañin ke kar
ekkã an kõmmane:	wõr nejin (bar bwini ajiri eo/ro emõj an/aer jako )? 1 Yes 2 No (→GO TO NEXT PERSON)
Work for pay - Employee (Private)     Work for pay - Employee (Government)	F2. How many children were born alive to? Jete nejin
<ol> <li>Self employed without any employee as defined in "4"</li> <li>Employer in any family owned and operated farm/business (with one or</li> </ol>	ajiri?
more regular paid employees)	F3. How many of these children, by sex, are: Jete uwaan ajiri rein
<ul><li>5. Volunteer work</li><li>6. Unpaid work in a family business</li></ul>	im rej: (Read out the options and record information in the corresponding box)
7. Producing goods (farm, fishing, handicrafts, etc.) mainly for sale	Males Females
8. Producing goods (farm, fishing etc.) mainly for own consumption	Living a.) In the household
P22. How many hours did work in the past 7 days? Jete awa eo ear jerbal iumin raan ko jilijimjuon rej jemlok?	b.) Somewhere else in RMI
a.) At paid job or business (Codes 1 to 6 above)	c.) Overseas
b.) At home production activities (Codes 7 & 8)	
P23. What was's activity/occupation during the past seven days?	
E.g. Coconut farmer, fisherman, filing clerk, handicraft maker, nurse.	Total
Jerbal rőt eo an iumin raan ko jilijilimjuon rej jemlok? Einwőt ri- kawainini ke, ri-eñod ke, filing clerk ke, ri-amimono ke, nurs <u>e ke?</u>	F4. What is the date of birth of's last child born alive? Raan im iio
Please specify	in lötak an ajiri eo ediktata nejin (including a child that may have died later. If less than 1 year old, enter code '000' for age.)
P24. What kind of business/industry did work in the past seven days?	M M D D Y Y Y Y Age
E.g. Coconut farming, fishing, handicrafts manufacturing, restaurant, office. Kain business ak jikin jerbal rõt eo ear jerbal ie	
lumin raan ko 7 rej jemlok lok?	
Please specify(→GO TO P28)	F5. What is the sex of the last child born alive? Maan ke kõrā diktata eo?
· · · · · · · · · · · · · · · · · · ·	1. Male 2. Female
P25. Was available for work in the past seven days? ear ke bojak ak maroñ in jerbal ilo raan ko jilijilimjuon rej jemlok	F6. Is this child still alive? Ej mour wõt ke diktata eo? 1. Yes 2. No
1. Yes 2. No (→GO TO P28)	
P26. Did look for work in the past seven days?	Are there more people living here? If yes, continue with Person 2.
ear ke kapok an jerbal ilo raan ko jilijilimjuon rej jemlok lok?  1. Yes (→GO TO P28)  2. No	

Person 9	POPULATION QUI	ESTIONS	Person 9
First name:		). Where was born? Ia eo RMI 2. Other	
P1. Person #9 02. Spouse/partner 03. Natural Child 04. Adopted Child 05. Adopted Child 16. Brother/Sister 17. Father-in-Law/		Il/Country:	(→GO TO ISG#1)
<ul> <li>05. Grandchild Mother-in-La</li> <li>06. Nephew/niece 12. Brother-in-Law</li> <li>07. Stepson/Stepdaughter Sister-in-Law</li> <li>08. Son-in-Law/ 13. Other Relatives</li> </ul>	/ / P1: jok	l. Where did live 1 year ag we ie 1 iio emotlok?	go? Etan bukon eo ak ia eo ear
P2. Where did sleep on the night of Sunday, 3	Ato	ll/Country:	( <b>→</b> GO TO ISG#2)
ear kiki ie boñin Sunday, 3 <sup>rd</sup> April 2011?  1. Same Household 2. Other household within the same Atoll/Island 3. Different Atoll/Island		FOR PERSONS 3 OR 4 Y	EARS OF AGE, →GO TO P13
4. Foreign Country  State where slept at on Sunday, 3 <sup>rd</sup> April 201 <sup>-</sup> Likit ia ear kiki ie bonin Sunday, 3 <sup>rd</sup> April 2011	l: lan	2. Can read, write with une guage? emaroñ ke read, je jabrewõt kain kajin?	derstanding a simple sentence in any
Atoll/Country:		1. Yes 2. No (→GO	TO P13)
P3. Is male or female? Emmaan ke kõrã? 1. Male 2. Female		vhat language? Ilo Kajin rõt? Ilish? 1. Yes 2.	No
P4. What is date of birth and age? Ear lötak filess than 1 year old, record code '000' for age)  M M D D D Y Y Y	,,	er:er:	
P5. What is's marital status?	P13	ıcation or training? ej b	school or pursuing any other form of ed ke ilo jikuul ak ilo jabrewõt kain
1. Never Married 4. Divorced/Separat 5. Widowed 3. Common-law/live-in	1.	Yes 2. No (→GO 4. What grade or level or train	ning is enrolled? Kain jikuul ak
P6. What is's religious affiliation? Kabuñ ta ecchild, record the religion of the parents)  O1. United Church of Christ  O2. Roman Catholic  O3. Assembly of God  O4. Jehovah's Witnesses  O5. Reformed Congregational Church  O6. Morm.  O7. SDA  O8. BNJ  O9. None  O9. None  O8. Reformed Congregational Church  O8. Reformed Congregational Church  O8. Refuse	o an? (For a young 1. 2. 3. 4.	okram in buköt jelalokjen ak Preschool/Nursery Kindergarten Elementary Secondary Other:	kaminene rôt eo ej bed ie?  5. Associate College
P7. What country is a citizen of? Armij in ia i 11. Marshall Islands 12. FSM 13. Palau 14. Kiribati 15. Tuvalu 16. Other Pacific Islands 17. Taiwan, ROC 18. Armij in ia i 08. China 09. Japan 10. Philip 11. Other 11. Other 12. USA 13. Other 14. Other 15. Taiwan, ROC 16. Other P8. Don't	pines Asia Pri	npleted? Class ak grade ta ec 30. Never been to school 31. Preschool/Nursery 32. Kindergarten mary School 01. 1st Grade 05. 02. 2nd Grade 06.	ttainment has successfully eliktata ear kadredreklok?  5th Grade 6th Grade
P8. Does have difficulty in: Ewor ke an abail Insert appropriate code:  1. No difficulty at all 2. Some difficulties 4. Cannot do at all	sec	O4. 4 <sup>th</sup> Grade O8. condary School O9. 9 <sup>th</sup> Grade 11.	7 <sup>th</sup> Grade 8 <sup>th</sup> Grade 11 <sup>th</sup> Grade 12 <sup>th</sup> Grade, HS Diploma, GED
<ul><li>a. Seeing, even wearing glasses</li><li>b. Hearing, even with the use of hearing aid</li><li>c. Walking, climbing steps or use of arms</li></ul>	Pos	t-Secondary Education 13. Some College 14. Associate College - Occu 15. Associate College - Acad	upational Program demic Program
d. Remembering or concentrating  P9. What main language does speak at home? köjerbale imweo? (For small children, record the		<ul><li>16. Bachelor's Degree (BA, M</li><li>17. Master's Degree (MA, M</li><li>18. Professional School Deg</li><li>19. Doctorate Degree (PhD,</li></ul>	S, Med, MSW, MBA) ree (MD, DDS, LLB, JD)
mother or caregiver.)  1. Marshallese 2. English 3. Other	P10		S OF AGE AND OLDER
State Language: Language:		ll/Country:	( <b>→</b> GO TO ISG#4)

ISG#4: PERSONS 15 YEARS OF AGE AND OLDER	P27. Why did not look for work in the past seven days? Ebajet ke ear jab kapok an jerbal ilo raan ko jilijilimjuon rej jemlok lok?
DAT Date and the formation of the Date of the second	01. Still in School 06. Waiting for rehire/job
P17. Does regularly (one or more a day)? Ekkå ke an (juon ak elloñ lok jen juon kattôn ilo juon raan)? (Read options below and enter	02. Believe no job available07. Retired/Disabled03. Awaiting results of08. Housekeeping
relevant code.)  A. Smoke cigarettes or tobacco 1 Yes 2 No	previous job application <b>04.</b> Temporary illness <b>10.</b> Other:
A. Smoke cigarettes or tobacco 1 Yes 2 No (includes pipes & cigars)?	05. Bad weather
B. Chew tobacco (includes 1 Yes 2 No cophenagen and other snuff)?	P28. Did earn income from any of the following sources in the past
C. Chew Betel nut (includes nut 1 Yes 2 No with tobacco)?	12 months? ear ke jerbal im elolo jãán ak jeramõn jen men kein ilal iumin allőň ko joñoul ruo rej jemlok? (Do not include remittances from abroad and domestic sources or income from home productions -
P18. Has ever been a regular (one or more a day)? enañin ke	see H18 & A3). 1. Yes 2. No
kar (juon ak előñ jen juon kattőn ilo juon raan)? (Read options	A. Wages & Salaries
below and enter relevant code.) Ask only where response to questions P17 $(a,b,c) = 2$ .	B. Net receipts from businesses/profession
A. Cigarettes or tobacco smoker 1 Yes 2 No (includes pipes & cigars)?	C. Commissions, tips, bonuses, allowances
B. Tobacco chewer (includes 1 Yes 2 No	D. Interests, dividends, net rental, royalty, income from
cophenagen and other snuff)?  C. Betel nut chewer (includes nut 1 Yes 2 No	estates
with tobacco)?	E. Social Security, retirement, survivor and disability pensions
P19. Did have any work in the past 7 days, either full-time or part- time? Ear wor ke an jerbal ak business ilo raan ko jilijimjuon rej	F. Other
jemlok lok? (Include work for cash pay, payment in kind, unpaid work	P29. What was the total income for in the past 12 months from the
in a family business and home production activities).  1. Yes (→GO TO P21)  2. No	above sources? Jete oran aolep jãan ak jeramon ko ear loe ilo 12 allon ko rej jemlok?
P20. Did have a job or business that he/she did not work in the past	\$,
seven days? Ear wor ke an jerbal ak business im ear jab jerbal ie ilo	
raan ko jilijilimjuon rej jemlok?  1. Yes  2. No (→GO TO P25)	ISG#5: FEMALES 15-54 YEARS OF AGE
<u> </u>	F1. Has ever given birth, even if child died later? enañin ke kar
P21. What type of work/activity does usually do? Kain jerbal rot eo ekkã an kommane:	wõr nejin (bar bwini ajiri eo/ro emõj an/aer jako )? 1 Yes 2 No (→GO TO NEXT PERSON)
<ol> <li>Work for pay - Employee (Private)</li> <li>Work for pay - Employee (Government)</li> </ol>	
3. Self employed without any employee as defined in "4"	F2. How many children were born alive to? Jete nejin ajiri?
<ol><li>Employer in any family owned and operated farm/business (with one or more regular paid employees)</li></ol>	
5. Volunteer work	F3. How many of these children, by sex, are: Jete uwaan ajiri rein im rej: (Read out the options and record information in the
<ul><li>6. Unpaid work in a family business</li><li>7. Producing goods (farm, fishing, handicrafts, etc.) mainly for sale</li></ul>	corresponding box) Males Females
8. Producing goods (farm, fishing etc.) mainly for own consumption	Living
P22. How many hours did work in the past 7 days? Jete awa eo	a.) In the household
ear jerbal iumin raan ko jilijimjuon rej jemlok?	b.) Somewhere else in RMI
a.) At paid job or business (Codes 1 to 6 above)	c.) Overseas
b.) At home production activities (Codes 7 & 8)	Died —— —— ——
P23. What was's activity/occupation during the past seven days? E.g. Coconut farmer, fisherman, filing clerk, handicraft maker, nurse.	
Jerbal rõt eo an iumin raan ko jilijilimjuon rej jemlok? Einwõt ri-	Total
kawainini ke, ri-eñod ke, filing clerk ke, ri-amimono ke, nurse ke?	F4. What is the date of birth of's last child born alive? Raan im iio in lõtak an ajiri eo ediktata nejin (including a child that may have
Please specify	died later. If less than 1 year old, enter code '000' for age.)
P24. What kind of business/industry did work in the past seven days?	M M D D Y Y Y Y Age
E.g. Coconut farming, fishing, handicrafts manufacturing, restaurant, office. Kain business ak jikin jerbal rõt eo ear jerbal ie	
lumin raan ko 7 rej jemlok lok?	
Please specify	F5. What is the sex of the last child born alive? Maan ke kõrã diktata eo?
(→G0 TO P28)	1. Male 2. Female
P25. Was available for work in the past seven days?	F6. Is this child still alive? Ej mour wõt ke diktata eo?
ear ke bojak ak maroñ in jerbal ilo raan ko jilijilimjuon rej jemlok 1. Yes 2. No (→GO TO P28)	1. Yes 2. No
P26. Did look for work in the past seven days?	Are there more people living here? If we continue with Derron ?
ear ke kapok an jerbal ilo raan ko jilijilimjuon rej jemlok lok?	Are there more people living here? If yes, continue with Person 2.

Person 10	POPULATION Q	UESTIONS	Person 10
First name:		P10. Where was born? la eo ar	
P1. Person #10 02. Spouse/partner 03. Natural Child 04. Adopted Child 05. Grandchild 07. Father/Mother 10. Brother/Sister 11. Father-in-Law/ Mother-in-Law/		1. RMI 2. Other Country:	(→GO TO ISG#1)
06. Nephew/niece 07. Stepson/Stepdaughter 08. Son-in-Law/ Daughter-in-Law 13. Other Relatives 14. Other, Non-Rela	tives	P11. Where did live 1 year ago? jokwe ie 1 iio emotlok?	
P2. Where did sleep on the night of Sunday, 3 ear kiki ie boñin Sunday, 3 <sup>rd</sup> April 2011?  1. Same Household 2. Other household within the same Atoll/Island 3. Different Atoll/Island 4. Foreign Country  State where slept at on Sunday, 3 <sup>rd</sup> April 2011 Likit ia ear kiki ie bonin Sunday, 3 <sup>rd</sup> April 2011	rd April 2011? Ia eo	Atoll/Country:  ISG#2: PERSONS 3 YEARS O  FOR PERSONS 3 OR 4 YEA  P12. Can read, write with under language? emaroñ ke read, jeje llo jabrewôt kain kajin?	F AGE AND OVER  RS OF AGE, →GO TO P13  standing a simple sentence in any
Atoll/Country:		1. Yes 2. No (→GO TO	P13)
P3. Is male or female? Emmaan ke kõrã? 1. Male 2. Female		In what language? Ilo Kajin rõt?  English?  1. Yes  2. No	
P4. What is date of birth and age? Ear lõtak ñ less than 1 year old, record code '000' for age)	aat im jete an iio? (If	Other:	
	Y Age	P13. Is currently enrolled in a sc	hool or pursuing any other form of ke ilo jikuul ak ilo jabrewõ <u>t kain</u>
P5. What is's marital status? 1. Never Married 2. Legally Married 3. Common-law/live-in 4. Divorced/Separat 5. Widowed	ed	burokram in bukôt jelalokjen ak ilo 1. Yes 2. No (→GO TO P14. What grade or level or training	P15) g is enrolled? Kain jikuul ak
P6. What is's religious affiliation? Kabuñ ta ecchild, record the religion of the parents) 01. United Church of Christ 06. Mormo 02. Roman Catholic 07. SDA 03. Assembly of God 08. BNJ 04. Jehovah's Witnesses 09. None 05. Reformed Congregational Church 10. Other: 98. Refuse	on's	<ol> <li>Kindergarten</li> <li>Elementary</li> <li>Secondary</li> <li>Total</li> </ol>	Minene rot eo ej bed ie?  Associate College (Academic/Occupational)  Undergraduate Years Graduate Years or Professional School Vocational Training (formal/informal)
P7. What country is a citizen of? Armij in ia in 01. Marshall Islands 08. China, 02. FSM 09. Japan 03. Palau 10. Philipp 04. Kiribati 11. Other 05. Tuvalu 12. USA 06. Other Pacific Islands 13. Other: 07. Taiwan, ROC 98. Don't	PRC Dines Asia		iktata ear kadredreklok?  Grade Grade
P8. Does have difficulty in: Ewőr ke an abañ	ilo an:		h Grade h Grade
Insert appropriate code: 1. No difficulty at all 2. Some difficulties 3. A lot of difficult 4. Cannot do at all		<b>10.</b> 10 <sup>th</sup> Grade <b>12.</b> 12	<sup>th</sup> Grade <sup>th</sup> Grade, HS Diploma, GED
a. Seeing, even wearing glasses     b. Hearing, even with the use of hearing aid     c. Walking, climbing steps or use of arms     d. Remembering or concentrating  P9. What main language does speak at home?	Kajin ta eo ekkã an	Post-Secondary Education 13. Some College 14. Associate College - Occupa 15. Associate College - Academ 16. Bachelor's Degree (BA, AB, 17. Master's Degree (MA, MS, M 18. Professional School Degree 19. Doctorate Degree (PhD, Ed	nic Program BS) Med, MSW, MBA) (MD, DDS, LLB, JD)
kõjerbale imweo? (For small children, record the mother or caregiver.)		ISG#3: PERSONS 5 YEARS O	
<ol> <li>Marshallese</li> <li>English</li> <li>Other</li> </ol> 1 or 2, →GO TO P10		P16. Where did live 5 years ago? jokwe ie 5 iio emotlok?	Etan bukon eo ak ia eo ear
State Language: Language:		Atoll/Country:	( <b>→</b> G0 T0 ISG#4)

ISG#4: PERSONS 15 YEARS OF AGE AND OLDER	P27. Why did not look for work in the past seven days? Ebajet ke ear jab kapok an jerbal ilo raan ko jilijilimjuon rej jemlok lok?
P17. Does regularly (one or more a day)? Ekkå ke an (juon ak elloñ lok jen juon kattõn ilo juon raan)? (Read options below and enter	01. Still in School     06. Waiting for rehire/job       02. Believe no job available     07. Retired/Disabled
A. Smoke cigarettes or tobacco 1 Yes 2 No	03. Awaiting results of 08. Housekeeping previous job application
(includes pipes & cigars)?  B. Chew tobacco (includes 1 Yes 2 No	04. Temporary illness10. Other:05. Bad weather
cophenagen and other snuff)?	P28. Did earn income from any of the following sources in the past
C. Chew Betel nut (includes nut 1 Yes 2 No with tobacco)?	12 months? ear ke jerbal im elolo jãan ak jeramon jen men kein ilal iumin allon ko joñoul ruo rej jemlok? (Do not include remittances from abroad and domestic sources or income from home productions -
P18. Has ever been a regular (one or more a day)? enañin ke kar (juon ak előñ jen juon kattőn ilo juon raan)? <i>(Read options</i>	see H18 & A3). 1. Yes 2. No
below and enter relevant code.) Ask only where response to	A. Wages & Salaries
questions P17 (a,b,c) = 2.  A. Cigarettes or tobacco smoker 1 Yes 2 No	B. Net receipts from businesses/profession
(includes pipes & cigars)?	C. Commissions, tips, bonuses, allowances
B. Tobacco chewer (includes 1 Yes 2 No cophenagen and other snuff)?	D. Interests, dividends, net rental, royalty, income from
C. Betel nut chewer (includes nut 1 Yes 2 No with tobacco)?	estates
with topacco):	E. Social Security, retirement, survivor and disability pensions
P19. Did have any work in the past 7 days, either full-time or part- time? Ear wor ke an jerbal ak business ilo raan ko jilijimjuon rej jemlok lok? (Include work for cash pay, payment in kind, unpaid work	F. Other
in a family business and home production activities).  1. Yes (→GO TO P21)  2. No	P29. What was the total income for in the past 12 months from the
	above sources? Jete oran aolep jãān ak jeramõn ko ear loe ilo 12 allõñ ko rej jemlok?
P20. Did have a job or business that he/she did not work in the past seven days? Ear wor ke an jerbal ak business im ear jab jerbal ie ilo	\$,
raan ko jilijilimjuon rej jemlok? 1. Yes 2. No (→GO TO P25)	ISG#5: FEMALES 15-54 YEARS OF AGE
P21. What type of work/activity does usually do? Kain jerbal rõt eo ekkã an kõmmane:	F1. Has ever given birth, even if child died later? enañin ke kar
1. Work for pay - Employee (Private)	wőr nejin (bar bwini ajiri eo/ro emőj an/aer jako )?  1 Yes  2 No (→GO TO NEXT PERSON)
<ol> <li>Work for pay - Employee (Government)</li> <li>Self employed without any employee as defined in "4"</li> </ol>	F2. How many children were born alive to? Jete nejin
4. Employer in any family owned and operated farm/business (with one or more regular paid employees)	ajiri?
<ul><li>5. Volunteer work</li><li>6. Unpaid work in a family business</li></ul>	F3. How many of these children, by sex, are: Jete uwaan ajiri rein im rej: (Read out the options and record information in the
7. Producing goods (farm, fishing, handicrafts, etc.) mainly for sale 8. Producing goods (farm, fishing etc.) mainly for own consumption	corresponding box)  Males Females
<del></del>	Living
P22. How many hours did work in the past 7 days? Jete awa eo ear jerbal iumin raan ko jilijimjuon rej jemlok?	a.) In the household
a.) At paid job or business (Codes 1 to 6 above)	b.) Somewhere else in RMI
b.) At home production activities (Codes 7 & 8)	c.) Overseas
P23. What was's activity/occupation during the past seven days?	
E.g. Coconut farmer, fisherman, filing clerk, handicraft maker, nurse.	Died — — — —
Jerbal rőt eo an iumin raan ko jilijilimjuon rej jemlok? Einwőt ri- kawainini ke, ri-eñod ke, filing clerk ke, ri-amimono ke, nurs <u>e ke?</u>	
Please specify	F4. What is the date of birth of's last child born alive? Raan im iio in lõtak an ajiri eo ediktata nejin (including a child that may have died later. If less than 1 year old, enter code '000' for age.)
P24. What kind of business/industry did work in the past seven days? E.g. Coconut farming, fishing, handicrafts manufacturing, restaurant,	M M D D Y Y Y Y Age
office. Kain business ak jikin jerbal rőt eo ear jerbal ie lumin raan ko 7 rej jemlok lok?	
Please specify	F5. What is the sex of the last child born alive? Maan ke kõrã
(→GO TO P28)	diktata eo?  1. Male 2. Female
P25. Was available for work in the past seven days? ear ke bojak ak maroñ in jerbal ilo raan ko jilijilimjuon rej jemlok	F6. Is this child still alive? Ej mour wõt ke diktata eo?
1. Yes 2. No (→GO TO P28)	1. Yes 2. No
P26. Did look for work in the past seven days?	
ear ke kapok an jerbal ilo raan ko jilijilimjuon rej jemlok lok?  1. Yes (→GO TO P28)  2. No	Are there more people living here? If yes, continue with Person 2.

## **COMMENTS AND SUGGESTIONS**

#### TO BE FILLED AFTER COMPLETING INTERVIEW

INTERVIEWER'S OBSERVATIONS:		
Comments about respondents:		
Comments about specific questions:		
	<u> </u>	
Any other comments:		
SUPERVISOR'S OBSERVATIONS:		
SOF ERVISOR'S OBSERVATIONS.		
NAME OF CUREDWICOR	DATE	
NAME OF SUPERVISOR:	DATE:	
NAME OF SUPERVISOR:	DATE:	
	DATE:	
NAME OF SUPERVISOR: EDITOR'S OBSERVATIONS:	DATE:	
	DATE:	

### **Appendix B3**

### **Census questionnaire – Persons 11-20**



# Republic of the Marshall Islands 2011 CENSUS OF POPULATION & HOUSING



#### AUTHORITY AND CONFIDENTIALITY:

This census is being conducted by the RMI Economic Policy, Planning and Statistics Office, (EPPSO) as authorized under the Statistical Act of 1986. All information will be held strictly confidential.

Visit Number	1st Visit	2nd Visit	3rd	H. Er	numerator's Name:	A. Atoll:	T
Time-Interview started			Visit			B. Zone/Island/Village:	
Time-Interview ended				I. Re	spondent's Name:	C. Dwelling # (from map	):
Result of Visit						D. Household #	<del>       </del>
				J. Co	ntact Details:		
Result of Visit:						E. GPS Waypoint #:	
1. Complete 3. Not 2. Partial 4. Vac	At Home ant	5. Refusal					
CERTIFICATION: I he instructions.	reby certify	that the da	ta set forti	h were d	btained/reviewed by me per	sonally and in accordance v	with the
Signature of Surveyor	Date C	Completed	_	Si	gnature of Supervisor	Date Reviewed	
	sually lives commates, forces.  It temporarily the stay here a heed Forces will be marked for to originate schools be here most commewhere eacher home where the name of eachers.	here such as oster children, away on a l. while attending no live here, on April 3 <sup>rd</sup> 20 low the college of the week will se. o were staying	s family me roomers, be business of college.  111. be level. hile working here last we usually resi	embers, parders, trip, on even if eek.	<ul> <li>Persons who are away in at a nursing home.</li> <li>College students who live s</li> <li>Persons in the Armed Force</li> </ul>	omewhere else. In institution such as a prison, momewhere else while attending as who live somewhere else. It is a common to the week while April 3 <sup>rd</sup> 2011.	college. working.
name, and middle FIRST & LA		ach person a	nd gender	(1 = Mai SEX	es; 2 = Females) of person. FIRST & LAST N	IAME	SEX
11.				SEA	16.		SEA
12.					17.		
13.					18.		
14.					19.		
15.					20.		
		Total Pi	ERSONS	in this	 	1	1
		Total M	ALES in	this ho	7 17	j	
CPH FORM 2a - Continu	ation Form	Total F	EMALES	in this	household = [ ][	FORM#	OF

Person 11 POPULATION	QUESTIONS Person 11
First name:	P10. Where was born? la eo ar lõtak?
P1. Person #11 01. Head 09. Father/Mother 02. Spouse/partner 10. Brother/Sister 03. Natural Child 11. Father-in-Law/ 04. Adopted Child Mother-in-Law 05. Grandchild 12. Brother-in-Law / 06. Nephew/niece Sister-in-Law/ 07. Stepson/Stepdaughter 08. Son-in-Law/ Daughter-in-Law 14. Other, Non-Relatives	1. RMI 2. Other Countries  Atoll/Country:
P2. Where did sleep on the night of Sunday, 3 <sup>rd</sup> April 2011? Ia eo ear kiki ie boñin Sunday, 3 <sup>rd</sup> April 2011?  1. Same Household 2. Other household within the same Atoll/Island 3. Different Atoll/Island 4. Foreign Country  State where slept at on Sunday, 3 <sup>rd</sup> April 2011: Likit ia ear kiki ie bonin Sunday, 3 <sup>rd</sup> April 2011:	ISG#2: PERSONS 3 YEARS OF AGE AND OVER  FOR PERSONS 3 OR 4 YEARS OF AGE, →GO TO P13  P12. Can read, write with understanding a simple sentence in any language? emaroñ ke read, jeje im melele juon sentence llo jabrewôt kain kajin?  1. Yes 2. No (→GO TO P13)
Atoll/Country:	In what language? Ilo Kajin rõt?
P3. Is male or female? Emmaan ke kõrā?  1. Male 2. Female  P4. What is date of birth and age? Ear lõtak ñaat im jete an iio? (If	English? 1. Yes 2. No Other:
P5. What is's marital status?  1. Never Married 2. Legally Married 3. Common-law/live-in	P13. Is currently enrolled in a school or pursuing any other form of education or training? ej bed ke ilo jikuul ak ilo jabrewôt kain burokram in bukôt jelalokjen ak ilo burokram in kaminene ko?  1. Yes  2. No (→GO TO P15)  P14. What grade or level or training is enrolled? Kain jikuul ak burokram in bukôt jelalokjen ak kaminene rôt eo ej bed ie?
P6. What is's religious affiliation? Kabuñ ta eo an? (For a young child, record the religion of the parents)  10. United Church of Christ  10. Roman Catholic  10. SDA  10. Assembly of God  10. BNJ  10. Jehovah's Witnesses  10. Other:  10. Other:  10. Reformed Congregational Church  10. Refused	1. Preschool/Nursery 2. Kindergarten 3. Elementary 4. Secondary 5. Associate College (Academic/Occupational) 6. Undergraduate Years 7. Graduate Years or Professional School 8. Vocational Training (formal/informal) 9 Other:
P7. What country is a citizen of? Armij in ia in? 01. Marshall Islands 02. FSM 09. Japan 03. Palau 10. Philippines 04. Kiribati 11. Other Asia 05. Tuvalu 12. USA 06. Other Pacific Islands 13. Other: 07. Taiwan, ROC 98. Don't Know P8. Does have difficulty in: Ewőr ke an abañ ilo an: Insert appropriate code: 1. No difficulty at all 2. Some difficulties 3. A lot of difficulties 4. Cannot do at all	P15. What level of educational attainment has successfully completed? Class ak grade ta eo eliktata ear kadredreklok?  30. Never been to school 31. Preschool/Nursery 32. Kindergarten  Primary School 01. 1st Grade 02. 2nd Grade 04. 2nd Grade 05. 5th Grade 06. 6th Grade 07. 7th Grade 08. 8th Grade 09. 4th Grade 09. 8th Grade 09. 9th Grade 10. 10th Grade 11. 11th Grade 12. 12th Grade, HS Diploma, GED
a. Seeing, even wearing glasses b. Hearing, even with the use of hearing aid c. Walking, climbing steps or use of arms d. Remembering or concentrating	<ol> <li>Some College</li> <li>Associate College - Occupational Program</li> <li>Associate College - Academic Program</li> <li>Bachelor's Degree (BA, AB, BS)</li> <li>Master's Degree (MA, MS, Med, MSW, MBA)</li> <li>Professional School Degree (MD, DDS, LLB, JD)</li> </ol>
P9. What main language does speak at home? Kajin ta eo ekkã an kõjerbale imweo? (For small children, record the language of the mother or caregiver.)	19. Doctorate Degree (PhD, EdD)  ISG#3: PERSONS 5 YEARS OF AGE AND OLDER
<ol> <li>Marshallese</li> <li>English</li> <li>Other</li> </ol>	P16. Where did live 5 years ago? Etan bukon eo ak ia eo ear jokwe ie 5 iio emotlok?
State Language: Language:	Atoll/Country: (→G0 T0 ISG#4)

P17. Does regularly (one or more a day)? Ekkå ke an (juon ak elloñ lok jen juon kattôn ilo juon raan)? (Read options below and enter relevant code.)  A. Smoke cigarettes or tobacco 1 Yes 2 No (includes pipes & cigars)?	ear jab kapok an jerbal ilo raan ko jilijilimjuon rej jemlok lok?  10. Still in School  10. Still in School  10. Retired/Disabled  10. Other:  10. Other:
B. Chew tobacco (includes 1 Yes 2 No cophenagen and other snuff)?  C. Chew Betel nut (includes nut 1 Yes 2 No with tobacco)?	P28. Did earn income from any of the following sources in the past 12 months? ear ke jerbal im elolo jãan ak jeramon jen men kein ilal iumin alloñ ko joñoul ruo rej jemlok? (Do not include remittances from abroad and domestic sources or income from home productions - see H18 & A3).
P18. Has ever been a regular (one or more a day)? enañin ke kar (juon ak elōñ jen juon kattōn ilo juon raan)? <i>(Read options</i>	1. Yes 2. No A. Wages & Salaries
below and enter relevant code.) Ask only where response to questions P17 (a,b,c) = 2.	B. Net receipts from businesses/profession
A. Cigarettes or tobacco smoker 1 Yes 2 No	C. Commissions, tips, bonuses, allowances
(includes pipes & cigars)?  B. Tobacco chewer (includes 1 Yes 2 No	D. Interests, dividends, net rental, royalty, income from
cophenagen and other snuff)?  C. Betel nut chewer (includes nut 1 Yes 2 No	estates
with tobacco)?	E. Social Security, retirement, survivor and disability pensions
P19. Did have any work in the past 7 days, either full-time or part-	F. Other
time? Ear wor ke an jerbal ak business ilo raan ko jilijimjuon rej jemlok lok? (Include work for cash pay, payment in kind, unpaid work in a family business and home production activities).  1. Yes (→GO TO P21)  2. No	P29. What was the total income for in the past 12 months from the above sources? Jete oran aolep jãan ak jeramon ko ear loe ilo 12 allon ko rej jemlok?
P20. Did have a job or business that he/she did not work in the past seven days? Ear wor ke an jerbal ak business im ear jab jerbal ie ilo raan ko jilijilimjuon rej jemlok?  1. Yes  2. No (→GO TO P25)	ISG#5: FEMALES 15-54 YEARS OF AGE
P21. What type of work/activity does usually do? Kain jerbal rõt eo ekkā an kōmmane:  1. Work for pay - Employee (Private)  2. Work for pay - Employee (Government)  3. Self employed without any employee as defined in "4"  4. Employer in any family owned and operated farm/business (with one or more regular paid employees)  5. Volunteer work  6. Unpaid work in a family business  7. Producing goods (farm, fishing, handicrafts, etc.) mainly for sale  8. Producing goods (farm, fishing etc.) mainly for own consumption	F1. Has ever given birth, even if child died later? enañin ke kar wör nejin (bar bwini ajiri eo/ro emōj an/aer jako )?  1 Yes 2 No (→GO TO NEXT PERSON)  F2. How many children were born alive to? Jete nejin ajiri?  F3. How many of these children, by sex, are: Jete uwaan ajiri rein im rej: (Read out the options and record information in the corresponding box)  Males Females  Living
P22. How many hours did work in the past 7 days? Jete awa eo ear jerbal iumin raan ko jilijimjuon rej jemlok?	a.) In the household — — — — — — — — b.) Somewhere else in RMI — — — — — — — — — — — — — — — — — — —
a.) At paid job or business (Codes 1 to 6 above)	c.) Overseas
b.) At home production activities (Codes 7 & 8)	
P23. What was's activity/occupation during the past seven days? E.g. Coconut farmer, fisherman, filing clerk, handicraft maker, nurse. Jerbal rõt eo an iumin raan ko jilijilimjuon rej jemlok? Einwõt ri- kawainini ke, ri-eñod ke, filing clerk ke, ri-amimono ke, nurse ke?	Total  F4. What is the date of birth of's last child born alive? Raan im iio
Please specify	in lõtak an ajiri eo ediktata nejin (including a child that may have died later. If less than 1 year old, enter code '000' for age.)
P24. What kind of business/industry did work in the past seven days? E.g. Coconut farming, fishing, handicrafts manufacturing, restaurant, office. Kain business ak jikin jerbal rõt eo ear jerbal ie lumin raan ko 7 rej jemlok lok?	M M D D Y Y Y Y Age
Please specify	F5. What is the sex of the last child born alive? Maan ke kõrã diktata eo?  1. Male 2. Female
P25. Was available for work in the past seven days? ear ke bojak ak maroñ in jerbal ilo raan ko jilijilimjuon rej jemlok  1. Yes 2. No (→GO TO P28)	F6. Is this child still alive? Ej mour wôt ke diktata eo?  1. Yes 2. No
P26. Did look for work in the past seven days? ear ke kapok an jerbal ilo raan ko jilijilimjuon rej jemlok lok?  1. Yes (→GO TO P28)  2. No	Are there more people living here? If yes, continue with Person 2.

Person 12	POPULATION QU	ESTIONS	Person 12
First name:		10. Where was born? Ia eo ar Iõ RMI 2. Other Count	
P1. Person #12 02. Spouse/partner 03. Natural Child 04. Adopted Child 05. Grandchild 06. Grandchild 07. Person #12 09. Father/Mother 10. Brother/Sister 11. Father-in-Law/ Mother-in-Law/		oll/Country:  ISG#1: PERSONS 1 YEARS OF	( <b>→</b> GO TO ISG#1)
06.Nephew/niece12.Brother-in-Law /07.Stepson/StepdaughterSister-in-Law /08.Son-in-Law /13.Other RelativesDaughter-in-Law14.Other, Non-Relative	jo es	11. Where did live 1 year ago? E kwe ie 1 iio emotlok?	
P2. Where did sleep on the night of Sunday, 3 <sup>rd</sup> ear kiki ie boñin Sunday, 3 <sup>rd</sup> April 2011?  1. Same Household 2. Other household within the same Atoll/Island 3. Different Atoll/Island 4. Foreign Country	April 2011? la eo	ISG#2: PERSONS 3 YEARS OF  FOR PERSONS 3 OR 4 YEAR.  2. Can read, write with underst	AGE AND OVER  S OF AGE, →GO TO P13
State where slept at on Sunday, 3 <sup>rd</sup> April 2011: Likit ia ear kiki ie bonin Sunday, 3 <sup>rd</sup> April 2011: Atoll/Country:	la	nguage? emaroñ ke read, jeje im o jabrewôt kain kajin? 1. Yes 2. No (→GO TO P	melele juon sentence
P3. ls male or female? Emmaan ke kõrä?  1. Male 2. Female		what language? Ilo Kajin rõt?  nglish? 1. Yes 2. No	
P4. What is date of birth and age? Ear lōtak ñaa: less than 1 year old, record code '000' for age)  M M D D Y Y Y Y		:her:	
P5. What is's marital status?  1. Never Married	n? (For a young s 3. 4.	Kindergarten Elementary 6. Secondary 7. Secondary 7. Secondary 7. Secondary 6. Secondary 7. Seco	e ilo jikuul ak ilo jabrewõt kain urokram in kaminene ko? [5] s enrolled? Kain jikuul ak
98. Refused  P7. What country is a citizen of? Armij in ia in? 01. Marshall Islands 02. FSM 09. Japan 03. Palau 10. Philippin 04. Kiribati 11. Other As 05. Tuvalu 12. USA 06. Other Pacific Islands 07. Taiwan. ROC 98. Don't Kn P8. Does have difficulty in: Ewőr ke an abañ il Insert appropriate code: 1. No difficulty at all 2. Some difficulties 4. Cannot do at all	Prowoo o an:	Other:  15. What level of educational attain impleted? Class ak grade ta eo eliki 30. Never been to school 31. Preschool/Nursery 32. Kindergarten imary School  01. 1st Grade 05. 5th 02. 2nd Grade 06. 6th 02. 2nd Grade 07. 7th 04. 4th Grade 08. 8th 05. condary School  09. 9th Grade 11. 11th 09. 9th Grade 11. 12th 10. 10th Grade 12. 12th	ment has successfully cata ear kadredreklok?  Grade Grade Grade Grade Grade Grade
a. Seeing, even wearing glasses b. Hearing, even with the use of hearing aid c. Walking, climbing steps or use of arms d. Remembering or concentrating	Po	ost-Secondary Education 13. Some College 14. Associate College - Occupation 15. Associate College - Academic	onal Program Program
P9. What main language does speak at home? Ka köjerbale imweo? (For small children, record the la mother or caregiver.)		<ul> <li>16. Bachelor's Degree (BA, AB, B</li> <li>17. Master's Degree (MA, MS, Me</li> <li>18. Professional School Degree (M</li> <li>19. Doctorate Degree (PhD, EdD)</li> </ul>	d, MSW, MBA) MD, DDS, LLB, JD)
1. Marshallese 2. English 3. Other		ISG#3: PERSONS 5 YEARS OF  16. Where did live 5 years ago? E	
State Language: Language:		kwe ie 5 iio emotlok? oll/Country:	( <b>→</b> GO TO ISG#4)

P17. Does regularly (one or more a day)? Ekkã ke an (juon ak elloñ lok jen juon kattõn ilo juon raan)? (Read options below and enter relevant code.)	P27. Why did not look for work in the past seven days? Ebajet ke ear jab kapok an jerbal ilo raan ko jilijilimjuon rej jemlok lok? 01. Still in School 06. Waiting for rehire/job
A. Smoke cigarettes or tobacco 1 Yes 2 No (includes pipes & cigars)?	02. Believe no job available 07. Retired/Disabled 03. Awaiting results of 08. Housekeeping
B. Chew tobacco (includes 1 Yes 2 No cophenagen and other snuff)?	previous job application  O4. Temporary illness  10. Other:
C. Chew Betel nut (includes nut 1 Yes 2 No with tobacco)?	P28. Did earn income from any of the following sources in the past
P18. Has ever been a regular (one or more a day)? enañin ke	12 months? ear ke jerbal im elolo jããn ak jeramôn jen men kein ilal iumin allôñ ko joñoul ruo rej jemlok? (Do not include remittances
kar (juon ak elõñ jen juon kattõn ilo juon raan)? <i>(Read options below and enter relevant code.)</i> <b>Ask only where response to</b>	from abroad and domestic sources or income from home productions - see H18 & A3).
questions P17 $(a,b,c) = 2$ .	1. Yes 2. No
A. Cigarettes or tobacco smoker 1 Yes 2 No (includes pipes & cigars)?	A. Wages & Salaries
B. Tobacco chewer (includes 1 Yes 2 No cophenagen and other snuff)?	B. Net receipts from businesses/profession
C. Betel nut chewer (includes nut 1 Yes 2 No	C. Commissions, tips, bonuses, allowances
with tobacco)?	D. Interests, dividends, net rental, royalty, income from estates
P19. Did have any work in the past 7 days, either full-time or part- time? Ear wõr ke an jerbal ak business ilo raan ko jilijimjuon rej	E. Social Security, retirement, survivor and disability pensions
jemlok lok? (Include work for cash pay, payment in kind, unpaid work in a family business and home production activities).	F. Other
1. Yes (→GO TO P21) 2. No	P29. What was the total income for in the past 12 months from the
P20. Did have a job or business that he/she did not work in the past seven days? Ear wor ke an jerbal ak business im ear jab jerbal ie ilo	above sources? Jete oran aolep jããn ak jeramôn ko ear loe ilo 12 allôñ ko rej jemlok?
raan ko jilijilimjuon rej jemlok?  1. Yes  2. No (→GO TO P25)	\$,
P21. What type of work/activity does usually do? Kain jerbal rõt eo	ISG#5: FEMALES 15-54 YEARS OF AGE
ekkā an kōmmane:  1. Work for pay - Employee (Private)	F1. Has ever given birth, even if child died later? enañin ke kar
<ol> <li>Work for pay - Employee (Government)</li> <li>Self employed without any employee as defined in "4"</li> </ol>	wõr nejin (bar bwini ajiri eo/ro emõj an/aer jako )? 1 Yes 2 No (→GO TO NEXT PERSON)
4. Employer in any family owned and operated farm/business (with one or more regular paid employees)	
5. Volunteer work 6. Unpaid work in a family business	F2. How many children were born alive to? Jete nejin ajiri?
<ul> <li>7. Producing goods (farm, fishing, handicrafts, etc.) mainly for sale</li> <li>8. Producing goods (farm, fishing etc.) mainly for own consumption</li> </ul>	F3. How many of these children, by sex, are: Jete uwaan ajiri rein im rej: (Read out the options and record information in the
P22. How many hours did work in the past 7 days? Jete awa eo ear jerbal iumin raan ko jilijimjuon rej jemlok?	corresponding box) Males Females Living
a.) At paid job or business (Codes 1 to 6 above)	a.) In the household —— —— ——
b.) At home production activities (Codes 7 & 8)	b.) Somewhere else in RMI
P23. What was's activity/occupation during the past seven days?	c.) Overseas
E.g. Coconut farmer, fisherman, filing clerk, handicraft maker, nurse.  Jerbal rõt eo an iumin raan ko jilijilimjuon rej jemlok? Einwõt ri-	
kawainini ke, ri-eñod ke, filing clerk ke, ri-amimono ke, nurse ke?	
Please specify	Total
P24. What kind of business/industry did work in the past seven days? E.g. Coconut farming, fishing, handicrafts manufacturing, restaurant, office, Kain business ak jikin jerbal rôt eo, ear jerbal ie	F4. What is the date of birth of's last child born alive? Raan im iio in lõtak an ajiri eo ediktata nejin (including a child that may have died later. If less than 1 year old, enter code '000' for age.)
lumin raan ko 7 rej jemlok lok?	M M D D Y Y Y Y Age
Please specify(→GO TO P28)	
P25. Was available for work in the past seven days?	F5. What is the sex of the last child born alive? Maan ke kõrã diktata eo?
ear ke bojak ak maroñ in jerbal ilo raan ko jilijilimjuon rej jemlok 1. Yes 2. No (→GO TO P28)	1. Male 2. Female
P26. Did look for work in the past seven days?	F6. Is this child still alive? Ej mour wõt ke diktata eo?
ear ke kapok an jerbal ilo raan ko jilijilimjuon rej jemlok lok?	1. Yes 2. No
1. Yes (→GO TO P28) 2. No	Are there more people living here? If yes, continue with Person 2.
	:

Person 13	POPULATION (	QUESTIONS	Person 13
First name:		P10. Where was born? la eo ar lőtak? 1. RMI 2. Other Countries	
P1. Person #13  02. Spouse/partner 03. Natural Child 04. Adopted Child 05. Grandchild 06. Nephew/niece 07. Stepson/Stepdaughter 08. Son-in-Law/ Daughter-in-Law 10. Pather/Mother 10. Brother/Sister 11. Father-in-Law/ Mother-in-Law/ 12. Brother-in-Law/ Sister-in-Law/ 13. Other Relatives 14. Other, Non-Relatives		Atoll/Country:	AND OVER
P2. Where did sleep on the night of Sunday, 3 <sup>rd</sup> Apear kiki ie boñin Sunday, 3 <sup>rd</sup> April 2011?  1. Same Household 2. Other household within the same Atoll/Island 3. Different Atoll/Island 4. Foreign Country	oril 2011? la eo	ISG#2: PERSONS 3 YEARS OF AGE AND FOR PERSONS 3 OR 4 YEARS OF A	ND OVER AGE, →GO TO P13
State where slept at on Sunday, 3 <sup>rd</sup> April 2011: Likit ia ear kiki ie bonin Sunday, 3 <sup>rd</sup> April 2011: Atoll/Country:		P12. Can read, write with understanding language? emaroñ ke read, jeje im melele llo jabrewőt kain kajin?  1. Yes 2. No (→GO TO P13)	
P3. Is male or female? Emmaan ke kõrã? 1. Male 2. Female  P4. What is date of birth and age? Ear lõtak ñaat ii	m icts an iis? //f	In what language? Ilo Kajin rõt?  English? 1. Yes 2. No	
less than 1 year old, record code '000' for age)  M M D D Y Y Y Y	Age	Other:  P13. Is currently enrolled in a school or p	oursuing any other form of
P5. What is's marital status?  1. Never Married	? (For a young	education or training? ej bed ke ilo jil burokram in buköt jelalokjen ak ilo burokram 1. Yes 2. No (→GO TO P15)  P14. What grade or level or training is enr burokram in buköt jelalokjen ak kaminene ri 1. Preschool/Nursery 5. Associat 2. Kindergarten (Acac 3. Elementary 6. Undergr 4. Secondary 7. Graduat Profe 8. Vocation	kuul ak ilo jabrewöt kain m in kaminene ko?  folled? Kain jikuul ak öt eo ej bed ie? tee College demic/Occupational) raduate Years tee Years or essional School nal Training nal/informal)
P7. What country is a citizen of? Armij in ia in?  11. Marshall Islands 12. FSM 13. Palau 14. Kiribati 15. Tuvalu 15. Tuvalu 16. Other Pacific Islands 17. Taiwan. ROC 18. Does have difficulty in: Ewör ke an abañ ilo a lnsert appropriate code: 1. No difficulty at all 2. Some difficulties 2. Some difficulties 4. Cannot do at all 2. Walking, climbing steps or use of arms 4. Remembering or concentrating	<u> </u>	Post-Secondary Education 13. Some College 14. Associate College - Occupational Pro 15. Associate College - Academic Prograt 16. Bachelor's Degree (BA, AB, BS) 17. Master's Degree (MA, MS, Med, MSW,	ear kadredreklok?  HS Diploma, GED  gram  m
P9. What main language does speak at home? Kaji kõjerbale imweo? (For small children, record the lang mother or caregiver.)  1. Marshallese ☐ 1 or 2, → GO TO P10		18. Professional School Degree (MD, DDS 19. Doctorate Degree (PhD, EdD)  ISG#3: PERSONS 5 YEARS OF AGE A	
<ol> <li>English</li> <li>Other</li> </ol> State Language:		P16. Where did live 5 years ago? Etan buk jokwe ie 5 iio emotlok?	kon eo ak ia eo ear
Language:		Atoll/Country:	( <b>→</b> GO TO ISG#4)

ISG#4: PERSONS 15 YEARS OF AGE AND OLDER	P27. Why did not look for work in the past seven days? Ebajet ke ear jab kapok an jerbal ilo raan ko jilijilimjuon rej jemlok lok?  01. Still in School  06. Waiting for rehire/job
P17. Does regularly (one or more a day)? Ekkå ke an (juon ak elloñ lok jen juon kattôn ilo juon raan)? (Read options below and enter relevant code.)	02. Believe no job available 03. Awaiting results of previous job application  04. Waiting for feitile/job  07. Retired/Disabled 08. Housekeeping
A. Smoke cigarettes or tobacco 1 Yes 2 No (includes pipes & cigars)?	04. Temporary illness10. Other:05. Bad weather
B. Chew tobacco (includes 1 Yes 2 No cophenagen and other snuff)?	P28. Did earn income from any of the following sources in the past
C. Chew Betel nut (includes nut 1 Yes 2 No with tobacco)?	12 months? ear ke jerbal im elolo jãān ak jeramõn jen men kein ilal iumin allõñ ko joñoul ruo rej jemlok? (Do not include remittances from abroad and domestic sources or income from home productions - see H18 & A3).
P18. Has ever been a regular (one or more a day)? enañin ke kar (juon ak előñ jen juon kattőn ilo juon raan)? <i>(Read options</i>	1. Yes 2. No A. Wages & Salaries
below and enter relevant code.) Ask only where response to questions P17 $(a,b,c) = 2$ .	B. Net receipts from businesses/profession
A. Cigarettes or tobacco smoker 1 Yes 2 No (includes pipes & cigars)?	C. Commissions, tips, bonuses, allowances
B. Tobacco chewer (includes 1 Yes 2 No cophenagen and other snuff)?	D. Interests, dividends, net rental, royalty, income from estates
C. Betel nut chewer (includes nut 1 Yes 2 No with tobacco)?	E. Social Security, retirement, survivor and disability pensions
P19. Did have any work in the past 7 days, either full-time or part- time? Ear wõr ke an jerbal ak business ilo raan ko jilijimjuon rej	F. Other
jemlok lok? (Include work for cash pay, payment in kind, unpaid work in a family business and home production activities).  1. Yes (→GO TO P21)  2. No	P29. What was the total income for in the past 12 months from the above sources? Jete oran aolep jãan ak jeramon ko ear loe ilo 12 allon ko rej jemlok?
P20. Did have a job or business that he/she did not work in the past seven days? Ear wor ke an jerbal ak business im ear jab jerbal ie ilo raan ko jilijilimjuon rej jemlok?  1. Yes  2. No (→GO TO P25)	ISG#5: FEMALES 15-54 YEARS OF AGE
P21. What type of work/activity does usually do? Kain jerbal rõt eo ekkä an kõmmane:  1. Work for pay - Employee (Private)  2. Work for pay - Employee (Government)  3. Self employed without any employee as defined in "4"  4. Employer in any family owned and operated farm/business (with one or more regular paid employees)  5. Volunteer work	F1. Has ever given birth, even if child died later? enañin ke kar wôr nejin (bar bwini ajiri eo/ro emôj an/aer jako)?  1 Yes 2 No (→GO TO NEXT PERSON)  F2. How many children were born alive to? Jete nejin ajiri?  F3. How many of these children, by sex, are: Jete uwaan ajiri rein im rej: (Read out the options and record information in the
<ul> <li>6. Unpaid work in a family business</li> <li>7. Producing goods (farm, fishing, handicrafts, etc.) mainly for sale</li> <li>8. Producing goods (farm, fishing etc.) mainly for own consumption</li> </ul>	corresponding box) Males Females Living
P22. How many hours did work in the past 7 days? Jete awa eo ear jerbal iumin raan ko jilijimjuon rej jemlok?	a.) In the household
a.) At paid job or business (Codes 1 to 6 above)	c.) Overseas
b.) At home production activities (Codes 7 & 8)	
P23. What was's activity/occupation during the past seven days? E.g. Coconut farmer, fisherman, filing clerk, handicraft maker, nurse. Jerbal rõt eo an iumin raan ko jilijilimjuon rej jemlok? Einwõt ri- kawainini ke, ri-eñod ke, filing clerk ke, ri-amimono ke, nurse ke?	Total  F4. What is the date of birth of's last child born alive? Raan im iio
Please specify	in lotak an ajiri eo ediktata nejin (including a child that may have died later. If less than 1 year old, enter code '000' for age.)
P24. What kind of business/industry did work in the past seven days? E.g. Coconut farming, fishing, handicrafts manufacturing, restaurant, office. Kain business ak jikin jerbal rõt eo ear jerbal ie lumin raan ko 7 rej jemlok lok?	M M D D Y Y Y Y Age
Please specify(→GO TO P28)	F5. What is the sex of the last child born alive? Maan ke kõrã diktata eo?  1. Male 2. Female
P25. Was available for work in the past seven days? ear ke bojak ak maroñ in jerbal ilo raan ko jilijilimjuon rej jemlok  1. Yes 2. No (→GO TO P28)	F6. Is this child still alive? Ej mour wőt ke diktata eo?  1. Yes 2. No
P.26. Did look for work in the past seven days? ear ke kapok an jerbal ilo raan ko jilijilimjuon rej jemlok lok?  1. Yes (→GO TO P28)  2. No	Are there more people living here? If yes, continue with Person 2.

Person 14	POPULATION QUESTION	S Person 14
First name:	P10. Where w	ras born? la eo ar lőtak?  2. Other Countries
P1. Person #14 02. Spouse/partner 03. Natural Child 04. Adopted Child 05. Grandchild 06. Wother-in-Law		PERSONS 1 YEARS OF AGE AND OVER
<ul> <li>06. Nephew/niece</li> <li>07. Stepson/Stepdaughter</li> <li>08. Son-in-Law/</li> <li>Daughter-in-Law</li> <li>13. Other Relatives</li> <li>14. Other, Non-Relatives</li> </ul>	jokwe ie 1 iio	
P2. Where did sleep on the night of Sunday, 3 <sup>rd</sup> A ear kiki ie boñin Sunday, 3 <sup>rd</sup> April 2011?  1. Same Household 2. Other household within the same Atoll/Island 3. Different Atoll/Island 4. Foreign Country	Pril 2011? la eo    ISG#2: F   FOR PER	PERSONS 3 YEARS OF AGE AND OVER  SONS 3 OR 4 YEARS OF AGE, →GO TO P13
State where slept at on Sunday, 3 <sup>rd</sup> April 2011: Likit ia ear kiki ie bonin Sunday, 3 <sup>rd</sup> April 2011:	language? e Ilo jabrewõt k	ead, write with understanding a simple sentence in any emaron ke read, jeje im melele juon sentence ain kajin? Yes 2. No (→GO TO P13)
Atoll/Country:	In what langua	age? Ilo Kajin rõt?
P3. Is male or female? Emmaan ke kõrã? 1. Male 2. Female	English?	1. Yes 2. No
P4. What is date of birth and age? Ear lotak ñaat less than 1 year old, record code '000' for age)  M M D D Y Y Y Y	,,,	
P5. What is's marital status?  1. Never Married	education or burokram in b. 1. Yes  P14. What graburokram in b. 1. Preschool/2. Kindergart. 3. Elementary. 4. Secondary  9 Other:	6. Undergraduate Years 7. Graduate Years or Professional School 8. Vocational Training (formal/informal)
P7. What country is a citizen of? Armij in ia in?  O1. Marshall Islands O2. FSM O9. Japan O3. Palau O4. Kiribati O5. Tuvalu O6. Other Pacific Islands O7. Taiwan, ROC O7. Taiwan, ROC O8. Cher Pacific Islands O8. China, PR O9. Japan O9. Philippine O1. USA O6. Other Pacific Islands O7. Taiwan, ROC O8. Does have difficulty in: Ewör ke an abañ ilo Insert appropriate code:  1. No difficulty at all O8. China, PR O9. Japan O1. Other Asia	completed? C 30. Nev 31. Pres 32. Kinc Primary Schor 01. 1st G 02. 2nd G	ol rade 05. 5 <sup>th</sup> Grade irade 06. 6 <sup>th</sup> Grade rade 07. 7 <sup>th</sup> Grade rade 08. 8 <sup>th</sup> Grade rade 11. 11 <sup>th</sup> Grade frade 12. 12 <sup>th</sup> Grade Grade 12. 12 <sup>th</sup> Grade, HS Diploma, GED
b. Hearing, even with the use of hearing aid	13. Some	College
c. Walking, climbing steps or use of arms		ciate College - Occupational Program ciate College - Academic Program
d. Remembering or concentrating	<b>16.</b> Bach	elor's Degree (BA, AB, BS) er's Degree (MA, MS, Med, MSW, MBA)
P9. What main language does speak at home? Ka kõjerbale imweo? (For small children, record the lan mother or caregiver.)	jin ta eo ekkã an 18. Profe 19. Doct	essional School Degrée (MD, DDS, LLB, JD) orate Degree (PhD, EdD)
<ol> <li>Marshallese</li> <li>English</li> <li>Other</li> </ol>		id live 5 years ago? Etan bukon eo ak ia eo ear emotlok?
State Language: Language:		( <b>→</b> GO TO ISG#4)

ISG#4: PERSONS 15 YEARS OF AGE AND OLDER	P27. Why did not look for work in the past seven days? Ebajet ke ear jab kapok an jerbal ilo raan ko jilijilimjuon rej jemlok lok?
P17. Does regularly (one or more a day)? Ekkå ke an (juon ak elloñ lok jen juon kattôn ilo juon raan)? (Read options below and enter relevant code.)	01. Still in School 02. Believe no job available 03. Awaiting results of previous job application 04. Waiting for rehire/job 07. Retired/Disabled 08. Housekeeping
A. Smoke cigarettes or tobacco 1 Yes 2 No (includes pipes & cigars)?	04. Temporary illness   10. Other:     05. Bad weather
B. Chew tobacco (includes 1 Yes 2 No cophenagen and other snuff)?	P28. Did earn income from any of the following sources in the past 12 months? ear ke jerbal im elolo jään ak jeramõn jen men kein
C. Chew Betel nut (includes nut 1 Yes 2 No with tobacco)?	ilal iumin allõñ ko joñoul ruo rej jemlok? (Do not include remittances from abroad and domestic sources or income from home productions - see H18 & A3).
P18. Has ever been a regular (one or more a day)? enañin ke kar (juon ak előñ jen juon kattőn ilo juon raan)? <i>(Read options</i>	1. Yes 2. No A. Wages & Salaries
below and enter relevant code.) Ask only where response to questions P17 $(a,b,c) = 2$ .	B. Net receipts from businesses/profession
A. Cigarettes or tobacco smoker 1 Yes 2 No (includes pipes & cigars)?	C. Commissions, tips, bonuses, allowances
B. Tobacco chewer (includes 1 Yes 2 No cophenagen and other snuff)?	D. Interests, dividends, net rental, royalty, income from estates
C. Betel nut chewer (includes nut 1 Yes 2 No with tobacco)?	E. Social Security, retirement, survivor and disability pensions
P19. Did have any work in the past 7 days, either full-time or part- time? Ear wõr ke an jerbal ak business ilo raan ko jilijimjuon rej	F. Other
jemlok lok? (Include work for cash pay, payment in kind, unpaid work in a family business and home production activities).  1. Yes (→GO TO P21)  2. No	P29. What was the total income for in the past 12 months from the above sources? Jete oran aolep jãan ak jeramon ko ear loe ilo 12 allon ko rej jemlok?
P20. Did have a job or business that he/she did not work in the past seven days? Ear wõr ke an jerbal ak business im ear jab jerbal ie ilo	,,
raan ko jilijilimjuon rej jemlok? 1. Yes 2. No (→GO TO P25)	ISG#5: FEMALES 15-54 YEARS OF AGE
P21. What type of work/activity does usually do? Kain jerbal rõt eo ekkä an kõmmane:  1. Work for pay - Employee (Private)  2. Work for pay - Employee (Government)  3. Self employed without any employee as defined in "4"	F1. Has ever given birth, even if child died later? enañin ke kar wör nejin (bar bwini ajiri eo/ro emőj an/aer jako )?  1 Yes  2 No (→GO TO NEXT PERSON)  F2. How many children were born alive to? Jete nejin ajiri?
<ol> <li>Employer in any family owned and operated farm/business (with one or more regular paid employees)</li> <li>Volunteer work</li> <li>Unpaid work in a family business</li> <li>Producing goods (farm, fishing, handicrafts, etc.) mainly for sale</li> <li>Producing goods (farm, fishing etc.) mainly for own consumption</li> </ol>	F3. How many of these children, by sex, are: Jete uwaan ajiri rein im rej: (Read out the options and record information in the corresponding box)  Males Females  Living
P22. How many hours did work in the past 7 days? Jete awa eo ear jerbal iumin raan ko jilijimjuon rej jemlok?	a.) In the household
a.) At paid job or business (Codes 1 to 6 above)	c.) Overseas
b.) At home production activities (Codes 7 & 8)	
P23. What was's activity/occupation during the past seven days? E.g. Coconut farmer, fisherman, filing clerk, handicraft maker, nurse. Jerbal röt eo an iumin raan ko jilijilimjuon rej jemlok? Einwöt ri-kawainini ke, ri-eñod ke, filing clerk ke, ri-amimono ke, nurse ke?	Total  F4. What is the date of birth of's last child born alive? Raan im iio
Please specify	in lotak an ajiri eo ediktata nejin (including a child that may have died later. If less than 1 year old, enter code '000' for age.)
P24. What kind of business/industry did work in the past seven days? E.g. Coconut farming, fishing, handicrafts manufacturing, restaurant, office. Kain business ak jikin jerbal rõt eo ear jerbal ie lumin raan ko 7 rej jemlok lok?	M M D D Y Y Y Y Age
Please specify(→GO TO P28)	F5. What is the sex of the last child born alive? Maan ke kõrã diktata eo?  1. Male 2. Female
P25. Was available for work in the past seven days? ear ke bojak ak maroñ in jerbal ilo raan ko jilijilimjuon rej jemlok  1. Yes 2. No (→GO TO P28)	F6. Is this child still alive? Ej mour wõt ke diktata eo?  1. Yes 2. No
P26. Did look for work in the past seven days? ear ke kapok an jerbal ilo raan ko jilijilimjuon rej jemlok lok?  1. Yes (→GO TO P28)  2. No	Are there more people living here? If yes, continue with Person 2.

Person 15	POPULATION QUEST	IONS	Person 15
First name:	P10. Wh	nere was born? la eo ar lõtak? 2. Other Countries	
P1. Person #15 02. Spouse/partner 03. Natural Child 04. Adopted Child 05. Grandchild 06. Nephew/niece 07. Stepson/Stepdaughter 09. Father/Mother 10. Brother/in-Law/ Mother-in-Law/ 12. Brother-in-Law/ Sister-in-Law/	Atoll/Co	nuntry:	EE AND OVER
08. Son-in-Law/ 13. Other Relatives 14. Other, Non-Relatives	s	e 1 iio emotlok? ountry:	(→GO TO ISG#2)
P2. Where did sleep on the night of Sunday, 3 <sup>rd</sup> A ear kiki ie boñin Sunday, 3 <sup>rd</sup> April 2011?  1. Same Household 2. Other household within the same Atoll/Island 3. Different Atoll/Island 4. Foreign Country	pril 2011? la eo  ISG#	t2: PERSONS 3 YEARS OF AGE	E AND OVER F AGE, →GO TO P13
State where slept at on Sunday, 3 <sup>rd</sup> April 2011: Likit ia ear kiki ie bonin Sunday, 3 <sup>rd</sup> April 2011:	languag	an read, write with understand e? emaroñ ke read, jeje im me ewőt kain kajin? 1. Yes 2. No (→GO TO P13)	elele juon sentence
Atoll/Country:	In what	language? Ilo Kajin rõt?	<u> </u>
P3. Is male or female? Emmaan ke kõrã? 1. Male 2. Female	English?	? 1. Yes 2. No	
P4. What is date of birth and age? Ear lotak ñaat less than 1 year old, record code '000' for age)  M M D D Y Y Y Y	,,		
P5. What is's marital status?  1. Never Married	education burokra 1. Yes P14. Who burokra 1. Press 2. Kind 3. Elem 4. Seco 9 Othe	nat grade or level or training is Im in buköt jelalokjen ak kaminer chool/Nursery 5. Asso ergarten (A nentary 6. Undi ndary 7. Grad P 8. Voca (f	enrolled? Kain jikuul ak ne rõt eo ej bed ie? ociate College Academic/Occupational) ergraduate Years or Professional School ational Training formal/informal)
P7. What country is a citizen of? Armij in ia in?  O1. Marshall Islands O2. FSM O9. Japan O3. Palau O4. Kiribati O5. Tuvalu O6. Other Pacific Islands O7. Taiwan, ROC O7. Taiwan, ROC O7. Towe difficulty in: Ewör ke an abañ ilou Insert appropriate code:  O7. No difficulty at all O8. China, PR O9. Japan O9. Japan O9. Japan O9. Jilipipine O1. USA O1. Other Asi	complet 30. 31. 32. Primary 01. 02. 03. 04. Seconda	nat level of educational attainmented? Class ak grade ta eo eliktata  Never been to school Preschool/Nursery Kindergarten School  1st Grade Cand Grade Can	ear kadredreklok?
a. Seeing, even wearing glasses	Post-Sec	condary Education Some College	ide, 113 Dipionia, GLD
b. Hearing, even with the use of hearing aid c. Walking, climbing steps or use of arms	14.	. Associate College - Occupational	
d. Remembering or concentrating	16. 17. 18	<ul> <li>Associate College - Academic Pro</li> <li>Bachelor's Degree (BA, AB, BS)</li> <li>Master's Degree (MA, MS, Med, M</li> <li>Professional School Degree (MD,</li> </ul>	ISW, MBA)
P9. What main language does speak at home? Ka kõjerbale imweo? (For small children, record the lan mother or caregiver.)	jin ta eo ekkã an   19.	. Doctorate Degree (PhD, EdD)	, , ,
<ol> <li>Marshallese</li> <li>English</li> <li>Other</li> </ol> 1 or 2, →GO TO P10 3. Other		nere did live 5 years ago? Etan e 5 iio emotlok?	bukon eo ak ia eo ear
State Language: Language:	Atoll/Co	ountry:	( <b>→</b> G0 TO ISG#4)

ISG#4: PERSONS 15 YEARS OF AGE AND OLDER	P27. Why did not look for work in the past seven days? Ebajet ke ear jab kapok an jerbal ilo raan ko jilijilimjuon rej jemlok lok?
P17. Does regularly (one or more a day)? Ekkå ke an (juon ak elloñ lok jen juon kattõn ilo juon raan)? (Read options below and enter	01. Still in School 02. Believe no job available 03. Awaiting results of 04. Waiting for rehire/job 05. Retired/Disabled 06. Waiting for rehire/job 07. Retired/Disabled 08. Housekeeping
A. Smoke cigarettes or tobacco 1 Yes 2 No (includes pipes & cigars)?	previous job application <b>04.</b> Temporary illness <b>10.</b> Other:
B. Chew tobacco (includes 1 Yes 2 No cophenagen and other snuff)?	P28. Did earn income from any of the following sources in the past
C. Chew Betel nut (includes nut 1 Yes 2 No with tobacco)?	12 months? ear ke jerbal im elolo jāān ak jeramõn jen men kein ilal iumin allõñ ko joñoul ruo rej jemlok? (Do not include remittances from abroad and domestic sources or income from home productions - see H18 & A3).
P18. Has ever been a regular (one or more a day)? enañin ke kar (juon ak előñ jen juon kattőn ilo juon raan)? <i>(Read options</i>	1. Yes 2. No A. Wages & Salaries
below and enter relevant code.) Ask only where response to questions P17 $(a,b,c) = 2$ .	B. Net receipts from businesses/profession
A. Cigarettes or tobacco smoker 1 Yes 2 No (includes pipes & cigars)?	C. Commissions, tips, bonuses, allowances
B. Tobacco chewer (includes 1 Yes 2 No cophenagen and other snuff)?	D. Interests, dividends, net rental, royalty, income from estates
C. Betel nut chewer (includes nut 1 Yes 2 No with tobacco)?	E. Social Security, retirement, survivor and disability pensions
P19. Did have any work in the past 7 days, either full-time or part- time? Ear wõr ke an jerbal ak business ilo raan ko jilijimjuon rej	F. Other
jemlok lok? (Include work for cash pay, payment in kind, unpaid work in a family business and home production activities).  1. Yes (→GO TO P21)  2. No	P29. What was the total income for in the past 12 months from the above sources? Jete oran aolep jãan ak jeramon ko ear loe ilo 12 allon ko rej jemlok?
P20. Did have a job or business that he/she did not work in the past seven days? Ear wor ke an jerbal ak business im ear jab jerbal ie ilo raan ko jilijilimjuon rej jemlok?  1. Yes  2. No (→GO TO P25)	ISG#5: FEMALES 15-54 YEARS OF AGE
P21. What type of work/activity does usually do? Kain jerbal rōt eo ekkā an kōmmane:  1. Work for pay - Employee (Private)  2. Work for pay - Employee (Government)  3. Self employed without any employee as defined in "4"  4. Employer in any family owned and operated farm/business (with one or more regular paid employees)	F1. Has ever given birth, even if child died later? enañin ke kar wõr nejin (bar bwini ajiri eo/ro emõj an/aer jako )?  1 Yes 2 No (→GO TO NEXT PERSON)  F2. How many children were born alive to? Jete nejin ajiri?
Volunteer work     Unpaid work in a family business     Producing goods (farm, fishing, handicrafts, etc.) mainly for sale     Producing goods (farm, fishing etc.) mainly for own consumption	F3. How many of these children, by sex, are: Jete uwaan ajiri rein im rej: (Read out the options and record information in the corresponding box)  Males Females  Living
P22. How many hours did work in the past 7 days? Jete awa eo ear jerbal iumin raan ko jilijimjuon rej jemlok?	a.) In the household
a.) At paid job or business (Codes 1 to 6 above)	c.) Overseas
b.) At home production activities (Codes 7 & 8)	
P23. What was's activity/occupation during the past seven days? E.g. Coconut farmer, fisherman, filing clerk, handicraft maker, nurse. Jerbal rõt eo an iumin raan ko jilijilimjuon rej jemlok? Einwõt ri-kawainini ke, ri-eñod ke, filing clerk ke, ri-amimono ke, nurse ke?	Total  F4. What is the date of birth of's last child born alive? Raan im iio
Please specify	in lotak an ajiri eo ediktata nejin (including a child that may have died later. If less than 1 year old, enter code '000' for age.)
P24. What kind of business/industry did work in the past seven days? E.g. Coconut farming, fishing, handicrafts manufacturing, restaurant, office. Kain business ak jikin jerbal rõt eo ear jerbal ie lumin raan ko 7 rej jemlok lok?	M M D D Y Y Y Y Age  F5. What is the sex of the last child born alive? Maan ke kõrā
Please specify(→GO TO P28)	diktata eo?  1. Male 2. Female
P25. Was available for work in the past seven days? ear ke bojak ak maroñ in jerbal ilo raan ko jilijilimjuon rej jemlok  1. Yes 2. No (→GO TO P28)	F6. Is this child still alive? Ej mour wốt ke diktata eo?  1. Yes 2. No
P26. Did look for work in the past seven days? ear ke kapok an jerbal ilo raan ko jilijilimjuon rej jemlok lok?  1. Yes (→GO TO P28)  2. No	Are there more people living here? If yes, continue with Person 2.

Person 16 Pe	OPULATION	QUESTIONS Person 16	_
First name:		P10. Where was born? la eo ar lõtak? 1. RMI 2. Other Countries	
P1. Person #16 02. Spouse/partner 03. Natural Child 04. Adopted Child 05. Grandchild 06. Wother-in-Law/ 07. Wother-in-Law/ 08. Wother-in-Law/		Atoll/Country: (→GO TO ISG#1)  ISG#1: PERSONS 1 YEARS OF AGE AND OVER	
06.Nephew/niece12.Brother-in-Law /07.Stepson/StepdaughterSister-in-Law/08.Son-in-Law/13.Other RelativesDaughter-in-Law14.Other, Non-Relatives		P11. Where did live 1 year ago? Etan bukon eo ak ia eo ear jokwe ie 1 iio emotlok?	
P2. Where did sleep on the night of Sunday, 3 <sup>rd</sup> April 2011?  1. Same Household 2. Other household within the same Atoll/Island 3. Different Atoll/Island 4. Foreign Country	l 2011? la eo	Atoll/Country: (→GO TO ISG#2)  ISG#2: PERSONS 3 YEARS OF AGE AND OVER  FOR PERSONS 3 OR 4 YEARS OF AGE, →GO TO P13	
State where slept at on Sunday, 3 <sup>rd</sup> April 2011: Likit ia ear kiki ie bonin Sunday, 3 <sup>rd</sup> April 2011:		P12. Can read, write with understanding a simple sentence in a language? emaroñ ke read, jeje im melele juon sentence llo jabrewôt kain kajin?  1. Yes 2. No (→GO TO P13)	any
Atoll/Country:		In what language? Ilo Kajin rõt?	
P3. Is male or female? Emmaan ke kõrã?  1. Male 2. Female		English? 1. Yes 2. No	4
P4. What is date of birth and age? Ear lôtak ñaat im less than 1 year old, record code '000' for age)  M M D D Y Y Y Y	jete an iio? (If	Other:	1
	Age	P13. Is currently enrolled in a school or pursuing any other for education or training? ej bed ke ilo jikuul ak ilo jabrewõt	
P5. What is's marital status?  1. Never Married 2. Legally Married 3. Common-law/live-in		burokram in buköt jelalokjen ak ilo burokram in kaminene ko?  1. Yes  2. No (→GO TO P15)  P14. What grade or level or training is enrolled? Kain jikuul ak	
P6. What is's religious affiliation? Kabuñ ta eo an child, record the religion of the parents) 01. United Church of Christ 02. Roman Catholic 07. SDA 03. Assembly of God 08. BNJ 04. Jehovah's Witnesses 09. None 05. Reformed Congregational Church 10. Other: 98. Refused	? (For a young	burokram in bukôt jelalokjen ak kaminene rôt eo ej bed ie?  1. Preschool/Nursery  2. Kindergarten  3. Elementary  4. Secondary  5. Associate College (Academic/Occupational)  6. Undergraduate Years  7. Graduate Years or Professional School  8. Vocational Training (formal/informal)  9 Other:	
P7.         What country is a citizen of?         Armij in ia in?           01.         Marshall Islands         08.         China, PRC           02.         FSM         09.         Japan           03.         Palau         10.         Philippines           04.         Kiribati         11.         Other Asia           05.         Tuvalu         12.         USA           06.         Other Pacific Islands         13.         Other:           07.         Taiwan, ROC         98.         Don't Know		P15. What level of educational attainment has successfully completed? Class ak grade ta eo eliktata ear kadredreklok?  30. Never been to school  31. Preschool/Nursery  32. Kindergarten  Primary School  01. 1st Grade 02. 2nd Grade 06. 6th Grade	_ 口
P8. Does have difficulty in: Ewőr ke an abañ ilo ar	n:	<b>03.</b> 3 <sup>rd</sup> Grade <b>07.</b> 7 <sup>th</sup> Grade <b>04.</b> 4 <sup>th</sup> Grade <b>08.</b> 8 <sup>th</sup> Grade	
Insert appropriate code:		Secondary School	
<ol> <li>No difficulty at all</li> <li>Some difficulties</li> <li>Cannot do at all</li> </ol>		<b>09.</b> 9 <sup>th</sup> Grade <b>11.</b> 11 <sup>th</sup> Grade <b>12.</b> 12 <sup>th</sup> Grade, HS Diploma, GED	
a. Seeing, even wearing glasses		Post-Secondary Education	
b. Hearing, even with the use of hearing aid		<ul><li>13. Some College</li><li>14. Associate College - Occupational Program</li></ul>	
c. Walking, climbing steps or use of arms		15. Associate College - Academic Program	
d. Remembering or concentrating  P9. What main language does speak at home? Kajin		<ol> <li>Bachelor's Degree (BA, AB, BS)</li> <li>Master's Degree (MA, MS, Med, MSW, MBA)</li> <li>Professional School Degree (MD, DDS, LLB, JD)</li> <li>Doctorate Degree (PhD, EdD)</li> </ol>	
<b>köjerbale imweo?</b> (For small children, record the langumother or caregiver.)	uge of the	ISC#3. DEDSONS E VEADS OF ACE AND OLDER	
<ol> <li>Marshallese</li> <li>English</li> <li>Other</li> </ol> 1 or 2, →GO TO P10		P16. Where did live 5 years ago? Etan bukon eo ak ia eo ear jokwe ie 5 iio emotlok?	
State Language: Language:		Atoll/Country: (→GO TO ISG#4)	

ISG#4: PERSONS 15 YEARS OF AGE AND OLDER	P27. Why did not look for work in the past seven days? Ebajet ke ear jab kapok an jerbal ilo raan ko jilijilimjuon rej jemlok lok? 01. Still in School 06. Waiting for rehire/job
P17. Does regularly (one or more a day)? Ekkå ke an (juon ak elloñ lok jen juon kattôn ilo juon raan)? (Read options below and enter relevant code.)	02. Believe no job available 03. Awaiting results of previous job application  04. Walting for refine / Job 07. Retired/Disabled 08. Housekeeping
A. Smoke cigarettes or tobacco 1 Yes 2 No (includes pipes & cigars)?	04. Temporary illness     10. Other:       05. Bad weather
B. Chew tobacco (includes 1 Yes 2 No cophenagen and other snuff)?	P28. Did earn income from any of the following sources in the past
C. Chew Betel nut (includes nut 1 Yes 2 No with tobacco)?	12 months? ear ke jerbal im elolo jãān ak jeramón jen men kein ilal iumin allőň ko joňoul ruo rej jemlok? (Do not include remittances from abroad and domestic sources or income from home productions - see H18 & A3).
P18. Has ever been a regular (one or more a day)? enañin ke kar (juon ak előñ jen juon kattőn ilo juon raan)? <i>(Read options</i>	1. Yes 2. No A. Wages & Salaries
below and enter relevant code.) Ask only where response to questions P17 $(a,b,c) = 2$ .	B. Net receipts from businesses/profession
A. Cigarettes or tobacco smoker 1 Yes 2 No (includes pipes & cigars)?	C. Commissions, tips, bonuses, allowances
B. Tobacco chewer (includes 1 Yes 2 No cophenagen and other snuff)?	D. Interests, dividends, net rental, royalty, income from estates
C. Betel nut chewer (includes nut 1 Yes 2 No with tobacco)?	E. Social Security, retirement, survivor and disability pensions
P19. Did have any work in the past 7 days, either full-time or part- time? Ear wõr ke an jerbal ak business ilo raan ko jilijimjuon rej	F. Other
jemlok lok? (Include work for cash pay, payment in kind, unpaid work in a family business and home production activities).  1. Yes (→GO TO P21)  2. No	P29. What was the total income for in the past 12 months from the above sources? Jete oran aolep jãan ak jeramon ko ear loe ilo 12 allon ko rej jemlok?
P20. Did have a job or business that he/she did not work in the past seven days? Ear wor ke an jerbal ak business im ear jab jerbal ie ilo	<u> </u>
raan ko jilijilimjuon rej jemlok? 1. Yes 2. No (→GO TO P25)	ISG#5: FEMALES 15-54 YEARS OF AGE
P21. What type of work/activity does usually do? Kain jerbal rõt eo ekkā an kõmmane:  1. Work for pay - Employee (Private) 2. Work for pay - Employee (Government) 3. Self employed without any employee as defined in "4" 4. Employer in any family owned and operated farm/business (with one or	F1. Has ever given birth, even if child died later? enañin ke kar wör nejin (bar bwini ajiri eo/ro emőj an/aer jako )?  1 Yes 2 No (→GO TO NEXT PERSON)  F2. How many children were born alive to? Jete nejin ajiri?
<ul> <li>1. Employer in any raining without and operated raining business (with one of more regular paid employees)</li> <li>5. Volunteer work</li> <li>6. Unpaid work in a family business</li> <li>7. Producing goods (farm, fishing, handicrafts, etc.) mainly for sale</li> <li>8. Producing goods (farm, fishing etc.) mainly for own consumption</li> </ul>	F3. How many of these children, by sex, are: Jete uwaan ajiri rein im rej: (Read out the options and record information in the corresponding box)  Males Females  Living
P22. How many hours did work in the past 7 days? Jete awa eo ear jerbal iumin raan ko jilijimjuon rej jemlok?	a.) In the household
a.) At paid job or business (Codes 1 to 6 above)	c.) Overseas
b.) At home production activities (Codes 7 & 8)	
P23. What was's activity/occupation during the past seven days? E.g. Coconut farmer, fisherman, filing clerk, handicraft maker, nurse. Jerbal rôt eo an iumin raan ko jilijilimjuon rej jemlok? Einwôt ri- kawainini ke, ri-eñod ke, filing clerk ke, ri-amimono ke, nurse ke?	Total  F4. What is the date of birth of's last child born alive? Raan im iio
Please specify	in lotak an ajiri eo ediktata nejin (including a child that may have died later. If less than 1 year old, enter code '000' for age.)
P24. What kind of business/industry did work in the past seven days? E.g. Coconut farming, fishing, handicrafts manufacturing, restaurant, office. Kain business ak jikin jerbal rõt eo ear jerbal ie lumin raan ko 7 rej jemlok lok?	M M D D Y Y Y Y Age
Please specify(→GO TO P28)	F5. What is the sex of the last child born alive? Maan ke kõră diktata eo?  1. Male 2. Female
P25. Was available for work in the past seven days? ear ke bojak ak maroñ in jerbal ilo raan ko jilijilimjuon rej jemlok  1. Yes 2. No (→GO TO P28)	F6. Is this child still alive? Ej mour wõt ke diktata eo?  1. Yes 2. No
P26. Did look for work in the past seven days? ear ke kapok an jerbal ilo raan ko jilijilimjuon rej jemlok lok?  1. Yes (→GO TO P28)  2. No	Are there more people living here? If yes, continue with Person 2.

Person 17 POPULATION	N QUESTIONS Person 17
First name:	P10. Where was born? la eo ar lōtak? - 1. RMl 2. Other Countries
P1. Person #17 02. Spouse/partner 03. Natural Child 04. Adopted Child 10. Brother/Sister 11. Father-in-Law/	Atoll/Country: (→GO TO ISG#1)  ISG#1: PERSONS 1 YEARS OF AGE AND OVER
05.GrandchildMother-in-Law06.Nephew/niece12.Brother-in-Law /07.Stepson/StepdaughterSister-in-Law/	P11. Where did live 1 year ago? Etan bukon eo ak ia eo ear
08. Son-in-Law/ 13. Other Relatives Daughter-in-Law 14. Other, Non-Relatives	jokwe ie 1 iio emotlok?  Atoll/Country:
P2. Where did sleep on the night of Sunday, 3 <sup>rd</sup> April 2011? Ia eo ear kiki ie boñin Sunday, 3 <sup>rd</sup> April 2011?  1. Same Household 2. Other household within the same Atoll/Island 3. Different Atoll/Island 4. Foreign Country	ISG#2: PERSONS 3 YEARS OF AGE AND OVER  FOR PERSONS 3 OR 4 YEARS OF AGE, →GO TO P13
State where slept at on Sunday, 3 <sup>rd</sup> April 2011: Likit ia ear kiki ie bonin Sunday, 3 <sup>rd</sup> April 2011:	P12. Can read, write with understanding a simple sentence in any language? emaroñ ke read, jeje im melele juon sentence llo jabrewôt kain kajin?  1. Yes 2. No (→GO TO P13)
Atoll/Country:	In what language? Ilo Kajin rõt?
P3. Is male or female? Emmaan ke kõrã?  1. Male 2. Female	English? 1. Yes 2. No
P4. What is date of birth and age? Ear lotak ñaat im jete an iio? (If less than 1 year old, record code '000' for age)	Other:
M M D D Y Y Y Y Age	P13. Is currently enrolled in a school or pursuing any other form of education or training? ej bed ke ilo jikuul ak ilo jabrewöt kain
P5. What is's marital status?  1. Never Married 4. Divorced/Separated 2. Legally Married 5. Widowed 3. Common-law/live-in	burokram in bukôt jelalokjen ak ilo burokram in kaminene ko?  1. Yes  2. No (→GO TO P15)  P14. What grade or level or training is enrolled? Kain jikuul ak
P6. What is's religious affiliation? Kabuñ ta eo an? (For a young child, record the religion of the parents)  01. United Church of Christ  02. Roman Catholic  03. Assembly of God  04. Jehovah's Witnesses  05. Reformed Congregational Church  98. Refused	burokram in buköt jelalokjen ak kaminene röt eo ej bed ie?  1. Preschool/Nursery  2. Kindergarten  3. Elementary  4. Secondary  5. Associate College (Academic/Occupational)  6. Undergraduate Years  7. Graduate Years or Professional School  8. Vocational Training (formal/informal)  9 Other:
P7. What country is a citizen of? Armij in ia in?  11. Marshall Islands 12. FSM 13. Palau 14. Wiribati 15. Tuvalu 16. Other Pacific Islands 17. Taiwan, ROC 18. Does have difficulty in: Ewőr ke an abañ ilo an:  18. Insert appropriate code: 18. No difficulty at all 29. Some difficulties 20. Some difficulties 20. Cannot do at all	P15. What level of educational attainment has successfully completed? Class ak grade ta eo eliktata ear kadredreklok?  30. Never been to school 31. Preschool/Nursery 32. Kindergarten Primary School 01. 1st Grade 02. 2nd Grade 04. 6th Grade 05. 5th Grade 06. 6th Grade 07. 7th Grade 04. 4th Grade 08. 8th Grade 09. 9th Grade 10. 10th Grade 11. 11th Grade 12. 12th Grade, HS Diploma, GED
a. Seeing, even wearing glasses	Post-Secondary Education 13. Some College
b. Hearing, even with the use of hearing aid c. Walking, climbing steps or use of arms	14. Associate College - Occupational Program 15. Associate College - Academic Program
d. Remembering or concentrating	16. Bachelor's Degree (BA, AB, BS)
P9. What main language does speak at home? Kajin ta eo ekkā an köjerbale imweo? (For small children, record the language of the	17. Master's Degree (MA, MS, Med, MSW, MBA) 18. Professional School Degree (MD, DDS, LLB, JD) 19. Doctorate Degree (PhD, EdD)
mother or caregiver.)  1. Marshallese  ↑ 1 or 2, → GO TO P10	ISG#3: PERSONS 5 YEARS OF AGE AND OLDER
2. English 3. Other	P16. Where did live 5 years ago? Etan bukon eo ak ia eo ear jokwe ie 5 iio emotlok?
State Language: Language:	Atoll/Country: (→GO TO ISG#4)

ISG#4: PERSONS 15 YEARS OF AGE AND OLDER	P27. Why did not look for work in the past seven days? Ebajet ke ear jab kapok an jerbal ilo raan ko jilijilimjuon rej jemlok lok?
P17. Does regularly (one or more a day)? Ekkã ke an (juon ak elloñ lok jen juon kattõn ilo juon raan)? (Read options below and enter	01. Still in School06. Waiting for rehire/job02. Believe no job available07. Retired/Disabled03. Awaiting results of08. Housekeeping
A. Smoke cigarettes or tobacco 1 Yes 2 No (includes pipes & cigars)?	previous job application  04. Temporary illness  10. Other:  05. Bad weather
B. Chew tobacco (includes 1 Yes 2 No cophenagen and other snuff)?	P28. Did earn income from any of the following sources in the past 12 months? ear ke jerbal im elolo jããn ak jeramôn jen men kein
C. Chew Betel nut (includes nut 1 Yes 2 No with tobacco)?	ilal iumin allöñ ko joñoul ruo rej jemlok? (Do not include remittances from abroad and domestic sources or income from home productions - see H18 & A3).
P18. Has ever been a regular (one or more a day)? enañin ke kar (juon ak előñ jen juon kattön ilo juon raan)? (Read options below and enter relevant code.) Ask only where response to	1. Yes 2. No A. Wages & Salaries
questions P17 $(a,b,c) = 2$ .	B. Net receipts from businesses/profession
A. Cigarettes or tobacco smoker 1 Yes 2 No (includes pipes & cigars)?	C. Commissions, tips, bonuses, allowances
B. Tobacco chewer (includes 1 Yes 2 No cophenagen and other snuff)?	D. Interests, dividends, net rental, royalty, income from estates
C. Betel nut chewer (includes nut 1 Yes 2 No with tobacco)?	E. Social Security, retirement, survivor and disability pensions
P19. Did have any work in the past 7 days, either full-time or part- time? Ear wor ke an jerbal ak business ilo raan ko jilijimjuon rej	F. Other
jemlok lok? (Include work for cash pay, payment in kind, unpaid work in a family business and home production activities).  1. Yes (→GO TO P21)  2. No	P29. What was the total income for in the past 12 months from the above sources? Jete oran aolep jãan ak jeramon ko ear loe ilo 12 allon ko rej jemlok?
P20. Did have a job or business that he/she did not work in the past seven days? Ear wor ke an jerbal ak business im ear jab jerbal ie ilo raan ko jilijilimjuon rej jemlok?  1. Yes  2. No (→GO TO P25)	ISG#5: FEMALES 15-54 YEARS OF AGE
P21. What type of work/activity does usually do? Kain jerbal rõt eo ekkā an kõmmane:  1. Work for pay - Employee (Private)  2. Work for pay - Employee (Government)  3. Self employed without any employee as defined in "4"	F1. Has ever given birth, even if child died later? enañin ke kar wôr nejin (bar bwini ajiri eo/ro emōj an/aer jako )?  1 Yes 2 No (→GO TO NEXT PERSON)  F2. How many children were born alive to? Jete nejin ajiri?
<ol> <li>Employer in any family owned and operated farm/business (with one or more regular paid employees)</li> <li>Volunteer work</li> <li>Unpaid work in a family business</li> <li>Producing goods (farm, fishing, handicrafts, etc.) mainly for sale</li> <li>Producing goods (farm, fishing etc.) mainly for own consumption</li> </ol>	F3. How many of these children, by sex, are: Jete uwaan ajiri rein im rej: (Read out the options and record information in the corresponding box)  Males Females Living
P22. How many hours did work in the past 7 days? Jete awa eo ear jerbal iumin raan ko jilijimjuon rej jemlok?	a.) In the household
a.) At paid job or business (Codes 1 to 6 above)	c.) Overseas
b.) At home production activities (Codes 7 & 8)	
P23. What was's activity/occupation during the past seven days? E.g. Coconut farmer, fisherman, filing clerk, handicraft maker, nurse. Jerbal rot eo an iumin raan ko jilijilimjuon rej jemlok? Einwot ri- kawainini ke, ri-eñod ke, filing clerk ke, ri-amimono ke, nurse ke?	Total  F4. What is the date of birth of's last child born alive? Raan im iio
Please specify	in lötak an ajiri eo ediktata nejin (including a child that may have died later. If less than 1 year old, enter code '000' for age.)
P24. What kind of business/industry did work in the past seven days? E.g. Coconut farming, fishing, handicrafts manufacturing, restaurant, office. Kain business ak jikin jerbal rõt eo ear jerbal ie lumin raan ko 7 rej jemlok lok?	M M D D Y Y Y Y Age
Please specify(→GO TO P28)	F5. What is the sex of the last child born alive? Maan ke kõrã diktata eo?  1. Male 2. Female
P25. Was available for work in the past seven days? ear ke bojak ak maroñ in jerbal ilo raan ko jilijilimjuon rej jemlok  1. Yes 2. No (→GO TO P28)	F6. Is this child still alive? Ej mour wốt ke diktata eo?  1. Yes 2. No
P26. Did look for work in the past seven days? ear ke kapok an jerbal ilo raan ko jilijilimjuon rej jemlok lok?  1. Yes (→GO TO P28)  2. No	Are there more people living here? If yes, continue with Person 2.

Person 18	POPULATION QUEST	TIONS	Person 18
First name:	P10. Wh	nere was born? la eo ar lõtak? 2. Other Countries	
P1. Person #18 02. Spouse/partner 03. Natural Child 04. Adopted Child 05. Grandchild 06. Nephew/niece 07. Stepson/Stepdaughter 08. Spouse/partner 09. Father/Mother 10. Brother/Sister 11. Father-in-Law/ Mother-in-Law/ 12. Brother-in-Law/ Sister-in-Law/	ISG#	ountry:	_ (→GO TO ISG#1)
08. Son-in-Law/ 13. Other Relatives 14. Other, Non-Relatives	jokwe id	e 1 iio emotlok?	
P2. Where did sleep on the night of Sunday, 3 <sup>rd</sup> pear kiki ie boñin Sunday, 3 <sup>rd</sup> April 2011?  1. Same Household 2. Other household within the same Atoll/Island 3. Different Atoll/Island 4. Foreign Country	April 2011? Ia eo  ISG#  FOR	PERSONS 3 YEARS OF AGE	AND OVER  F AGE, →GO TO P13
State where slept at on Sunday, $3^{\rm rd}$ April 2011: Likit ia ear kiki ie bonin Sunday, $3^{\rm rd}$ April 2011:	languag	an read, write with understandi e? emaroñ ke read, jeje im me ewőt kain kajin? 1. Yes 2. No (→GO TO P13)	
Atoll/Country:	In what	language? Ilo Kajin rõt?	
P3. Is male or female? Emmaan ke kõrã? 1. Male 2. Female	English?	1. Yes 2. No	
P4. What is date of birth and age? Ear lotak ñaat less than 1 year old, record code '000' for age)	,,,		
P5. What is's marital status?  1. Never Married 2. Legally Married 3. Common-law/live-in  P6. What is's religious affiliation? Kabuñ ta eo archild, record the religion of the parents)  01. United Church of Christ  06. Mormon'	educati burokra 1. Yes P14. Wf burokra 1. Press 2. Kind	ergarten (A	o jikuul ak ilo jabrewöt kain kram in kaminene ko? enrolled? Kain jikuul ak
01. United Church of Christ06. Mormon'02. Roman Catholic07. SDA03. Assembly of God08. BNJ04. Jehovah's Witnesses09. None05. Reformed Congregational Church10. Other:	4. Seco	ndary 7. Grac P 8. Voca	luate Years or rofessional School utional Training formal/informal)
P7.         What country is a citizen of?         Armij in ia in?           01.         Marshall Islands         08.         China, Pf           02.         FSM         09.         Japan           03.         Palau         10.         Philippin           04.         Kiribati         11.         Other Assault           05.         Tuvalu         12.         USA           06.         Other Pacific Islands         13.         Other:           07.         Taiwan, ROC         98.         Don't Known	es 30, 31, 32, Primary 01, 02, 02	1 <sup>st</sup> Grade <b>05.</b> 5 <sup>th</sup> Grade <b>06.</b> 6 <sup>th</sup> Grade	ear kadredreklok?
P8. Does have difficulty in: Ewőr ke an abañ ile Insert appropriate code:  1. No difficulty at all 2. Some difficulties 4. Cannot do at all	o an: 04. Seconda 09.	4 <sup>th</sup> Grade <b>08.</b> 8 <sup>th</sup> Grade <b>08.</b> 9 <sup>th</sup> Grade <b>11.</b> 11 <sup>th</sup> Grade	e
a. Seeing, even wearing glasses	Post-See	condary Education Some College	, , , , , , , , , , , , , , , , , , , ,
b. Hearing, even with the use of hearing aid	14.	Associate College - Occupational	
Walking, climbing steps or use of arms     Remembering or concentrating	16. 17.	<ul> <li>Associate College - Academic Pro</li> <li>Bachelor's Degree (BA, AB, BS)</li> <li>Master's Degree (MA, MS, Med, M</li> <li>Professional School Degree (MD, I</li> </ul>	SW, MBA)
P9. What main language does speak at home? Ka kõjerbale imweo? (For small children, record the lat mother or caregiver.)	ijin ta eo ekkã an   19.	Doctorate Degree (PhD, EdD)	
<ol> <li>Marshallese</li> <li>English</li> <li>Other</li> </ol>		nere did live 5 years ago? Etan e 5 iio emotlok?	bukon eo ak ia eo ear
State Language: Language:	Atoll/Co	ountry:	(→GO TO ISG#4)

ISG#4: PERSONS 15 YEARS OF AGE AND OLDER	P27. Why did not look for work in the past seven days? Ebajet ke ear jab kapok an jerbal ilo raan ko jilijilimjuon rej jemlok lok? 01. Still in School 06. Waiting for rehire/job
P17. Does regularly (one or more a day)? Ekkå ke an (juon ak elloñ lok jen juon kattôn ilo juon raan)? (Read options below and enter relevant code.)	02. Believe no job available 03. Awaiting results of previous job application  05. Waiting for feitile/job 07. Retired/Disabled 08. Housekeeping
A. Smoke cigarettes or tobacco 1 Yes 2 No (includes pipes & cigars)?	04. Temporary illness 10. Other: 05. Bad weather
B. Chew tobacco (includes 1 Yes 2 No cophenagen and other snuff)?	P28. Did earn income from any of the following sources in the past
C. Chew Betel nut (includes nut 1 Yes 2 No with tobacco)?	12 months? ear ke jerbal im elolo jãān ak jeramón jen men kein ilal iumin allőñ ko joñoul ruo rej jemlok? (Do not include remittances from abroad and domestic sources or income from home productions - see H18 & A3).
P18. Has ever been a regular (one or more a day)? enañin ke kar (juon ak előñ jen juon kattőn ilo juon raan)? <i>(Read options</i>	1. Yes 2. No A. Wages & Salaries
below and enter relevant code.) Ask only where response to questions P17 $(a,b,c) = 2$ .	B. Net receipts from businesses/profession
A. Cigarettes or tobacco smoker 1 Yes 2 No (includes pipes & cigars)?	C. Commissions, tips, bonuses, allowances
B. Tobacco chewer (includes 1 Yes 2 No cophenagen and other snuff)?	D. Interests, dividends, net rental, royalty, income from estates
C. Betel nut chewer (includes nut 1 Yes 2 No with tobacco)?	E. Social Security, retirement, survivor and disability pensions
P19. Did have any work in the past 7 days, either full-time or part- time? Ear wõr ke an jerbal ak business ilo raan ko jilijimjuon rej	F. Other
jemlok lok? (Include work for cash pay, payment in kind, unpaid work in a family business and home production activities).  1. Yes (→GO TO P21)  2. No	P29. What was the total income for in the past 12 months from the above sources? Jete oran aolep jãan ak jeramon ko ear loe ilo 12 allon ko rej jemlok?
P20. Did have a job or business that he/she did not work in the past seven days? Ear wor ke an jerbal ak business im ear jab jerbal ie ilo	· · · · · · · · · · · · · · · · · · ·
raan ko jilijilimjuon rej jemlok? 1. Yes 2. No (→GO TO P25)	ISG#5: FEMALES 15-54 YEARS OF AGE
P21. What type of work/activity does usually do? Kain jerbal rõt eo ekkā an kõmmane:  1. Work for pay - Employee (Private)  2. Work for pay - Employee (Government)  3. Self employed without any employee as defined in "4"	F1. Has ever given birth, even if child died later? enañin ke kar wôr nejin (bar bwini ajiri eo/ro emôj an/aer jako )?  1 Yes 2 No (→GO TO NEXT PERSON)  F2. How many children were born alive to? Jete nejin ajiri?
<ol> <li>Employer in any family owned and operated farm/business (with one or more regular paid employees)</li> <li>Volunteer work</li> <li>Unpaid work in a family business</li> <li>Producing goods (farm, fishing, handicrafts, etc.) mainly for sale</li> <li>Producing goods (farm, fishing etc.) mainly for own consumption</li> </ol>	F3. How many of these children, by sex, are: Jete uwaan ajiri rein im rej: (Read out the options and record information in the corresponding box)  Males Females Living
P22. How many hours did work in the past 7 days? Jete awa eo ear jerbal iumin raan ko jilijimjuon rej jemlok?	a.) In the household
a.) At paid job or business (Codes 1 to 6 above)	c.) Overseas
b.) At home production activities (Codes 7 & 8)	
P23. What was's activity/occupation during the past seven days? E.g. Coconut farmer, fisherman, filing clerk, handicraft maker, nurse. Jerbal rôt eo an iumin raan ko jilijilimjuon rej jemlok? Einwôt ri-kawainini ke, ri-eñod ke, filing clerk ke, ri-amimono ke, nurse ke?	Total  F4. What is the date of birth of's last child born alive? Raan im iio
Please specify	in lotak an ajiri eo ediktata nejin (including a child that may have died later. If less than 1 year old, enter code '000' for age.)
P24. What kind of business/industry did work in the past seven days? E.g. Coconut farming, fishing, handicrafts manufacturing, restaurant, office. Kain business ak jikin jerbal rõt eo ear jerbal ie lumin raan ko 7 rej jemlok lok?	M M D D Y Y Y Y Age  E5 What is the say of the last child bere alive? Maan to kers.
Please specify (→GO TO P28)	F5. What is the sex of the last child born alive? Maan ke kõră diktata eo?  1. Male 2. Female
P25. Was available for work in the past seven days? ear ke bojak ak maroñ in jerbal ilo raan ko jilijilimjuon rej jemlok  1. Yes 2. No (→GO TO P28)	F6. Is this child still alive? Ej mour wőt ke diktata eo?  1. Yes 2. No
P26. Did look for work in the past seven days? ear ke kapok an jerbal ilo raan ko jilijilimjuon rej jemlok lok?  1. Yes (→GO TO P28) 2. No	Are there more people living here? If yes, continue with Person 2.

Person 19	POPULATION	QUESTIONS Person 19
First name:		P10. Where was born? la eo ar lôtak? 1. RMI 2. Other Countries
P1. Person #19 02. Spouse/partner 03. Natural Child 04. Adopted Child 05. Grandchild 06. Grandchild 07. Person #19 09. Father/Mother 10. Brother/Sister 11. Father-in-Law/ Mother-in-Law/		Atoll/Country: (→GO TO ISG#1)  ISG#1: PERSONS 1 YEARS OF AGE AND OVER
06. Nephew/niece 12. Brother-in-Law / Sieter-in-Law / Sister-in-Law / Sister-in-Law / 13. Other Relatives 14. Other, Non-Relatives		P11. Where did live 1 year ago? Etan bukon eo ak ia eo ear jokwe ie 1 iio emotlok?
P2. Where did sleep on the night of Sunday, 3 <sup>rd</sup> Apear kiki ie boñin Sunday, 3 <sup>rd</sup> April 2011?  1. Same Household 2. Other household within the same Atoll/Island 3. Different Atoll/Island 4. Foreign Country	ril 2011? la eo	Atoll/Country: (→GO TO ISG#2)  ISG#2: PERSONS 3 YEARS OF AGE AND OVER  FOR PERSONS 3 OR 4 YEARS OF AGE, →GO TO P13
State where slept at on Sunday, 3 <sup>rd</sup> April 2011: Likit ia ear kiki ie bonin Sunday, 3 <sup>rd</sup> April 2011:		P12. Can read, write with understanding a simple sentence in any language? emaroñ ke read, jeje im melele juon sentence llo jabrewōt kain kajin?  1. Yes 2. No (→GO TO P13)
Atoll/Country:		In what language? Ilo Kajin rõt?
P3. Is male or female? Emmaan ke kõrã?  1. Male 2. Female		English? 1. Yes 2. No
P4. What is date of birth and age? Ear lõtak ñaat is less than 1 year old, record code '000' for age)  M M D D Y Y Y Y	m jete an iio? (If	Other:
	Age	P13. Is currently enrolled in a school or pursuing any other form of education or training? ej bed ke ilo jikuul ak ilo jabrewõ <u>t kain</u>
P5. What is's marital status?  1. Never Married 2. Legally Married 3. Common-law/live-in		burokram in bukõt jelalokjen ak ilo burokram in kaminene ko?  1. Yes  2. No (→GO TO P15)  P14. What grade or level or training is enrolled? Kain jikuul ak
P6. What is's religious affiliation? Kabuñ ta eo an child, record the religion of the parents)  O1. United Church of Christ  O2. Roman Catholic  O3. Assembly of God  O4. Jehovah's Witnesses  O5. Reformed Congregational Church  O6. Mormon's  O7. SDA  O8. BNJ  O9. None  O10. Other:  98. Refused	? (For a young	burokram in bukôt jelalokjen ak kaminene rôt eo ej bed ie?  1. Preschool/Nursery  2. Kindergarten  3. Elementary  4. Secondary  5. Associate College (Academic/Occupational)  6. Undergraduate Years  7. Graduate Years or Professional School  8. Vocational Training (formal/informal)  9 Other:
P7.         What country is a citizen of?         Armij in ia in?           01.         Marshall Islands         08.         China, PRC           02.         FSM         09.         Japan           03.         Palau         10.         Philippines           04.         Kiribati         11.         Other Asia           05.         Tuvalu         12.         USA           06.         Other Pacific Islands         13.         Other:           07.         Taiwan, ROC         98.         Don't Know		P15. What level of educational attainment has successfully completed? Class ak grade ta eo eliktata ear kadredreklok?  30. Never been to school 31. Preschool/Nursery 32. Kindergarten Primary School 01. 1st Grade 02. 2nd Grade 06. 6th Grade
P8. Does have difficulty in: Ewőr ke an abañ ilo	an:	<b>03.</b> 3 <sup>rd</sup> Grade <b>07.</b> 7 <sup>th</sup> Grade <b>04.</b> 4 <sup>th</sup> Grade <b>08.</b> 8 <sup>th</sup> Grade
<ol> <li>Insert appropriate code:</li> <li>No difficulty at all</li> <li>Some difficulties</li> <li>Cannot do at all</li> </ol>		Secondary School  09. 9 <sup>th</sup> Grade  11. 11 <sup>th</sup> Grade  10. 10 <sup>th</sup> Grade  12. 12 <sup>th</sup> Grade, HS Diploma, GED
a. Seeing, even wearing glasses		Post-Secondary Education 13. Some College
<ul><li>b. Hearing, even with the use of hearing aid</li><li>c. Walking, climbing steps or use of arms</li></ul>		14. Associate College - Occupational Program 15. Associate College - Academic Program
d. Remembering or concentrating		16. Bachelor's Degree (BA, AB, BS)
P9. What main language does speak at home? Kaji kõjerbale imweo? (For small children, record the lang		<ol> <li>Master's Degree (MA, MS, Med, MSW, MBA)</li> <li>Professional School Degree (MD, DDS, LLB, JD)</li> <li>Doctorate Degree (PhD, EdD)</li> </ol>
mother or caregiver.)  1. Marshallese 2. English 3. Other		P16. Where did live 5 years ago? Etan bukon eo ak ia eo ear
3. Other  State Language: Language:		jokwe ie 5 iio emotlok?  Atoll/Country: (→GO TO ISG#4)

ISG#4: PERSONS 15 YEARS OF AGE AND OLDER	P27. Why did not look for work in the past seven days? Ebajet ke ear jab kapok an jerbal ilo raan ko jilijilimjuon rej jemlok lok? 01. Still in School 06. Waiting for rehire/job
P17. Does regularly (one or more a day)? Ekkå ke an (juon ak elloñ lok jen juon kattôn ilo juon raan)? (Read options below and enter relevant code.)	02. Believe no job available 03. Awaiting results of previous job application  04. Walting for refine / Job 07. Retired/Disabled 08. Housekeeping
A. Smoke cigarettes or tobacco 1 Yes 2 No (includes pipes & cigars)?	04. Temporary illness     10. Other:       05. Bad weather
B. Chew tobacco (includes 1 Yes 2 No cophenagen and other snuff)?	P28. Did earn income from any of the following sources in the past
C. Chew Betel nut (includes nut 1 Yes 2 No with tobacco)?	12 months? ear ke jerbal im elolo jãān ak jeramón jen men kein ilal iumin allőň ko joňoul ruo rej jemlok? (Do not include remittances from abroad and domestic sources or income from home productions - see H18 & A3).
P18. Has ever been a regular (one or more a day)? enañin ke kar (juon ak előñ jen juon kattőn ilo juon raan)? <i>(Read options</i>	1. Yes 2. No A. Wages & Salaries
below and enter relevant code.) Ask only where response to questions P17 $(a,b,c) = 2$ .	B. Net receipts from businesses/profession
A. Cigarettes or tobacco smoker 1 Yes 2 No (includes pipes & cigars)?	C. Commissions, tips, bonuses, allowances
B. Tobacco chewer (includes 1 Yes 2 No cophenagen and other snuff)?	D. Interests, dividends, net rental, royalty, income from estates
C. Betel nut chewer (includes nut 1 Yes 2 No with tobacco)?	E. Social Security, retirement, survivor and disability pensions
P19. Did have any work in the past 7 days, either full-time or part- time? Ear wõr ke an jerbal ak business ilo raan ko jilijimjuon rej	F. Other
jemlok lok? (Include work for cash pay, payment in kind, unpaid work in a family business and home production activities).  1. Yes (→GO TO P21)  2. No	P29. What was the total income for in the past 12 months from the above sources? Jete oran aolep jãan ak jeramon ko ear loe ilo 12 allon ko rej jemlok?
P20. Did have a job or business that he/she did not work in the past seven days? Ear wor ke an jerbal ak business im ear jab jerbal ie ilo	<u> </u>
raan ko jilijilimjuon rej jemlok? 1. Yes 2. No (→GO TO P25)	ISG#5: FEMALES 15-54 YEARS OF AGE
P21. What type of work/activity does usually do? Kain jerbal rõt eo ekkā an kõmmane:  1. Work for pay - Employee (Private) 2. Work for pay - Employee (Government) 3. Self employed without any employee as defined in "4" 4. Employer in any family owned and operated farm/business (with one or	F1. Has ever given birth, even if child died later? enañin ke kar wör nejin (bar bwini ajiri eo/ro emőj an/aer jako )?  1 Yes 2 No (→GO TO NEXT PERSON)  F2. How many children were born alive to? Jete nejin ajiri?
<ul> <li>1. Employer in any raining without and operated raining business (with one of more regular paid employees)</li> <li>5. Volunteer work</li> <li>6. Unpaid work in a family business</li> <li>7. Producing goods (farm, fishing, handicrafts, etc.) mainly for sale</li> <li>8. Producing goods (farm, fishing etc.) mainly for own consumption</li> </ul>	F3. How many of these children, by sex, are: Jete uwaan ajiri rein im rej: (Read out the options and record information in the corresponding box)  Males Females  Living
P22. How many hours did work in the past 7 days? Jete awa eo ear jerbal iumin raan ko jilijimjuon rej jemlok?	a.) In the household
a.) At paid job or business (Codes 1 to 6 above)	c.) Overseas
b.) At home production activities (Codes 7 & 8)	
P23. What was's activity/occupation during the past seven days? E.g. Coconut farmer, fisherman, filing clerk, handicraft maker, nurse. Jerbal rôt eo an iumin raan ko jilijilimjuon rej jemlok? Einwôt ri- kawainini ke, ri-eñod ke, filing clerk ke, ri-amimono ke, nurse ke?	Total  F4. What is the date of birth of's last child born alive? Raan im iio
Please specify	in lotak an ajiri eo ediktata nejin (including a child that may have died later. If less than 1 year old, enter code '000' for age.)
P24. What kind of business/industry did work in the past seven days? E.g. Coconut farming, fishing, handicrafts manufacturing, restaurant, office. Kain business ak jikin jerbal rõt eo ear jerbal ie lumin raan ko 7 rej jemlok lok?	M M D D Y Y Y Y Age
Please specify(→GO TO P28)	F5. What is the sex of the last child born alive? Maan ke kõră diktata eo?  1. Male 2. Female
P25. Was available for work in the past seven days? ear ke bojak ak maroñ in jerbal ilo raan ko jilijilimjuon rej jemlok  1. Yes 2. No (→GO TO P28)	F6. Is this child still alive? Ej mour wõt ke diktata eo?  1. Yes 2. No
P26. Did look for work in the past seven days? ear ke kapok an jerbal ilo raan ko jilijilimjuon rej jemlok lok?  1. Yes (→GO TO P28)  2. No	Are there more people living here? If yes, continue with Person 2.

Person 20	POPULATION (	QUESTIONS	Person 20
First name:		P10. Where was born? la eo a	
P1. Person #2 O2. Spouse/partner O3. Natural Child O4. Adopted Child O5. Grandchild O7. Pather/Mother O9. Father/Mother O9. Father/Sister		1. RMI 2. Other Co Atoll/Country:	( <b>→</b> GO TO ISG#1)
06. Nephew/niece 12. Brother-in-Law Sister-in-Law 13. Other Relatives 14. Other, Non-Rel	/ // :-	P11. Where did live 1 year ago? jokwe ie 1 iio emotlok?	
P2. Where did sleep on the night of Sunday,		Atoll/Country:	(→GO TO ISG#2)
ear kiki ie boñin Sunday, 3 <sup>rd</sup> April 2011?  1. Same Household  2. Other household within the same Atoll/Island  3. Different Atoll/Island  4. Foreign Country		FOR PERSONS 3 OR 4 YEA	ARS OF AGE, →GO TO P13
State where slept at on Sunday, 3 <sup>rd</sup> April 201 Likit ia ear kiki ie bonin Sunday, 3 <sup>rd</sup> April 201	1: 1:	language? emaroñ ke read, jeje llo jabrewôt kain kajin? 1. Yes 2. No (→GO TO	im melele juon sentence
Atoll/Country:		In what language? Ilo Kajin rõt?	
P3. Is male or female? Emmaan ke kõrã?  1. Male 2. Female		English? 1. Yes 2. No	
P4. What is date of birth and age? Ear lotak less than 1 year old, record code '000' for age)	ñaat im jete an iio? (If	Other:	
M M D D Y Y Y	Y Age		chool or pursuing any other form of
P5. What is's marital status? 1. Never Married 4. Divorced/Separa 2. Legally Married 5. Widowed 3. Common-law/live-in	ted	burokram in bukõt jelalokjen ak ili 1. Yes 2. No (→GO TO P14. What grade or level or trainir	o P15)  ng is enrolled? Kain jikuul ak
P6. What is's religious affiliation? Kabuñ ta e child, record the religion of the parents)  O1. United Church of Christ  O2. Roman Catholic  O3. Assembly of God  O4. Jehovah's Witnesses  O9. None  O5. Reformed Congregational Church  98. Refus	r:	<ol> <li>Kindergarten</li> <li>Elementary</li> <li>Secondary</li> </ol>	is. Associate College (Academic/Occupational) is. Undergraduate Years 7. Graduate Years or Professional School 8. Vocational Training (formal/informal)
P7.         What country is a citizen of?         Armij in ia           01.         Marshall Islands         08.         China           02.         FSM         09.         Japar           03.         Palau         10.         Philip           04.         Kiribati         11.         Other           05.         Tuvalu         12.         USA           06.         Other Pacific Islands         13.         Other           07.         Taiwan, ROC         98.         Don't	a, PRC ppines r Asia	<b>02.</b> 2 <sup>nd</sup> Grade <b>06.</b> 6	liktata ear kadredreklok?  th Grade th Grade Grade
P8. Does have difficulty in: Ewőr ke an aba	ñ ilo an:	<b>04.</b> 4 <sup>th</sup> Grade <b>08.</b> 8	<sup>th</sup> Grade <sup>th</sup> Grade
<ol> <li>Insert appropriate code:</li> <li>No difficulty at all</li> <li>Some difficulties</li> <li>Cannot do at all</li> </ol>		<b>10.</b> 10 <sup>th</sup> Grade <b>12.</b> 1	1 <sup>th</sup> Grade 2 <sup>th</sup> Grade, HS Diploma, GED
a. Seeing, even wearing glasses		Post-Secondary Education 13. Some College	
b. Hearing, even with the use of hearing aid c. Walking, climbing steps or use of arms	<del></del>	<ol> <li>Associate College - Occupa</li> <li>Associate College - Acader</li> </ol>	
d. Remembering or concentrating		16. Bachelor's Degree (BA, AB 17. Master's Degree (MA, MS,	
P9. What main language does speak at home? köjerbale imweo? (For small children, record the mother or caregiver.)		18. Professional School Degree 19. Doctorate Degree (PhD, Ed	e (MĎ, DĎŠ, LLB, JĎ)
<ol> <li>Marshallese</li> <li>English</li> <li>Other</li> </ol> 1 or 2, →GO TO P10		P16. Where did live 5 years ago: jokwe ie 5 iio emotlok?	
State Language: Language:		Atoll/Country:	( <b>→</b> G0 T0 ISG#4)

ISG#4: PERSONS 15 YEARS OF AGE AND OLDER	P27. Why did not look for work in the past seven days? Ebajet ke ear jab kapok an jerbal ilo raan ko jilijilimjuon rej jemlok lok?
P17. Does regularly (one or more a day)? Ekkã ke an (juon ak	O1. Still in School O6. Waiting for rehire/job
elloñ lok jen juon kattón ilo juon raan)? (Read options below and enter relevant code.)	02. Believe no job available     07. Retired/Disabled       03. Awaiting results of     08. Housekeeping
A. Smoke cigarettes or tobacco 1 Yes 2 No (includes pipes & cigars)?	previous job application <b>04.</b> Temporary illness <b>10.</b> Other:
B. Chew tobacco (includes 1 Yes 2 No cophenagen and other snuff)?	P28. Did earn income from any of the following sources in the past
C. Chew Betel nut (includes nut 1 Yes 2 No with tobacco)?	12 months? earl income from any of the following sources in the past 12 months? ear ke jerbal im elolo jāān ak jeramõn jen men kein ilal iumin allõň ko joñoul ruo rej jemlok? (Do not include remittances from abroad and domestic sources or income from home productions -
P18. Has ever been a regular (one or more a day)? enañin ke kar (juon ak előñ jen juon kattón ilo juon raan)? <i>(Read options</i>	see H18 & A3).
below and enter relevant code.) <b>Ask only where response to</b>	A. Wages & Salaries
questions P17 $(a,b,c) = 2$ .	B. Net receipts from businesses/profession
A. Cigarettes or tobacco smoker 1 Yes 2 No (includes pipes & cigars)?	C. Commissions, tips, bonuses, allowances
B. Tobacco chewer (includes 1 Yes 2 No cophenagen and other snuff)?	
C. Betel nut chewer (includes nut 1 Yes 2 No	D. Interests, dividends, net rental, royalty, income from estates
with tobacco)?	E. Social Security, retirement, survivor and disability pensions
P19. Did have any work in the past 7 days, either full-time or part- time? Ear wõr ke an jerbal ak business ilo raan ko jilijimjuon rej	F. Other
jemlok lok? (Include work for cash pay, payment in kind, unpaid work in a family business and home production activities).	P20 What was the total income for the most 42 months from the
1. Yes (→G0 T0 P21) 2. No	P29. What was the total income for in the past 12 months from the above sources? Jete oran aolep jãan ak jeramon ko ear loe ilo 12 allon ko rej jemlok?
P20. Did have a job or business that he/she did not work in the past seven days? Ear wõr ke an jerbal ak business im ear jab jerbal ie ilo	\$,,
raan ko jilijilimjuon rej jemlok?	ISG#5: FEMALES 15-54 YEARS OF AGE
1. Yes 2. No (→GO TO P25)	ISG#3: FEMALES 13-34 FEARS OF AGE
P21. What type of work/activity does usually do? Kain jerbal rõt eo ekkã an kõmmane:	F1. Has ever given birth, even if child died later? enañin ke kar
1. Work for pay - Employee (Private)	wõr nejin (bar bwini ajiri eo/ro emõj an/aer jako )? 1 Yes 2 No (→GO TO NEXT PERSON)
<ol> <li>Work for pay - Employee (Government)</li> <li>Self employed without any employee as defined in "4"</li> </ol>	F2. How many children were born alive to? Jete nejin
<b>4.</b> Employer in any family owned and operated farm/business (with one or more regular paid employees)	ajiri?
<ul><li>5. Volunteer work</li><li>6. Unpaid work in a family business</li></ul>	F3. How many of these children, by sex, are: Jete uwaan ajiri rein
7. Producing goods (farm, fishing, handicrafts, etc.) mainly for sale	im rej: (Read out the options and record information in the corresponding box)
8. Producing goods (farm, fishing etc.) mainly for own consumption	Living Males Females
P22. How many hours did work in the past 7 days? Jete awa eo ear jerbal iumin raan ko jilijimjuon rej jemlok?	a.) In the household
a.) At paid job or business (Codes 1 to 6 above)	b.) Somewhere else in RMI
b.) At home production activities (Codes 7 & 8)	c.) Overseas
P23. What was's activity/occupation during the past seven days?	
E.g. Coconut farmer, fisherman, filing clerk, handicraft maker, nurse.  Jerbal rõt eo an iumin raan ko jilijilimjuon rej jemlok? Einwõt ri-	
kawainini ke, ri-eñod ke, filing clerk ke, ri-amimono ke, nurse ke?	
Please specify	F4. What is the date of birth of's last child born alive? Raan im iio in lôtak an ajiri eo ediktata nejin (including a child that may have
P24. What kind of business/industry did work in the past seven days?	died later. If less than 1 year old, enter code '000' for age.)  M M D D Y Y Y Y Age
E.g. Coconut farming, fishing, handicrafts manufacturing, restaurant, office. Kain business ak jikin jerbal rôt eo ear jerbal ie	Age
lumin raan ko 7 rej jemlok lok?	<u> </u>
Please specify(→GO TO P28)	F5. What is the sex of the last child born alive? Maan ke kõră diktata eo?
P25. Was available for work in the past seven days?	1. Male 2. Female
ear ke bojak ak maroñ in jerbal ilo raan ko jilijilimjuon rej jemlok 1. Yes 2. No (→GO TO P28)	F6. Is this child still alive? Ej mour wôt ke diktata eo?  1. Yes 2. No
P26. Did look for work in the past seven days?	
ear ke kapok an jerbal ilo raan ko jilijilimjuon rej jemlok lok?  1. Yes (→GO TO P28)  2. No	Are there more people living here? If yes, continue with Person 2.

## **COMMENTS AND SUGGESTIONS**

#### TO BE FILLED AFTER COMPLETING INTERVIEW

INTERVIEWER'S OBSERVATIONS:	
Comments about respondents:	
comments about specific questions:	
Any other comments:	
SUPERVISOR'S OBSERVATIONS:	
NAME OF SUPERVISOR:	DATE:
NAME OF SOFERVISOR.	DATE
EDITOR'S OBSERVATIONS:	
NAME OF EDITOR:	DATE:

### **Census questionnaire – CPH Form 3**



# Republic of the Marshall Islands 2011 CENSUS OF POPULATION & HOUSING



#### **AUTHORITY AND CONFIDENTIALITY:**

This census is being conducted by the RMI Economic Policy, Planning and Statistics Office, (EPPSO) as authorized under the Statistical Act of 1986. All information will be held strictly confidential.

Visit Number	1st Visit	2nd Visit	3rd Visit	Н.	Enumerator's Name:	A. Atoll:									
Time-Interview started				-		B. Zone/Island/Village:									
Time-interview started				l. F	despondent's Name:	C. Dwelling # (from map):									
Time-Interview ended						· · · · · · · · · · · · · · · · · · ·									
·						D. Household #									
Other Observations				J. (	Contact Details:	E. Institution Type #									
Other Observations															
CERTIFICATION: 14			-1-4 4-64-1	<u> </u>	-14										
instructions.	ereby certifi	ea tnat the (	aata set fortn	were	obtained/reviewed by me	e personally and in accordance with the									
Signature of Surveyor	Date C	ompleted	_	Sig	nature of Supervisor	Date Reviewed									
	-				ch person at his or her "usual										
Include	ır 	ie usuai reside	nce is the place	wnere	the person lives and sleeps r										
Hotels, Lodging House	o Dormitoria	o oto			Corrective and Penal Insti	•									
<ul> <li>Proprietor, manage</li> </ul>	er and emplo	oyees living in			All prisoners in national prisons and reformatories										
except those living go home to their fa			d those who us	ually		es in jails who have been continuously confined for including confinement in another jail elsewhere) as									
Permanent lodgers     stay for one year					of April 3 <sup>rd</sup> 2011, or tho	ose whose sentence is for six months or longer even									
have stayed for six	months or lo	nger as of Apı	il 3 <sup>rđ</sup> 2011. Or l	have	<ul> <li>Staff members and em</li> </ul>	ployees living in the institutions, except those living									
been away from the exclude those who	usually go ho	me at least on	ce a week.	´	therein with their own families and those who usually go home at least once a week.										
<ul> <li>Lodgers/boarders and who have been are</li> </ul>					Convents, Nunneries, Sen	ninaries and Boarding Schools									
expect to stay in Fi who have temporar	MI one year	or longer. How	ever, exclude the	hose	<ul> <li>Monks, priests, minist</li> </ul>	ters, nuns, seminarians, etc. However, priests or er than the Roman Catholic Church who live with									
they usually go ho	me. Exclude	also diplomati	c representative	es or	their own families are	to be considered as members of households and									
UN, ILO or USAID subject to reassign	ment to other	countries afte			<ul><li>are therefore excluded</li><li>Students in boarding s</li></ul>	. chools (schools where students are required to stay									
RMI and members	of their familie	es.			in the school campus).  Staff members emplo	ovees and helpers living in the premises, except									
Hospitals and Nurse's  All patients, includi		ined in mental	hoenitale and th	hosa		h their own families and those who usually go home									
in separate hospi	tal wards wh	nere patients	stay more or												
<ul> <li>permanently and re</li> <li>Patients who have</li> </ul>	been confin	ed for six moi	nths or longer a		Military Camps Stations     Officers and enlisted m	nen, drafters, except those who live in the camp with									
April 3 <sup>rd</sup> 2011 in oth confinement.	ner kinds of h	ospitals and in	wards for tempo	orary	their own families and t	those who usually sleep most nights in households.									
Nurses in nurse's h	omes who do	not usually go	home at least of	once	• • • • • • • • • • • • • • • • • • •										
<ul><li>a week.</li><li>Staff members an</li></ul>						ng in the camp, except those living therein with their who usually go home at least once a week.									
except those living usually go home at			ilies and those	who		. •									

Total PERSONS in this household		31	ļ	
Total MALES in this household		11	j i	
Total FEMALES in this household	= [	Ш	J	500W # 05
				FORM # OF

120

**CPH FORM 3** 

	g	of 11	<u>ئ</u> د																														П		П		$\neg$
	Education	What level of educational attainment has	successfully completed	ENTER CODE FROM	LIST	P14																															
		guage?	Other	WRITE THE OTHER																																	
	Literacy	In what language?	6.		2 = NO	P12																															
	Lite	write 1g a ce in				ļ																														$\vdash$	
		Can read, write with understanding a simple sentence in		CODE	IF 2 (	,																															
		If born in Other Country		WRITE NAME OF																																	
	Where Born	If born in RMI sate Atoll/Island		WRITE NAME OF	ISLAND	P10																															
S		Where was born?		CODE	2 = Other Country																																
QUESTIONS	Language	What Language doesspeak at home		ENTER CODE FROM	LIST	P9																															
		Rememberi ng or concentrati ng																																			
ENSU	ty ty	Walking, K climbing steps or use c of arms		ty at all	ficulties satall																																
POPULATION CENSUS	Disability	Hearing, even with the use of st		CODE  1 = No difficulty at all	3 = A lot of difficulties 4 = Cannot do at all	P8																															
ULAT		Seeing, even wearing glasses h																																			
POP	Citizenship	What country Seis a citizen of?		ENTER CODE FROM	LIST	P7																															
		is What's is nus citiz on?																																			
	Religion	What is's religious affiliation?		CODE	LIST	P6																															
	Marital Status			CODE		P5																															
	Age	What is "s		Z	YEARS	P4																															
	Date of Birth	What is's date of birth?		SHOW		P4	///	///	///	///	/_/			//	/ /						//	///		///	///			/_/	/_/	/_/			/ /	/ /	/ /	/ /	
	Sex	Is Male or female?		CODE	2 = Female	P3																															
	Present on April 3,	2011 Where did sleep the night of Sunday, April	3, 2011	CODE 1 – Inertitution		P2																															
	Residence Status	What is 's position or status?		CODE		P1																															
	NAME	Who are the persons residing in the institution on Sunday April 3, 2011? Won ro rej jokwe jin do Sunday April 3, 2011?		OF ALL MEMBERS OF INSTITUTIONAL	LISTED IN THE CODES FOR PI	P0																															
	L		Σq				10	02	03	04	90	90	40	80	60	10	11	12	13	14	15	16	17	18	19	20	21	22	23	24	25	56	27	28	29	27	28

#### The following is a list of the codes the Enumerator will require for the Census questions contained therein

#### Type of Institution

- Hotels, Lodging Houses, Dormitories
- Hospitals and Nurses' Home
- Correction and Penal Institution
- Convents, Nunneries, Seminaries and Boarding Schools
- Military Camps
- Other Institutions 9.

#### Residence Status (P1)

- Manager, director, in-charge
- Staff member, employee, including physician and nurse
- 03 Officer, enlisted men, trainee
- Priest, seminarian, nun
- Lodger or boarder Patient in hospital 05
- 06
- 07
- Inmate, ward Prisoner, detainee

#### Marital Status (P5)

- Never married
- Legally married Common law/live in 3
- Divorced/separated
- Widowed
- Unknown

#### Religion (P6)

- Protestant Roman Catholic 02
- Assembly of God Jehovah's Witness 03 04
- 05 Mormons
- Buddhism 06
- Muslim
- Baha'i's Faith
- None
- 10 Other (Specify)

- Citizenship (P7)
  01 Marshall Islands
  - FSM 02
  - 03 Palau
  - Kiribati
  - 05 Tuvalu
  - Other Pacific Islands China, ROC China, PRC
  - 07 08

  - 09
  - Japan Philippines 10
  - Other Asia 11
  - USA 12
  - Other (Specify)
  - Don't know

#### Language (P9)

- 01 Marshallese
- 02 English
- 03 Other (Specify)

#### Education(P14)

- 30 Never been to school
- Preschool/Nursery
- Kindergarten

- Primary School
  01 1<sup>st</sup> Grade
  02 2<sup>nd</sup> Grade

  - 02 2<sup>rtu</sup> Grade 03 3<sup>rd</sup> Grade 04 4<sup>th</sup> Grade 05 5<sup>th</sup> Grade 06 6<sup>th</sup> Grade 07 7<sup>th</sup> Grade 08 8<sup>th</sup> Grade

### Secondary School 09 9<sup>th</sup> Grade

- 10 10<sup>th</sup> Grade 11 11<sup>th</sup> Grade
- 12th Grade, HS Diploma, GED

#### Post Secondary Education

- 13 Some College
- Associate College Occupational Program
- 16
- 17
- Associate College Academic Program
  Bachelor's Degree (BA, AB, BS)
  Masters Degree (MA, MS, Med, MSW, MBA)
  Professional School Degree (MD, DDS, LLB, JD)
  Doctorate Degree (PhD, EdD) 18

### **Appendix B5**

### **Control slip**



2011 CENSUS OF POPULATION AND HOUSING



ECONOMIC POLICY, PLANNING AND STATISTICS OFFICE

Majuro, Marshall Islands

#### APPOINTMENT SLIP

CPH Form 4

TO: \_\_\_\_\_

We are currently conducting the 2011 Census of Population and Housing (CPH) to gather data on demographic and socio-economic characteristics of the households and the structures of the housing units in the Marshall Islands.

Since you were out when I dropped by today, please allow me to meet you with any responsible member of your household on:

\_\_\_\_\_, 2011

at \_\_\_\_\_ a.m./p.m.

We assure you that all data gathered from you will be held in strict confidence as provided for by Census Act 1985.



2011 CENSUS OF POPULATION AND HOUSING



ECONOMIC POLICY, PLANNING AND STATISTICS OFFICE

Majuro, Marshall Islands

### APPOINTMENT SLIP

CPH Form 4

TO: \_\_\_\_\_

We are currently conducting the 2011 Census of Population and Housing (CPH) to gather data on demographic and socio-economic characteristics of the households and the structures of the housing units in the Marshall Islands.

Since you were out when I dropped by today, please allow me to meet you with any responsible member of your household on:

, 201:

at \_\_\_\_\_ a.m./p.m.

We assure you that all data gathered from you will be held in strict confidence as provided for by Census Act 1985.

## **Transmittal and receipt form**

CPH Form 5

# Republic of the Marshall Islands 2011 CENSUS OF POPULATION AND HOUSING Economic Policy, Planning and Statistics Office

#### TRANSMITTAL/RECEIPT FORM

Atoll/Island:			Supervisor:								
Zone/Islet:			Supervisor ID:								
DESCRIPTION OF MATERIALS	Unit	Qty Sent	Qty Rec'd	Remarks							
I hereby transn Materials as in	nit the dicated above.	I hereby a of the abo	cknowledge receipt ve materials								
Transmitting C Print & Sign C	Office Over Printed Name	Receiving Print & Si	Officer gn Over Printed Name								
Designation		Designation	on .								
Date:		Date:	Deter								

## **Notice of enumeration form**



### Republic of the Marshall Islands

Economic Policy, Planning & Statistics Office



2011 Census of Population and Housing

### **Notice of Enumeration**

F	Iousehold/Institutional Serial Number (s)
	Date Enumerated:
Do i	not prevent posting nor deface this notice until
	Januarv 2012
	Jefferson Barton
	Census Commissioner
	CPH Form 6

### **Appendix C** List of persons involved in the Census operations

#### **EPPSO STAFF**

Jefferson Barton Maybelline A. Bing Netha J. Gideon Noel Tallur Hemline Ysawa John Henry Shirley Luke Carolyn Neamon Joyceline R. Mellan Joni Gideon

#### **MAPPERS**

Benson Langidrik Carolyn Neamon Diane Atten Dolores Jacklick Greg Labaun Isai Latior John Henry Johnson Louis Mackneil Abraham Rito Akilang

#### **SUPERVISORS**

#### **MAJURO**

Adelma Louis Amv Watak Angelma Timothy Areyochi deBrum Carolina Libokmeto Cassidy Lanwi Danny Johnson Derek Horiuchi Diann Atten Erlain Milne Evelyn S. Kabua Gerard Tareo Henry Otuafi Henson Kaisha Jaje Kabua, Jr. Jason Henson Jeklin H. DeBrum Joachim DeBrum Julia Reiher Leban Joash Lina Zackios

Lindsey Alee

#### Maider Kabua Mailani Lucky Marsen Kabua Maureen Milne

Mercy Ruth Matthew Mill Helkena Murphy Wase Nitha Lakabung Rogermoor Jennet Ronnie Laukon Rufina Langrine Ryan Tarkwon Sherlina Anuntak Shirley Zedkeia Tar Arelong Tolina Tomeing

#### **EBEYE**

Almina Katjang Billy James Bing Connielyn Paul Emsa Aikui Final Ninjine Gery M. Lanwi James Allenso Jessiana Phillip John Jarom Juanita Lola Lanej Lidrebwe Shamory Malolo R. Malolo Radrik Anej Sanda Korok Lanwi Scandalene Calep Shanna Bondrik Tanya Lakjohn Utaro S. Lincoln Yutaka Moses

#### **ENUMERATORS**

Aikuij Mojilong

Ajobi Clanry

#### **MAJURO:**

Alyphia Debrum Ann Chong Gum Annia Hemious Atran Samuel Attok D. Nashion **Bantol Jorlang** Betni Mewa Bitlang Karben Brandon James **Branny Katjang** Carolyn Hone Carolynn Capelle Cassidy Aneo Cathleen Riklon Christina Reiher Cynthia Bilwood Dahina Langimeo Daniel Jieta Davin Bano Davis Tabu Doby Eknilang **Edgar Morales** Emina Maddison **Emious Enoch** Eonbwij Aine Erjina Gideon Florence Jowell George Bikajle Gerhart Lejjena Helenson Motlok Helentha Labaun Heltino Lelwoj Herlyna Konou

Huston Heron Ivenlynn Samson Jenny Joel Jenny Kaisha Jiang Yong Jinnob Joseph Iita Tiem Joanna Betti Jocelyn Rang Joe Tokjen Johnson Louis Joseph Amsa Joseph Kattil Joshua Lakabung Joshua Riketa Julio Karmel Jumon Lanwe Junior Lanwi **Junior Morris** Junios Annam Juny Lenja Kalani Loeak Kalbok Jack Kathrine Muller Kenny Elcar Kroni Muller Krystal Helkena Kunar Bungitak, Jr. Kyotak Ishiguro Leit Daniel Leonard Debrum

Lina L. Reiher Linther Leon Linton Basos Loretta Bujen Lorna Matauto Lucitha Lobwij Lyle Tarkwon Maggie Timothy Mai Bungitak, Jr. Maine Balikan Maje Timothy Maloney C. Matthew Malyia Rudolph Mannie Nakamura Manuel Nashion Mark Karben Marlino Mijjena

Lepty Elio

Marvin Anni Mary Ria Menwa Atalaia Meritha Noah Mhil Chee Michael Moji Naomi Jilon Neijer Ned Neil Ceaser Nelly Torejak Percilla Gideon Peter Benjamin Peterson John Plan Batlok Racy Jerbal Randy Johnny Raynard Wase Richard Debrum Ronny Horiuchi Rosania Jacob Rose Kelen Roseann Naisher Rosten Morris Ryan Manwe Sanchie Herkinos Sandy Mottelang Tien Janer Wilber Anrak

Tien Janer Wilber Anrak Wutko Joab Ysawa Debrum Yutaka Ishoda

**EBEYE** Aaronlee Ieik Adde Nakab Agnes Albert Ailok Batlok Balrose Telion Bill Albert Carrine Julan Clarelisa Anej Crystal Nenam Dalton Langrus Derek Ishimura Friendly William Handeleo Dribo Helson Lolin Henchi Namon

Henrien Juria

Ignatius T. Mera
Jack Maudrik
Jackie Betwel
Jalmer Lautiej
Jason Lemari
Jefferson Rilometo
Jenira Jeillan
Joe Jericho

Jonita Jukial Jeadrik

Julius Dribo

Junior Junjun Rena Karen Lome Kimo Keju Kosby Alfred Loretta Dribo Ned

Lori Lari
Lynn Shem
Marcus Rowa
Marilyn Bolkeim
Markun Milne
Marlene S. Kejai
Maryann Joab
Maxzina Aronto
Mella Takilang

Modisette Moto Elbon Molynna Korok Monica Calep Neimoj Korok Paul Matthew Regina Rilometo Risey Bondrik Robin Joel Romeo Marok Ruby Jibon Samson Lang

Steve Batlok
Theresa H. Anrak
Thoma Yoneyama
Tibeo Albon Akeang
Vallyn Jorlanin
Xeno Anjolok

Stephen Jacklick

#### **CODERS/KEYERS**

Adelma Louis Amy Watak Evelyn S. Kabua Jeklin H. DeBrum John Jarom Maureen Milne Mill Helkena Murphy Wase Rufina Langrine Tolina Tomeing

#### **FIELD VERIFIERS**

Adelma Louis Angelma Timothy Annia Hemious Carolyn Neamon Emina Maddison Evelyn S. Kabua Jeklin H. Debrum Joseph Kattil Joshua Lakabung Joyceline Mellan Jr. Bungitak Jumon Lanwe Leban Joash Mai Bungitak Maine Balikan Malyia Debrum Mill Helkena Murphy Wase Nitha Lakabung Rose Kelen Rufina Langrine Ryan Tarkwon